SPECIFICATION

DEMOLITION OF DWELLINGS 78 WEBER AVENUE 81 WEBER AVENUE 64 MACARTHUR AVENUE 30 CHARLES STREET 54 CHARLES STREET 65 WILLIAMS STREET

PROJECT NO. #P1113-07

STATE OF NEW JERSEY

Honorable Chris Christie, Governor Honorable Kim Guadagno, Lieutenant Governor



DEPARTMENT OF THE TREASURY

Andrew P. Sidamon-Eristoff, State Treasurer

DIVISION OF PROPERTY MANAGEMENT AND CONSTRUCTION

Steven Sutkin, Director Richard Flodmand, Deputy Director

LAN Associates, Engineering, Planning, Architecture, Surveying, Inc. (LAN Job #2.80076.01) 445 GODWIN AVENUE - MIDLAND PARK, NJ 07432

Date: July 3, 2014

STATE OF NEW JERSEY DEPARTMENT OF TREASURY DIVISION OF PROPERTY MANAGEMENT AND CONSTRUCTION PO BOX 034, TRENTON, NJ 08625-0034

PROJECT #: P1113-07

A/E: LAN Associates

DATE: 7/16/14

BULLETIN "A"

Bidder must acknowledge receipt of this Bulletin on bid form in the space provided therefore.

This Bulletin is issued for the purpose of amending certain requirements of the original Contract Documents, as noted hereinafter, and is hereby made part of and incorporated in full force as part of the Contract Documents. Unless specifically noted or specified hereinafter, all work shall comply with the applicable provisions of the Contract Documents.

Pursuant to Executive Order No. 125, signed by Governor Christie on February 8, 2013, the Office of the State Comptroller ("OSC") is required to make all approved State contracts for the allocation and expenditure of federal reconstruction resources available to the public by posting such contracts on an appropriate State website. Such contracts are posted on the New Jersey Sandy Transparency website at:

http://nj.gov/comptroller/sandytransparency/contracts/sandy/.

The contract resulting from this RFQ/RFP is subject to the requirements of Executive Order No. 125. Accordingly, the OSC will post a copy of the contract, including the RFQ/RFP, the winning bidder's proposal and other related contract documents for the above contract on the Sandy Transparency website.

In submitting its proposal, a bidder may designate specific information as not subject to disclosure. However, such bidder must have a good faith legal and/or factual basis to assert that such designated portions of its proposal (i) are proprietary and confidential financial or commercial information or trade secrets or (ii) must not be disclosed to protect the personal privacy of an identified individual. The location in the proposal of any such designation should be clearly stated in a cover letter, and a redacted copy of the proposal should be provided.

The State reserves the right to make the determination as to what is proprietary or confidential, and will advise the winning bidder accordingly. The State will not honor any attempt by a winning bidder to designate its entire proposal as proprietary, confidential and/or to claim copyright protections for its entire proposal. In the event of any challenge to the winning bidder's assertion of confidentiality with which the State does not concur, the bidder shall be solely responsible for defending its designation.

END OF BULLETIN "A



State of New Jersey

CHRIS CHRISTIE Governor

KIM GUADAGNO Lt Governor DEPARTMENT OF TREASURY DIVISION OF PROPERTY MANAGEMENT & CONSTRUCTION P O BOX 034 TRENTON NJ 08625-0034

ANDREW P SIDAMON-ERISTOFF State Treasurer STEVEN SUTKIN Director

August 6, 2014

SUBJECT: Bulletin "B" dated August 6, 2014

RE: Project # P1113-07 Demolition of Dwellings 78, 81 Weber Ave., 64 MacArthur Ave., 30, 54 Charles St., 65 Williams St. Sayreville, Middlesex County, NJ

Gentlemen:

We are forwarding a copy of the above referenced bulletin. Please acknowledge receipt by returning this form to the address listed below. Fax copy will also be acceptable.

Division of Property Management & Construction <u>Attention:</u> Richard Ferrara Contracts & Procurement P O. Box 034 Trenton, New Jersey 08625-0034 FAX# 609-777-1970

Very truly yours

Richard Ferrara, Assistant Deputy Director Contracts & Procurement

Date Received

Firm Name

Address

Signature

Title

STATE OF NEW JERSEY DEPARTMENT OF TREASURY DIVISION OF PROPERTY MANAGEMENT AND CONSTRUCTION PO BOX 034, TRENTON, NJ 08625-0034

PROJECT #: P1113-07 78, 81 Weber Avenue; 64 MacArthur Avenue; 30, 54 Charles Street; 65 Williams Street

A/E: LAN Associates

DATE: 8/6/14

BULLETIN "B"

Bidder must acknowledge receipt of this Bulletin on bid form in the space provided therefore.

This Bulletin is issued for the purpose of amending certain requirements of the original Contract Documents, as noted hereinafter, and is hereby made part of and incorporated in full force as part of the Contract Documents. Unless specifically noted or specified hereinafter, all work shall comply with the applicable provisions of the Contract Documents.

1. Post Bid Review with Apparent Low bidder: Bidders should be prepared for a meeting with the Project Engineer and State Project Team on 8/13/14 at 11am for P1113-07. Contractor must bring estimator and ACM sub-contractor to the meeting and be prepared to discuss breakdown of demolition & ACM costs. A sample Schedule of Values is attached.

2. Asbestos Containing Material: Reference to 64 MacArthur Avenue in the Asbestos Assessment Report is hereby deleted. A supplemental Asbestos Assessment Report dated 8/6/14 is attached. Specification Section 020590 Paragraph 1.2 is hereby amended to include additional ACM.

2010-800 (Best 10)	Additional Asbestos Containing Mate	rials	
Property	Material	Estimated Quantity	Percent Asbestos
30 Charles Street	1 st floor – Kitchen sink undercoating	5 SF	10%
65 Williams Street	Exterior foundation waterproofing on cinderblock	1,000 SF	2%
64 MacArthur Avenue	Congoleum VAT – 2 nd floor attic space	3 boxes – loose tile	Assumed
78 Weber Avenue	Interior foundation waterproofing on cinderblock	1,200 SF	3%
71 Weber Avenue	Exterior foundation waterproofing	1,000 SF	2%

3. A question was raised by one of the bidders – "Is an approved RCA acceptable for backfilling the foundation voids of the properties? " Answer: RCA is not acceptable. No voids are to remain. The contract documents call for the removal of all basements, walls & slabs, and other manmade site improvements.

4. 81 Weber Avenue, the drawing is herby amended to note the existing side fences to be removed, existing back fence to remain.

Attachments:

Pre-Bid Meeting Minutes dated July 30, 2014

Supplimental ACM Report Dated 8/6/14 END OF BULLETIN "B"

LAN ASSOCIATES

Memo to File #2.80076.01 NJDEP/Sandy Blue Acres Acquisition Program July 30, 2014

From: Richard Wostbrock

Subject: Pre-Bid Meeting on Wednesday, July 30, 2014 DPMC – P1113-07

The writer attended a pre-bid meeting for the above subject project. Attached are the attendance sign in sheets. The meeting was chaired by Mr. Walter Fernandez. Mr. Fernandez introduced the other state project team members, as well as, the writer.

Copies of the agenda were provided to all present and the outline was followed for the presentation.

The following items were noted:

- 1. The contractors were reminded that bids are due on August 12, 2014, by 2 p.m. and that their asbestos removal sub-contractor must be identified in the bid submission.
- The contractor was also reminded that the post bid review had been scheduled for August 13, 2014, at 11 a.m. for this project. A schedule of values is required at that meeting. It should include at a minimum three categories for each property including the asbestos abatement costs, the structure demolition costs, and site restoration costs.
- It is anticipated that the Notice-to-Proceed shall be issued within one week of that post bid review meeting.
- 4. The contractors were informed that all sites are to be fenced in and provided with soil erosion control measures at the beginning of the project. Temporary fencing can be removed after the site is hydro-seeded. Soil Erosion Control Measures shall be removed for all properties at the end of the contract period. Not on an individual basis.
- 5. The contractors were informed that pre-construction photos are for their benefit and are not required for submission at/or with each requisition. It was recommended that time and date stamps are to be included on the photographs. Unless otherwise documented, the contractor shall be responsible to repair any damage associated with their work.
- 6. It was noted that tracking pads are shown on the plans and are required as part as the soil erosion control measures. However, the Soil Conservation District has indicated that the existing driveways can serve the purpose of the tracking pad if the vehicles tires are clean and the roads are kept free of materials throughout the working day.
- Courtesy to the neighbors was discussed. This involves not only keeping roads free for travel, cleanliness and safety. Interaction with the public should be minimal. All questions are to be directed to the Town's business administrator.
- 8. The provision of water from the municipality has been obtained through a change in the municipal ordinance. The contractors are to obtain a meter from the water and sewer department. No fee or deposit is required for this.
- 9. One contractor questioned his past experience on a Blue Acres project in which the details specification for seeding verses the method of installation being hydro-seed was in conflict. It was noted that while this is a means and methods question, establishment of lawns is ultimately the responsibility of the contractor. It was suggested that hydro-seeding be

C \Users\tydferr\AppData\Locaî\Microsoft\Windows\Temporary Internet Files\Content.Outlook\2VZYKBBQ\P1113-07 Pre Bid Meeting Minutes docx

performed. The blowing of salt hay or other materials onto neighboring properties will not be acceptable.

- The contractor was informed that a full time supervisor for this contract shall be required.
- 11. Working hours were discussed.
- 12. Pre-demolition requirements were discussed including the clearance letter from Water and Sewer Department of Sayreville, ACM letter and rodent control letters. Other prior approvals from the public utilities have previously been obtained by the design firm.
- It was noted that currently the DCA is allowing a demolition upon submission of documentation for the demolition permit. The physical permit is currently not required in hand prior to commencement of demolition.
- 14. Homes were opened for access to the contractors for review. The contractors were cautioned that some of the properties have compromised walls and flooring and should take safety precautions in their walk-through.
- 15. It was noted that the plans call for driveway aprons where present to remain.
- 16. Most houses have a basement or crawl space. Foundations and basement/crawl space walls are to be removed. The open spaces are to be backfilled slightly higher than existing grade.
- 17. It was suggested that an undisturbed space be maintained where possible around the perimeter of each lot. This may help differentiate between pre-existing and finish grades.
- 18. Contractors were reminded that the drawings are not to scale. Contractors shall be responsible for their own quantity take offs. The contact price shall be lump sum.
- 19. Gas, electric, cable and phone pre-demolition letters have been obtained from the utility authorities. It was noted that in some houses the gas meter remains and is to be disposed of by the contractor. The contractors were cautioned that although the letters have been obtained at least one live electric and one live gas service have been encountered during the demolition of prior projects. The contractor is responsible for site safety and is cautioned to this.
- 20. Contractors were informed that this contract includes an allowance for the potential presence of a septic system at 30 Charles Street. This allowance is to be part of the base bid total. Also, at the same site a domestic well may exist. If encountered, it is to be brought to the attention of the construction manager. The design firm shall be responsible to retain the services of a well driller to decommission the well after demolition is complete.
- 21. Contractors were informed that 65 Williams Street is classified by FEMA as a site of archeologic significance. The specification includes Best Management Practices required by FEMA for this type of site. The demolition is to be observed by a FEMA representative.

Retter

Richard Wostbrock

Att: Sign In Sheet

RW:kj/jVS\\njsrv08\projects\800-Survey\80000-80099\80076\80076 01\Admin\Memos\8007601MTFPreBidMtg073014 docx 8/5/2014 11 42 AM

cc: File #2.80076.01

		Fature Visions Site Plasta 1	Esposite Construction	JANNUZEI Group / NC	LAN	DPM&C	DPM&C	COMPANY NAME (PRINT)	PROJECT #: P1113-07 Demolition of : PROJECT TITLE: Various Locations of Charles/Willis Midd
Rich Hollon	Danas Kozul	Pod-Rocsenstein	Acil Hoeseher	JOHN MUCHA	Richard Wostbrock	John Forgione	Walter Fernandez	REPRESENTATIVE (PRINT)	P1113-07 Demolition of Residential Dwellings Various Locations on Weber/MacArthur Ave & Charles/Williams Street Sayreville Middlesex County
')	hun		Pil	M	Rich	P-L-L	X	SIGNATURE	DATE & TIME:
· ۲	\$32 922 929 M	(6)-407-5783	PAU - 2535 - 2535 - 254	C 0350-312-809	200 49 thh 100	609-273-6847		TELEPHONE NUMBER	Non Mindatory Pr 7/30/14 10AM
	DAMON Q Mazze Dems, com		PAULHOD Esperioun. Com	Johnne Johnne	Pullin-123. com			E-MAIL	Pre- Bid

Revised 9/99

Page of

Wild Hear? All the Managemen MANSONS LLC WWR CONTRACTING Maysout LLC Notional Demolition NJ. DRHC (DY Delopers Ficon Enterprises Anthony Vargas War Wey can & STAN YANDA Ken Pich lim Kunyon Tim JANLO KICH MARTUCCI I von to les Kor MANDATORY POST-BID MEETING SIGN-IN SHEET on Canarda 1.5 730 Mayrow 2 mg 908-874 ally Alacus Id Han 732-396-0873 909-213-1570 Kove the 856.383-9067 718-698-9577 884-86 2021 556 282 609-890-2455 732-688-2432 Mayson L. com J y 4 z WWCCBNTRACTNG All MO HAMAGE. gotr Scop.con To Fo LIMNDE DI Close RICHNO Zvonko @ MAYSON ALLSON 12-11 ŝ.

Revised 9/99

Page _____ of



State of New Jersey

CHRIS CHRISTIE Governor

18

KIM GUADAGNO Lt. Governor DEPARTMENT OF TREASURY DIVISION OF PROPERTY MANAGEMENT & CONSTRUCTION P O BOX 034 TRENTON NJ 08625-0034

ANDREW P. SIDAMON-ERISTOFF State Treasurer

STEVEN SUTKIN Director

August 11, 2014

SUBJECT: Bulletin "C" dated August 11, 2014

RE: P1113-07 Demolition of Dwellings 78, 81 Weber Ave., 64 MacArthur Ave., 30, 54 Charles St., 65 Williams St. Sayreville, Middlesex County, NJ

BID DUE DATE EXTENDED TO 2:00 pm, Thursday, August 14, 2014

Gentlemen:

We are forwarding a copy of the above referenced bulletin. Please acknowledge receipt by returning this form to the address listed below. Fax copy will also be acceptable.

Division of Property Management & Construction <u>Attention:</u> Richard Ferrara Contracts & Procurement P.O. Box 034 Trenton, New Jersey 08625-0034 FAX# 609-777-1970

Very truly yours

Richard Ferrara, Assistant Deputy Director Contracts & Procurement

Date Received

Firm Name

Address

Signature

Title

Attachment(s) ODC-513

STATE OF NEW JERSEY DEPARTMENT OF TREASURY DIVISION OF PROPERTY MANAGEMENT AND CONSTRUCTION PO BOX 034, TRENTON, NJ 08625-0034

PROJECT #: P1113-07 Bid Due Date Extended to 8/14/14, 2:00 PM. 78, 81 Weber Avenue; 64 MacArthur Avenue; 30, 54 Charles Street; 65 Williams Street

A/E: LAN Associates

DATE: 8/11/14

BULLETIN "C"

Bidder must acknowledge receipt of this Bulletin on bid form in the space provided therefore.

This Bulletin is issued for the purpose of amending certain requirements of the original Contract Documents, as noted hereinafter, and is hereby made part of and incorporated in full force as part of the Contract Documents. Unless specifically noted or specified hereinafter, all work shall comply with the applicable provisions of the Contract Documents.

1. Post Bid Review with Apparent Low bidder: Bidders should be prepared for a meeting with the Project Engineer and State Project Team on Friday, 8/15/14 at 9am for P1113-07, location to be determined.

2. Contractor needs to be aware that there is an allowance of \$5,000 for the decommissioning of a potential septic system at 30 Charles Street. The allowance is to be included in the base bid.

3. Bid due date has been extended to 8/14/14. Please use revised Proposal Form attached.

END OF BULLETIN "C"

TABLE OF CONTENTS

Section Page No. Title No. Instructions to Bidders and General Conditions **DIVISION 1 – GENERAL REQUIREMENTS** 011100 Summary......011100-1 013000 013216 Construction Sequence......013216-1 014113 Regulatory Compliance......014113-1 014523 015100 Traffic Controls......015526-1 015526 015626 016100 017800 **DIVISION 2 – SITE WORK** 020590 020700 **DIVISION 22 – MECHANICAL** 220000 **DIVISION 31 – EARTH WORK** 312300 312500 Erosion and Sedimentation Controls 312500-1 **DIVISION 32 – EXTERIOR IMPROVEMENTS** 329200 APPENDIX A ASBESTOS LABORATORY TEST RESULTS APPENDIX B FEMA - BEST PRACTICES FOR LOWER IMPACT DEBRIS REMOVAL AND DEMOLITIONS

i.

TABLE OF CONTENTS

INSTRUCTIONS TO BIDDERS

B 1 Bid Proposals	5
B 2 Bid Modification	
B 3 Consideration of Bid	7
B 4 Awards	8
B 5 Qualification of Bidders	8
B 6 Deposit and Bid Bond	9
B 7 Performance and Payment Bond1	0
B 8 Bulletins and Interpretations	1
B 9 Assignments1	1
B 10 Federal Excise Taxes and State Sales Tax1	
B 11 Restrictive Specifications1	2
B 12 Offer of Gratuities	2

GENERAL CONDITIONS

ARTICL	E 1 - GENERAL PROVISIONS	15
1.1	Definitions	16
1.2	Contract Documents to be provided by DPMC	17
1.3	Intent of the Contract	17
1.4	Workdays	19
1.5	Assignments	19
1.6	State Sales Tax	19
ARTICL	E 2 - OWNER/DPMC	20
2.1	DPMC's Representation	20
2.2	Right to Perform Work	19
2.3	Means and Methods	19
ARTICI	LE 3 - Architect/Engineer	.20
3.1	Duties and Responsibilities	21
3.2	Progress Meetings	21
3.3	Site Observations	21
3.4	Shop Drawings and Submittals and Invoices	21
3.5	Payment Approvals	
ARTICL	E 4 - THE CONTRACTOR	22
4.1	Review of the Contract Documents and Field Conditions	22
4.2	Insurance	
4.3	Permits, Laws, and Regulations	23
4.4	Responsibility for the Work	
4.5	Indemnification	
4.6	Supervision	
4.7	Shop Drawings and Other Submittals	
4.8	As-Built Drawings	
4.9	Excavations, Cutting and Patching	
4.10	Testing	

4.11	Equipment and Materials	31
4.12	Temporary Facilities	32
4.13	Storage and Site Maintenance	37
4.14	Cut-overs and interruptions	
4.15	Protection/Safety	
4.16	Uncovering and Correction of Work	
4.17	Layout and Dimensional Control	
4.18	Project Sign	
4.19	Security	
4.20	DPMC Field Office	
4.21	Photographs	
4.22	Repair of Finished Surfaces, Applied Finishes, Glass	
ARTICL	E 5 - SUBCONTRACTORS	
5.1	Subcontractors and Material Supplier Approvals	44
5.2	Contractor-Subcontractor Relationship	
ARTICL	E 6 - CONSTRUCTION PROGRESS SCHEDULE	
6.1	General	
6.2	Construction Progress Schedule (Critical Path Method CPM Consultant	
Retain	ed by the State)	46
6.3	Construction Progress Scheduling Provided by the Contractor	
ARTICL	E 7 - CONTRACT DURATION/TIME OF COMPLETION	
7.1	Contract Duration/Notice to Proceed	58
7.2	Substantial Completion	58
7.3	Final Completion	
7.4	Partial Occupancy for Use	
7.5	Delay, Disruption and Interference	
ARTICL	E 8 - CLOSE-OUT	
8.1	Close-out Procedures/Final Payment	62
8.2	Operations, Equipment and Maintenance Manuals	62
8.3	Training	
8.4	Guarantee	63
ARTICL	E 9 - PAYMENTS	64
9.1	Invoices	64
9.2	Interest	64
9.3	Schedule of Values and Final Payment	65
9.4	Certification of Payments to Subcontractor	
9.5	Stored Materials	
9.6	Allowances	67
9.7	Retainage	67
9.8	Miscellaneous 68	
ARTICL	E 10 - CHANGES IN THE WORK	70
10.1	Changes in the Work	
10.2	Acceleration	
ARTICL	E 11 - CLAIMS AND DISPUTES	73
11.1	Contractor Claims	72
11.2	Mutual Rights and Responsibilities of All Contractors and the A/E	72

ARTICL	E 12 - TERMINATION/SUSPENSION	74
12.1	Suspension of the Work / Stop Work	74
12.2	Termination for Cause	74
12.3	Owner's Right to Complete the Work	74
12.4	Termination for Convenience	75
ARTICL	E 13 - OTHER REQUIREMENTS	77
13.1	Prevailing Wage	77
	Patents	
13.3	Right to Audit	78
13.4	Insurance	
13.5	Assignment of Antitrust Claims	83
END, GENERAL CONDITIONS		

INSTRUCTIONS TO BIDDERS

IB 1 Bid Proposals

IB 1.1 Sealed proposals for the work described herein must be received and time-stamped in the Plan Room, Division of Property Management and Construction (DPMC), 9th Floor, 33 West State Street, P O Box 034, Trenton, NJ 08625-0034. The closing date and time for bids will be stated in the Advertisement for Bid. Bidders are cautioned that reliance on the US Postal Service or other mail delivery or courier service for timely delivery of proposals is at the bidders' risk. Failure by a bidder to have a sealed proposal reach DPMC by the prescribed time will result in rejection of the unopened submission.

IB 1.2 Bids may be accepted on the following branches of work, as applicable:

- a. Lump Sum All Trades
- b. General Construction
- c. Structural Steel
- d. Plumbing
- e. Heating, Ventilating and Air Conditioning
- f. Electrical
- g. Special Categories as may be required

IB 1.3 Contractors classified by DPMC may obtain contract documents at the DPMC address above, or upon written request, subject to payment of applicable fees. Each bidder is herewith put on notice that its general classification by DPMC is not the sole basis for qualification for the award of work. The Director reserves the right to deny award to any bidder that is not clearly responsible, based upon experience, past performance, financial capability or other material factors, to perform the work required herein.

IB 1.4 The schedule of non-refundable bid fees below is based upon individual trade construction cost estimates. Upon request and at no cost the DPMC will furnish a set of the contract documents for review in the offices of the division at the address noted in paragraph IB1.1 above.

DPMC BID DOCUMENTS FEE SCHEDULE (PER PACKAGE):

TRADE ESTIMATE	DOCUMENT FEE	MAILING FEE
\$100,000 or less	No charge	\$25.00
Greater than \$100,000	\$ 65.00	\$25.00

IB 1.5 Bid proposals based upon the plans, specifications, general, special and supplementary conditions and bulletins shall be deemed as having been made by the contractor with full knowledge of the conditions therein. Bidders are required to visit the site prior to submitting proposals for the work herein described, and to have thoroughly examined the conditions under which the contract is to be executed, including those reasonably observable conditions of the premises which would hinder, delay, or otherwise affect the performance of the contractor required under the terms of the contract. The State will not allow claims for additional costs as a result of the contractor's failure to become aware of the reasonably observable conditions affecting its required performance. The bidder is required to make appropriate allowances in the preparation of the bid for the

accommodation of such conditions. Bidders must warrant in the bid documents that the bidder is familiar with conditions existing at the site at the time the bid is submitted.

IB 1.6 Bid proposals shall be submitted on the standard form provided by DPMC, enclosed in a sealed envelope issued by DPMC. The name and address of the bidder must be indicated on the envelope, as well as indication of the DPMC project number, project location and other appropriate identification.

IB 1.7 All amounts in the bid documents shall be stated in numerical figures only.

IB 1.8 The bidder must include in the bid envelope: (1) the proposal signed by the bidder, (2) the executed affidavit of non-collusion, (3) the executed Source Disclosure Certification Form as further described in section IB1.11, (4) the executed Disclosure of Investment Activities in Iran Form and (5) bid security as further described in Section IB6.

IB 1.9 Proposals shall remain open for acceptance and may not be withdrawn for a period of 60 calendar days after the bid opening date.

IB 1.10 Proposals not submitted and filed in accordance with instructions contained herein and in the Advertisement for Bids may be rejected as non-responsive.

IB 1.11 Procurement Reform

a. RESTRICTIONS ON POLITICAL CONTRIBUTIONS – In accordance with N.J.S.A. 19:44A-20.13, *et seq.*, bidders submitting a bid on or after October 15, 2004, shall be required to submit a Certification and Disclosure Form and Ownership Disclosure Form for all Business Entities. These forms must be submitted by the bidder and approved prior to contract award.

N.J.S.A. 19:44A-20.13, *et seq*, prohibits State departments, agencies and authorities from entering into a contract that exceeds \$17,500 with an individual or entity that has made a contribution to that political party committee. N.J.S.A. 19:44A-20.13, *et seq*, further requires the disclosure of all contribution to any political organization organized under section 527 of the Internal Revenue Code that also meets the definition of "continuing political committee" within the meaning of N.J.S.A. 19:44A-3(n) and N.J.A.C. 19:25-1.7. The successful bidder shall also be required to adhere to all continuing obligations contained in N.J.S.A. 19:44A-20.13, *et seq*, regarding contributions and disclosures as required in N.J.S.A. 19:44A-20.13, *et seq*.

- b. Source Disclosure Certification Pursuant to N.J.S.A. 52:34-13.2, *et seq.*, all bidders submitting a proposal shall be required to complete a Source Disclosure Certification that all services will be performed in the United States. The bidder shall disclose the location by country where services under the contract will be performed and any subcontracted services will be performed. The Source Disclosure Certification will be attached to the bid proposal.
- c. MacBride Principles Pursuant to N.J.S.A. 52:34-12.2, a bidder must complete a certification on the DPMC form provided prior to contract award to attest, under penalty of perjury, that neither the person or entity, nor any of its parents, subsidiaries, or affiliates pursuant to N.J.S.A. 52:34-12.2, that the bidder has no ongoing business activities in Northern Ireland and does not maintain a physical

presence therein through the operation of offices, plants, factories, or similar facilities, either directly or indirectly, through intermediaries, subsidiaries or affiliated companies over which it maintains effective control; or will take lawful steps in good faith to conduct any business operations it has in Northern Ireland in accordance with the MacBride principles of nondiscrimination in employment as set forth in N.J.S.A. 52:18A-89.8 and in conformance with the United Kingdom's Fair Employment (Northern Ireland) Act of 1989, and permit independent monitoring of their compliance with those principles. If a contractor who would otherwise be awarded a contract or agreement does not complete the certification, then the Director may determine, in accordance with applicable law and rules, it is in the best interest of the State to award the contract or agreement to the next responsible bidder who has completed the certification. If the Director finds the contractor to be in violation of the principles which are the subject of this law, s/he shall take such action as may be appropriate and provided for by law, rule or contract, including, but not limited to, imposing sanctions, seeking compliance, recovering damages, declaring the contractor in default and seeking debarment or suspension of the contractor.

d. Investment Activities in Iran - Pursuant to N.J.S.A. 52, 32-55, *et seq.*, any person or entity that submits a bid or proposal or otherwise proposes to enter into or renew a contract must complete a certification with their bid on the DPMC form provided to attest, under penalty of perjury, that neither the person or entity, nor any of its parents, subsidiaries, or affiliates, is identified on the Department of Treasury's Chapter 25 list as a person or entity engaging in investment activities in Iran. The Chapter 25 list is found on the Division of Purchase and Property's website at www.state.nj.us/treasury/purchase/pdf/Chapter25List.pdf. Bidders must review this list prior to completing the certification. Failure to complete the certification may render a bidder's proposal non-responsive. If the Director finds a person or entity to be in violation of law, s/he shall take action as may be appropriate and provided by law, rule or contract, including but not limited to, imposing sanctions, seeking compliance, recovering damages, declaring the party in default and seeking debarment or suspension of the party.

IB 2 Bid Modification

IB 2.1 A bidder may modify its bid proposal by electronic mail or letter at any time prior to the scheduled closing time for receipt of bids, provided such communication is received by the DPMC prior to such closing time. A mailed confirmation of any modification signed by the bidder must have been mailed and time-stamped by the US Postal Service prior to the specified closing time. Such confirmation, whether transmitted electronically or by mail, shall be accompanied by a newly executed affidavit of non-collusion.

IB 2.2 Communications shall not reveal the basic bid price but shall only provide the amount to be added, subtracted or modified so that the final prices or terms will not be revealed until the sealed proposal is opened. If written confirmation of the telegraphic modification is not received within two working days after the scheduled closing time, no consideration will be given to the telegraphic modification.

IB 2.3 Bids may be withdrawn upon receipt of a bidder's written request prior to the time fixed for the bid opening. A bidder's right to withdraw a bid is lost after a bid has been opened. If an error has been made in the bid amount, request for relief from the bid may be made in writing to the Director. The written request shall be signed by an authorized corporate officer. A determination of whether the bidder will be released shall be at the sole discretion of the Director, who shall issue a finding within five working days of receipt of all pertinent information relating to such request for relief.

IB 3 Consideration of Bids

IB 3.1 Award of Contracts or Rejection of Bids:

- a. Contracts will be awarded to the lowest responsible bidder. The awards will be made, or the bids rejected, within 60 calendar days from the date of the opening of bids. At the discretion of the Director, a bid extension may be requested from the bidders if circumstances warrant an extension.
- b. The Director reserves the right to award the contract on the basis of the single bid for the entire work, or on the basis of a separate bid and alternate, or any combination of separate bids and alternates, which the Director deems best serves the interest of the State.
- c. The Director reserves the right to waive any bid requirements when such waiver is in the best interests of the State, and where such waiver is permitted by law. Such waiver shall be at the sole discretion of the Director.
- d. The Director reserves the right to reject any and all bids when such rejection is in the best interests of the State. The Director also may reject the bid of any bidder which, in the Director's judgment, is not responsible or capable of performing the contract obligations based on financial capability, past performance, or experience. A bidder whose bid is so rejected may request a hearing before the Director by filing a written notice.

IB 3.2 The bidder to be awarded the contract shall execute and deliver the requisite contract documents, including payment and performance bonds, within the time specified. Upon the bidder's failure or refusal to comply in the manner and within the time specified, the Director may either award the contract to the next low responsible bidder or re-advertise for new proposals. In either case, the Director may hold the defaulting bidder and its surety liable for the difference between the applicable sums quoted by the defaulting bidder and the sum which the State may be obligated to pay to the contractor which is contracted to perform and complete the work of the defaulting bidder.

IB 4 Awards

IB 4.1 In executing a contract, the successful bidder agrees to perform the required work in a good and workmanlike manner to the reasonable satisfaction of the Director, and to complete all work within the number of calendar days specified in its contract.

IB 4.2 Successful bidders will be notified of the time and place for the signing of contracts. Key requirements in the contract, including, but not limited to, the number of days of performance of the contract, manner and schedule of payments, and other administrative details will be reviewed at the award meeting. The time and place of the first job meeting will be announced at the award meeting.

IB 4.3 The State reserves the right to award the contract upon the basis of a single bid for the entire work, or on the basis of separate bids for each prime trade when the total of the separate bids is less than the single bid. Alternates will be accepted or rejected in numerical sequence as cited in the bid documents and shall not be selected at random except as provided herein. Add alternates and deduct alternates will be specified separately. The State may choose from the add and deduct alternates without priority between the two groups so long as selection within each group is in numerical sequence from the first to the last. This limitation shall not apply, however, to any alternates concerning proprietary items. The Director, with the approval of the Using Agency, may accept alternates out of sequence, provided the Director states the reasons for so doing, in writing, within five working days following the opening of bids.

IB 4.4 Should submission of unit prices be required for specified items of work in bid proposals, they will be considered in the evaluation of bids as set forth in the bid proposal form.

IB 4.5 The successful bidder and all of its subcontractors are required to comply with the requirements of N.J.S.A. 10:5-31 et seq., regarding Equal Employment Opportunity in Public Works Contracts.

IB 5 Qualification of Bidders

IB 5.1 If the successful bidder is a corporation not organized under the laws of the State of New Jersey or is not authorized to do business in this State (foreign corporation), the award of the contract shall be conditioned upon the prompt filing by the said corporation of a certificate to do business in this State and complying with the laws of this State in that regard. This filing must be made with the Division of Revenue. No award of contract will be made until the Division of Revenue confirms this authorization.

IB 5.2 The State requires that each contractor, except in the case of a single contractor, shall perform a minimum of 35 percent of the contract work by the contractor's own forces. However, the Director has the sole discretion to reduce this percentage depending upon the nature and circumstances in any particular case, if the Director determines that to do so would be in the best interests of the State, and provided that the bidder submits a written request with the original bid proposal.

IB 5.3 The State reserves the right to reject a bidder at any time prior to the signing of a contract if information or data is obtained which, in the opinion of the Director, adversely affects the responsibility and/or the capability of the bidder to undertake and to complete the work, regardless of the bidder's previous qualification or classification. The State may

conduct any investigation as it deems necessary to determine the bidder's responsibility and capacity, and the bidder shall furnish all information and data for this purpose as requested by the State.

IB 5.4 Each bidder must be classified by DPMC in accordance with the provisions of the classification statute, NJSA 52:35-1, *et seq.*,. In the case of a single bid for all of the work, the bidder shall include in the bid the names of its principal subcontractors (in categories as listed in IB1.2 above), which must also be classified in accordance with the said statute.

IB 5.5 At the time of the bid due date, the bidder and the subcontractors must be registered in accordance with "The Public Works Contractor Registration Act", N.J.S.A. 34:11-56.48, *et seq.* All questions regarding registration shall be addressed to:

Contractor Registration Unit New Jersey Department of Labor Division of Wage & Hour Compliance P O Box 389 Trenton NJ 08625-0389 Telephone: 609-292-9464 FAX: 609-633-8591

IB 5.6 In accordance with N.J.S.A. 52:32-44, *et seq*.Public Law 2001, Chapter 134, all contractors and subcontractors providing goods/services to State agencies and authorities are required to provide the contracting agency or authority with proof of registration with the Department of Treasury, Division of Revenue. The basic registration process involves the filing of Form NJ-Reg., which can be filed online at <u>www.state.nj.us/njbgs/services.html</u> or by calling (609) 292-7077 or (609) 292-1730.

IB 6 Deposit and Bid Bond

IB 6.1 The Proposal, when submitted, shall be accompanied by a Bid Bond satisfactory to the Director, for the sum of not less than fifty percent (50%) of the Total Bid including alternates, if applicable.

IB 6.2 The Bid Bond shall be properly filled out, signed, and witnessed.

IB 6.3 The Bid Bond shall be accompanied by a copy of the power of attorney executed by the surety company or companies. The power of attorney shall set forth the authority of the attorney-in-fact who has signed the bond on behalf of the surety company to bind the company and shall further certify that such power is in full force and effect as of the date of the bond.

IB 6.4 If the bidder whose proposal is accepted is unable to provide the performance and payment bonds or fails to execute a contract, then such bidder and the bid bond surety, where applicable, shall be obligated to pay to the State the difference between the amount of the bid and the amount which the State contracts to pay another party to perform the work. The bidder and the surety shall pay, upon demand, the entire amount of the State's difference in cost. Should there be a deficiency in excess of the bid deposit, the bidder shall make immediate payment to the State for any such deficiency. Nothing contained herein shall be construed as a waiver of any other legal remedies that the State may have against the contractor.

IB 6.5 Attorneys-in-fact who sign bid bonds or contract bonds must file a certified powerof-attorney with the State indicating the effective date of that power.

IB 7 Performance and Payment Bond

IB 7.1 The successful bidder shall furnish within ten (10) calendar days after notice of award both a performance bond in statutory form in an amount equal to one hundred percent (100%) of the total contract price as security for the faithful performance of this contract and a payment bond in statutory form in amount equal to one hundred percent (100%) of the contract price as security for the payment of all persons and firms performing labor and furnishing materials in connection with this contract. The performance bond and the payment bond may be combined or in separate instruments in accordance with law. If combined, they must be for 200% of the award amount. No contract shall be executed unless and until each bond is submitted to and approved by the State. The surety must be presently authorized to do business in the State of New Jersey. In addition to the other coverage provided, the Bond shall cover all Contract guarantees and any other guarantees/warranties issued by the Contractor.

IB 7.2 The cost of all performance and payment bonds shall be paid for by the successful bidder.

IB 7.3 If at any time the State, for justifiable cause, is dissatisfied with any surety which has issued or proposes to issue a performance or payment bond, the contractor shall, within ten calendar days after notice from the State to do so, substitute an acceptance bond (or bonds). The substituted bond(s) shall be in such form and sum and executed by such other surety or sureties as may be satisfactory to the State. The premiums on such bond(s) shall be paid by the contractor. No contract shall be executed and/or no payment made under a contract until the new surety or sureties shall have furnished such an acceptable bond to the State.

IB 7.4 Bonds must be legally effective as of the date the contract is signed. Each must indicate the contractor's name exactly as it appears on the contract. Current attorney-in-fact instruments and financial statement of the surety must be included with the bonds. Bonds must be executed by an authorized officer of the surety. Bonds furnished under this section shall conform in all respects to the requirement and language of NJSA 2A:44-143 to 147.

IB 8 Bulletins and Interpretations

IB 8.1 No interpretation of the meaning of the plans, specifications or other pre-bid documents will be provided to any bidder unless such interpretation is made in writing to all prospective bidders prior to the opening of bids. Any such interpretations must be identified in bid proposals submitted. Any interpretations which are not entered in accordance with this provision shall be unauthorized and not binding upon the State.

IB 8.2 Every request for an interpretation relating to clarification or correction of the plans, specifications, or other bid documents must be made in writing, addressed to the architect/engineer and the DPMC Director, and must be received at least five (5) working days prior to the date fixed for the opening of the bids. Any and all interpretations, clarifications or corrections and any supplemental instructions must be issued by the Director in the form of written bulletins and mailed by certified mail, return receipt requested, or by electronic notice to all prospective bidders not later than three (3) working days prior to the date of the opening of bids. All bulletins issued shall become part of the

contract documents and shall be acknowledged in all bid proposals. Failure of a bidder to acknowledge receipt of all such bulletins and interpretations by the time of bid opening shall result in its proposal being considered non-responsive, at the option of the Director.

IB 8.3 Each bidder shall be responsible for thoroughly reviewing the contract documents prior to the submission of bids. Bidders are advised that no claim for expenses incurred or damages sustained as a result of any error, discrepancy, omission, or conflict in the contract documents shall be recognized by the State unless, and only to the extent that, a written request for interpretation, clarification or correction has been submitted in compliance with Section IB8.2 and provided the matter has not been addressed by the State through the issuance of a bulletin interpreting, clarifying or correcting such error, discrepancy, omission or conflict.

IB 9 Assignments

IB 9.1 The contractor shall not assign all or any part of this contract without written consent of the State. Money due (or to become due) the contractor hereunder shall not be assigned for any purposes whatsoever.

IB 10 Federal Excise Taxes and State Sales Tax

IB 10.1 In general, bidders, in preparing bids, must take into consideration applicable Federal and State tax laws.

IB 10.2 Materials, supplies or services for exclusive use in erecting structures or buildings or otherwise improving, altering or repairing all State-owned property are exempt from the State sales tax. The successful bidder must submit Division of Taxation form ST13, Exempt Use Certificate, to the seller of all materials, supplies or services that will be incorporated into the Work.

IB 10.3 Bidders must determine the current status and applicability of any tax laws, and the contractor may make no claim based upon any error or misunderstanding as to the applicability of any tax laws.

IB 10.4 Purchases or rentals of equipment are not exempt from any tax under the State Sales Tax Act.

IB 11 Restrictive Specifications

IB 11.1 Should any bidder determine before the bid due date that any portion of the specifications or drawings specify a particular product which can be provided by only one supplier or manufacturer, with the result that competitive prices are not available, the bidder shall immediately notify the Director in writing of such fact.

IB 11.2 If such notice is not given in a timely manner, it shall be assumed that the bidder has included the estimate of such sole source in the bid. However, if the Director is notified in a timely manner of the sole source of supply or manufacture, the Director may order the product re-bid or take other lawful action. Such action shall be at the Director's sole discretion.

IB 12 **Offer of Gratuities**

IB 12.1 Bidders are advised that the laws of New Jersey (NJSA 52:34-19) make it a misdemeanor to offer, pay or give any fee, commission, compensation, gift or gratuity to any person employed by the State. Also, Executive Order #189 (1988) requires that all requests for proposals and contracts issued by the State specify prohibitions on vendor (contractor) activities, the violation of which shall render the vendor liable to ineligibility for State contracts, pursuant to the debarment procedures set forth in N.J.A.C. 17:19-4.1., *et seq.* These prohibited activities include the following:

- a. No vendor shall pay, offer to pay, or agree to pay, either directly or indirectly, any fee, commission, compensation, gift, gratuity, or other thing of value of any kind to any State officer or employee or special State officer or employee, as defined by NJSA 52:34D-13b. and e., in the Department of Treasury or any other agency with which such vendor transacts or offers or proposes to transact business, or to any member of the immediate family, as defined by NJSA 52:13D-13i., of any such officer or employee, or any partnership, firm, or corporation with which they are employed or associated, or in which such officer or employee has an interest within the meaning of NJSA 52:13D-13g.
- b. The solicitation of any fee, commission, compensation, gift, gratuity or other thing of value by any State officer or employee or special State officer or employee from any State vendor shall be reported in writing forthwith by the vendor to the Attorney General and the Executive Commission on Ethical Standards.
- c. No vendor may, directly or indirectly, undertake any private business, commercial or entrepreneurial relationship with, whether or not pursuant to employment, contract or other agreement, express or implied, or sell any interest in such vendor to, any State officer or employee or special State officer or employee having any duties or responsibilities in connection with the purchase, acquisition or sale of any property or services by or to any State agency or any instrumentality thereof, or with any person, firm or entity with which he is employed or associated or in which he has an interest within the meaning of NJSA 52:13D-13g. Any relationships subject to this provision shall be reported in writing forthwith to the Executive Commission on Ethical Standards, which may grant a waiver of this restriction upon application of the State offer or employee or special State officer or employee upon a finding that the present or proposed relationship does not present the potential, actuality or appearance of a conflict of interest.
- d. No vendor shall influence, or attempt to influence or cause to be influenced, any State officer or employee or special State officer or employee in his official capacity in any manner which might tend to impair the objectivity or independence of judgment of said officer or employee.
- e. No vendor shall cause or influence, or attempt to cause or influence, any State officer or employee or special State officer or employee to use, or attempt to use, his official position to secure unwarranted privileges or advantages for the vendor or any other person.

f. The provisions cited above in paragraphs IB12.1.a. through e. shall not be construed to prohibit a State officer or employee or special State officer or employee from receiving gifts from or contracting with vendors under the same terms and conditions as are offered or made available to members of the general public subject to any guidelines the State Ethics Commission on Ethical Standards may promulgate under paragraph IB12.1.c. above.

END OF INSTRUCTIONS TO BIDDERS

GENERAL CONDITIONS

ARTICLE 1 - GENERAL PROVISIONS

1.1 **DEFINITIONS**:

1.1.1 <u>Architect/Engineer</u>: The Architect/Engineer ("A/E") is the consultant engaged by the DPMC to prepare the design and perform certain contract administration functions in accordance with the provisions of its contract with the DPMC.

1.1.2 <u>Bulletin</u>: A document, issued by DPMC prior to the opening of bids, which supplements, revises or modifies the bid document(s).

1.1.3 <u>Change in the Work</u>: A change in the Project and the Contract Documents, including, but not limited to, an increase or decrease in the Work, an acceleration or extension of time for the performance of the Work.

1.1.4 <u>Change Order</u>: A written order, directing or authorizing a Change in the Work executed by the DPMC and agreed to by the Contractor (except in the case of unilateral change orders executed by DPMC) that includes all adjustments to work, compensation and/or time warranted by the Change in the Work.

1.1.5 <u>Code Official</u>: the individual licensed by the NJ Department of Community Affairs authorized to enforce the NJ Uniform Construction Code (UCC) and approve or reject the Work for NJ UCC compliance.

1.1.6 <u>Construction Management Firm or "CMF"</u>: A person or firm that may be engaged by the DPMC to assist DPMC in the administration of its contracts.

1.1.7 <u>Contract</u>: The entire and integrated agreement between the Contractor and the DPMC encompassing all of the Contract Documents.

1.1.8 <u>Contract Documents</u>: The executed form of Contract, General Conditions, Supplementary Conditions, Supplementary Instructions, Bulletins, plans, specifications, instructions to bidders, addenda, responses to requests for information, Price Proposal, Change Orders, other amendments, including construction change directives, and all exhibits, appendices and documents attached to or referenced in any of the foregoing materials.

1.1.9 <u>Contract Limit Lines</u> The lines shown on the Contract Drawings that define the boundaries of the Project, and beyond which no construction work or activities may be performed by the Contractor unless otherwise noted on the drawings or specifications.

1.1.10 <u>Contractor</u>: The business entity with whom the DPMC enters a contract for the performance of the construction of a construction Project by the terms set forth in the Contract Documents.

1.1.11 <u>Contract Price</u>: The sum stated in the Contract, as it may be adjusted in accordance with the Contract Documents, that represents the total amount payable by the DPMC to the Contractor for performance of the Work.

1.1.12 Day: A calendar day, unless otherwise designated.

1.1.13 <u>Director</u>: The person authorized by statute to administer the design, engineering and construction of all State buildings and facilities. The Director is the contracting officer representing the State personally or through authorized representatives in all relationships with Contractors, consultants and Architects/Engineers. This includes designees or an authorized administrative contracting officer acting within the limits of his or her authority. The Director or his or her duly authorized representative is the interpreter of the conditions of this contract and the judge of its performance.

1.1.14 <u>Division of Property Management and Construction (DPMC)</u>: The State of New Jersey's contracting agency for the design and construction of State facilities.

1.1.15 <u>Final Acceptance and Completion</u>: The date following receipt and acceptance by DPMC of all administrative and close-out documents. Following acceptance, the DPMC will issue a Certificate of Final Acceptance and Completion for the Project.

1.1.16 <u>Generally Accepted Accounting Principles</u>: The common set of accounting principles, standards and procedures that companies use to compile their financial statements. Accounting records must identify all labor and material costs and expenses, whether they are direct or indirect. The identity must include at least the Project number for direct expenses and/or account number for indirect expenses.

1.1.17 <u>NJUCC or Code</u>: The New Jersey Uniform Construction Code which governs the permit and approval process for construction projects.

1.1.18 <u>Notice</u>: A written directive or communication given by DPMC to the Contractor to act or perform work or carry out some other contractual obligation, or a written communication to be served by the Contractor upon the State. A notice served on the Contractor will be deemed to have been duly served if delivered to an individual or member of the firm or entity or to an officer of the corporation for whom it was intended. This includes regular mail, e-mail, delivery by courier, or registered or certified mail, or facsimile to the Contractor's business address cited in the Contract documents. A notice from the Contractor to the State shall be deemed to have been duly served only if delivered to the Director or the Director's duly authorized representative.

1.1.19 <u>Notice to Proceed</u>: The written communication issued by the DPMC to the Contractor directing the Contractor to begin the Work. The contract calendar day duration period will commence on the effective date noted.

1.1.20 <u>Project</u>: The term for the entire public works engagement. It includes the design, construction work and all administrative aspects required to fully complete the engagement.

1.1.21 <u>Punch List</u>: The list of incomplete or defective Work, compiled by DPMC and/or its authorized representative, which remains to be completed after achievement of Substantial Completion.

1.1.22 <u>Schedule</u>: The time tracking mechanism that establishes the Project's allotted time requirements for completion as more specifically described in Article 6 of these General Conditions. When the construction activity items of the schedule have a monetary value associated with them, the schedule is referred to as a "costed" or "cost-loaded" schedule.

1.1.23 <u>Site</u>: The geographical location of the facility or property at which the Work under the Contract is to be performed.

1.1.24 <u>State or Owner</u>: The State of New Jersey, acting through DPMC.

1.1.25 <u>Subcontractor</u>: The business entity that enters into an agreement with the Contractor for the performance of work or materials under this Contract. Also refers to any agreement between a Subcontractor and any of lower tier Subcontractors. Such an agreement creates no relationship, legal or otherwise, between the DPMC and the Subcontractor(s) and/or lower tier Subcontractor(s).

1.1.26 <u>Substantial Completion</u>: The date when all essential requirements of the Contract Documents have been satisfied so that the purpose of the Contract Documents is accomplished, as determined by the DPMC including training of staff by the Contractor on all equipment, and resulting in the issuance of a temporary Certificate of Occupancy, a permanent Certificate of Occupancy or a permanent Certificate of Acceptance and when the Work and the facility can be safely occupied and used in accordance with its intended purpose. DPMC may condition issuance of a Certificate of Substantial Completion upon satisfactory receipt of critical documents.

1.1.27 <u>Unit Schedule Breakdown</u>: A detailed list of the Work activities required for Project construction, other elements associated with fulfilling the requirements of the Contract (bonds, insurance, etc.), major items of material, labor or equipment, and the prices associated with each of them.

1.2.28 <u>Using Agency:</u> The State department or agency for whom the construction project is being completed.

1.1.29 <u>Work</u>: All construction, supervision, labor, material and equipment necessary to complete the obligations under the Contract including Operation and Maintenance Manuals, Punch List completion, and As-Built Documents.

1.2 CONTRACT DOCUMENTS TO BE PROVIDED BY DPMC

Upon Contract award, the DPMC will furnish to the Contractor, free of charge, three copies of the drawings and specifications, and any additional instructions by means of supplemental contract documents as otherwise necessary for the proper execution of the Work, unless otherwise provided in the Contract Documents. Upon request, additional copies of the contract documents will be furnished at the Contractor's expense.

1.3 INTENT OF THE CONTRACT

1.3.1 The drawings, specifications and all of the Contract Documents are intended to require the Contractor to provide for everything necessary to accomplish the proper and complete finishing of all work. For the Project, the Contractor shall perform all of the obligations and work identified in the Contract Documents, regardless of the manner in which it is divided among the trades or the order in which it appears in the Contract Documents. All work and materials included in the specifications and not shown on the drawings, or shown on the drawings and not in the specifications shall be performed and/or furnished by the Contractor. The Contractor shall include any incidental materials

and/or Work not indicated in the drawings and/or the specifications which are nevertheless necessary for the development of the Project and are reasonably inferable from the contract documents and industry practice. The Contractor shall perform all such work and furnish all such materials as if particularly delineated or described in the contract documents as part of the bid proposal.

1.3.2 The Contractor acknowledges that in preparing its bid, the Contractor had the obligation to raise any reasonably observable errors, omissions, ambiguities or discrepancies and request an interpretation of the alleged errors, omissions, ambiguities or discrepancies. If the Contractor failed to do so, it will have waived all rights to a Change Order or claim and the Contractor will be responsible to complete the Work as required, consistent with the intent of the Contract Documents as interpreted by the DPMC, without additional compensation.

1.3.3 No interpretation of the meaning of the plans, specifications or other Contract Documents provided prior to bid submission shall be binding upon the State for any purpose unless issued in a Bulletin.

1.3.4 The Contractor shall abide by and comply with the intent and meaning of the Contract Documents taken as a whole, and shall not take advantage of any error or omission, should any exist. Should the Contractor become aware of the existence of any error, omission or discrepancy, the Contractor shall immediately notify the DPMC and the Architect/Engineer of any such errors, omissions, ambiguities or discrepancies and seek correction or interpretation thereof prior to commencement of the Work at issue. The Architect/Engineer shall issue a written interpretation. The Contractor shall do no work outside of the Contract Documents, unless written authorization to proceed from the DPMC is received by the Contractor.

1.3.5 Each and every provision required by law to be inserted in the Contract Documents is deemed to have been inserted therein. If any such provision has been omitted or has not been correctly inserted, then upon application of either party, the Contract may be modified to provide for such insertion or correction.

1.3.6 The order of precedence pertaining to interpretation of Contract Documents is as follows:

- a. Executed Contract
- b. Bulletins and Instructions
- c. Supplemental General Conditions
- d. Specifications and General Conditions
- e. Drawings, in the following order of precedence:
 - (1) Notes on drawings
 - (2) Large scale details
 - (3) Figured dimensions
 - (4) Scaled dimensions

1.3.7 Where there may be a conflict in the Contract Documents not resolvable by application of the provisions of this Article, then the more expensive labor, materials, or equipment shall be assumed to be required and shall be provided by the Contractor.

1.3.8 On all work, it shall be the responsibility of the Contractor, by personal inspection of the existing building, facility, plant or utility systems, to ascertain the accuracy of any information given. This shall be the case, whether or not such information is indicated on the drawings, included in the specifications, or shown in any other documentation that is available. The Contractor shall have an affirmative duty to make reasonable inquiry for all available information. The Contractor shall include the costs of all material and labor required to complete the Work based on inspection and reasonably observable conditions.

1.4 WORKDAYS

Regular working hours will be defined in the Contract Documents. Changes thereto may be granted with written approval of the DPMC representative. Any work required to be performed after regular working hours or on Saturdays, Sundays, or legal holidays as specially set forth in the Contract documents, as may be reasonably required and consistent with contractual obligations, shall be performed at the amount set forth in the Contractor's bid without additional expense to the State. The Contractor shall obtain written approval of the DPMC representative for performance of work after regular working hours or on non-regular workdays at least forty-eight (48) hours prior to the commencement of overtime, unless such overtime work is caused by an emergency. If the Contractor seeks such approval for the overtime work, same shall be performed at no additional cost to the DPMC except in the event of an emergency, at which time, the DPMC, in its sole discretion, shall determine if the submitted overtime is compensable.

1.5 ASSIGNMENTS

The Contractor shall not assign all or any part of this Contract without the written consent of the Director. Money due (or to become due) the Contractor hereunder shall not be assigned for any purpose whatsoever without the written consent of the Director.

1.6 STATE SALES TAX

1.6.1 Materials, supplies or services for exclusive use in the construction of structures or buildings or otherwise improving, altering or repairing all State-owned property are exempt from the State sales tax.

1.6.2 Purchases or rentals of equipment are not exempt from any tax under the State Sales Tax Act.

ARTICLE 2 - OWNER/DPMC

2.1 DPMC'S REPRESENTATION

The DPMC will be represented on the Project by DPMC's designated representative(s). DPMC's designated representative(s) have only those duties that are required of the Owner under this Contract.

2.2 RIGHT TO PERFORM WORK

The DPMC may, and reserves the right to, enter upon the premises at any and all times during the progress of the Work, or cause others to do so, for the purpose of performing any work or installing any apparatus or carrying on any construction not included in the Contract Documents, or for any other reasonable purpose.

The DPMC shall have the right to defer the beginning of Work or to suspend the whole or any part of the Work whenever, in the sole discretion of the DPMC, it may be necessary or expedient for the State to do so.

2.3 MEANS AND METHODS

The State will not be responsible for, nor have control or charge of construction means, methods, techniques, sequences of procedures, or safety precautions and programs in connection with the Work. The State will not be responsible for, nor have control or charge of, the acts or omissions of the Contractor, Subcontractors, or any of their agents or employees, or any other person performing any of the Work.

ARTICLE 3 - ARCHITECT/ENGINEER

3.1 DUTIES AND RESPONSIBILITIES

3.1.1 The Architect/Engineer ("A/E") is the consultant engaged by the DPMC to prepare the design and perform certain contract administration functions in accordance with the provisions of its contract with the DPMC.

3.2 PROGRESS MEETINGS

The Architect/Engineer will attend, chair and issue record minutes of bi-weekly job progress meetings.

3.3 SITE OBSERVATIONS

3.3.1 The Architect/Engineer will monitor the execution and progress of the Work. The Architect/Engineer will at all times be provided access to the Work. The Contractor shall provide facilities for such access so as to enable the Architect/Engineer to perform its functions.

3.3.2 The Architect/Engineer will not be responsible for, nor have control or charge of construction means, methods, techniques, sequences of procedures, or safety precautions and programs in connection with the Work. The Architect/Engineer will not be responsible for, nor have control or charge of, the acts or omissions of the Contractor, Subcontractors, or any of their agents or employees, or any other person performing any of the Work.

3.4 SHOP DRAWINGS AND SUBMITTALS AND INVOICES

As more specifically described in Article 4, the Architect/Engineer will review, approve or take other appropriate action relating to Contractor's submittals, including shop drawings, product data and samples, and as – built drawings, to assure conformance with the requirements of the Contract. Such actions shall be taken with reasonable promptness. Approval of a specific item shall not indicate approval of an assembly of which the item is a component.

3.5 PAYMENT APPROVALS

3.5.1 The Architect/Engineer is responsible for the timely review of all invoices submitted by the Contractor. The Architect/Engineer shall inform the Contractor of any deficiencies therein. When the payment voucher is deemed accurate, the Architect/Engineer shall recommend approval of Contractor invoices.

3.5.2 The Architect/Engineer will review and recommend approval of Contractor closeout documentation in conjunction with the final application for payment.

ARTICLE 4 - THE CONTRACTOR

4.1 REVIEW OF THE CONTRACT DOCUMENTS AND FIELD CONDITIONS

4.1.1 The Contractor has the duty to thoroughly examine and be familiar with all of the Contract Documents and the Project site. The Contractor shall investigate and accurately determine the nature and location of the Work, the current building equipment and systems, labor and material conditions, and all matters which may in any way affect the Work or its performance.

4.1.2 The Contractor shall be deemed to have verified all reasonably observable conditions outside the Contract limit lines to determine whether any conflict exists with the Work that the Contractor is required to perform under the Contract. This includes but is not limited to a check on elevations, utility connections and other site data. If a condition changed from the time of the bid to the time of the issuance of the Notice to Proceed, the Contractor shall notify the Architect/Engineer immediately. The Contractor shall immediately report any conflicts prior to the bid proposal due date or waive any claim for additional compensation arising from such conflict.

4.1.3 During the progress of the Work, the Contractor shall immediately report in writing any alleged error, inconsistency, ambiguity or omission in the Contract Documents to DPMC. The Contractor shall not continue with any work that is affected by such alleged error, inconsistency, ambiguity or omission until the DPMC has had the opportunity to respond. Any error, inconsistency, ambiguity or omission shall be addressed pursuant to appropriate procedures set forth in these General Conditions.

4.1.4 Following notification of an alleged error, inconsistency, ambiguity or omission, the DPMC may issue supplemental instructions for the proper execution of the Work. The Contractor shall do no work without proper supplemental instructions. In giving such supplemental instructions, the DPMC will have the right to direct the Contractor to make minor changes in the Work without payment of additional monies. This provision is not intended to infringe upon or limit the DPMC's authority to otherwise direct changes in the Work, described elsewhere in these general conditions.

4.1.5 Where certain work is shown in complete detail, but not repeated in similar detail in other areas of the drawings, or if there is an indication of continuation with the remainder being shown only in outlines, the Work shown in detail shall be understood to be required in other like portions of the Project.

4.1.6 Unless otherwise directed in writing by the DPMC, the Contractor shall perform no portion of the Work without appropriate approvals as may be applicable and required by the Contract Documents.

4.1.7 Unless otherwise provided in the Contract Documents, the Contractor shall provide and pay for all labor, equipment, materials, tools, construction equipment and machinery, water, heat, utilities, transportation and other facilities and services necessary for the proper execution, protection, and completion of the Work.

4.2 INSURANCE

The Contractor shall secure and maintain in force, for the term of the Contract, insurance coverage provided in Section 13.4. The Contractor shall provide the State of New Jersey with current certificates of insurance for all coverage and renewals thereof which must contain a provision that the insurance provided in the certificate shall not be canceled for any reason except after thirty (30) calendar day's written notice to the State of New Jersey. If cancellation occurs, the Contractor shall immediately procure new coverage, not allowing any lapse of coverage to occur.

4.3 PERMITS, LAWS, AND REGULATIONS

4.3.1 The DPMC shall obtain and pay for the construction permits and inspections (building, plumbing, electrical, elevator and fire), required by the Department of Community Affairs (DCA). When permits are issued by DCA, the appropriate licensed Contractors and/or Subcontractors shall be required to fill out the Contractor section of the Sub-Code Technical Section and sign and affix their raised seal thereto.

4.3.2 Unless otherwise provided in the Contract Documents, the Contractor shall secure and pay for all other permits and governmental fees, licenses and inspections necessary for the proper execution and completion of the Work, and which are legally required at the time of receipt of bids.

4.3.3 All work must be done in accordance with the NJUCC. No work requiring inspections and approval by construction NJUCC code officials is to be covered or enclosed prior to inspection and approval by the appropriate NJUCC enforcement officials.

4.3.4 The Work performed pursuant to this Contract is exempt from local ordinances, codes and regulations as related to the building and the Site on which it is located, except in certain limited circumstances, where construction could adversely affect adjacent property, public sidewalks and/or streets. In those instances, the Contractor shall coordinate its activities with municipal and/or highway authorities having appropriate jurisdiction.

4.3.5 Immediately upon receipt of the contract award documents from the DPMC, the Contractor shall notify all utility companies involved regarding utility services required for completion of the Work. Such notification shall be in addition to any notification requirements imposed by law, including, without limitation, the Underground Facility Protection Act, N.J.S.A. 48:2-73, et seq.

4.3.6 The Contractor shall perform all soil conservation measures in accordance with County Soil Conservation District requirements.

4.3.7 The Contractor shall perform all sewage disposal work in conformance with the regulations of the State's Department of Environmental Protection.

4.3.8 The Contractor shall be responsible for obtaining timely NJUCC inspections of the Work from the applicable State agency. The Contractor shall request such

inspections through DPMC authorized representatives allowing for sufficient notice to enable NJUCC inspections to be scheduled without delay to the Work.

4.3.9 Consistent with section 4.4 of these General Conditions, the Contractor shall be responsible for its own actions and protect, defend and indemnify the State from all fines, penalties or loss incurred for, or by reason of, the violation of any municipal ordinance or regulation or law of the State while the said work is in progress.

4.3.10 The Contractor shall comply with the Federal Occupational Safety and Health Act of 1970 and all of the rules and regulations promulgated there under.

4.3.11 If the Contractor causes a substantial violation of a State, local or federal statute or regulation on the Project, DPMC may declare the Contractor to be in default, and/or terminate the Contract.

4.3.12 Prior to the start of any crane equipment operations, the Contractor shall make all necessary applications and obtain all required permits from the Federal Aviation Administration (F.A.A.). When the F.A.A. has jurisdiction, the sequence of operations, timing and methods of conducting the Work shall be approved by the F.A.A.

4.3.13 The Contractor will establish an approved Silica Health and Safety Program when tasks generating crystalline silica dust are being performed. This program shall include engineering, work practice, and respiratory protection controls to reduce worker exposure to airborne respirable crystalline dust to levels that are as low as reasonably achievable. When tasks are performed that generate airborne crystalline dust, the Contractor will minimize worker exposure to dust by one, or a combination of the following methods: 1) dust suppression with water, 2) local exhaust ventilation to a high-efficiency dust collector, and/or 3) appropriate respiratory protection devices. The Contractor shall provide a trained, competent person, as defined by OSHA 29 CFR 1926, on site at all times to implement the Silica Health and Safety Program when tasks generating crystalline silca dust are being performed.

4.4 **RESPONSIBILITY FOR THE WORK**

4.4.1 The Contractor shall be responsible to the State and to any separate Contractors and/or consultants including, without limitation, the Architect/Engineer, for the acts, errors and omissions of its employees, Subcontractors and their agents and employees that injure, damage or delay such other Contractors and/or consultants in the performance of their work.

4.4.2 The Contractor shall be responsible for all damage or destruction caused directly or indirectly by its operations to all parts of the Work, both temporary and permanent, and to all adjoining property.

4.4.3 The Contractor shall, at its own expense, protect all finished work and keep the same protected until the Project (or identifiable portions thereof, that are declared as substantially complete and being used) is completed and accepted.

4.4.4 The Contractor shall be responsible for safety and for any damage or injury which may result from the Contractor's failure or improper construction, maintenance or operation.

4.4.5 In order to protect the lives and health of its employees, the Contractor shall comply with all applicable statutes and regulations and pertinent provisions of the "Manual of Accident Prevention in Construction" issued by the Associated General Contractors of America, Inc. and shall maintain accurate records of all cases of death, occupational disease, and injury requiring medical attention or causing loss of time from work arising out of and in the course of employment on work under the Contract. If a conflict should exist with the requirements of the Federal Occupational Safety and Health Act of 1970, then the most stringent statute or pertinent provision shall apply.

4.5 INDEMNIFICATION

4.5.1 The Contractor shall assume all risk of and responsibility for, and agrees to protect, defend and indemnify the State of New Jersey, its agents, and its employees, from and against, any and all claims, demands, suits, actions, recoveries, judgment and costs of expenses in connection therewith on account of the loss of life, property, injury or damage to the person, body or property of any person or persons whatsoever, resulting from the Contractor's performance on the Project or through the use of any improper or defective machinery, implements or appliances, or through any act or omission on the part of the Contractor or its agents, employees or servants, which shall arise from or result directly or indirectly from the Work and/or materials supplied under this Contract. This indemnification obligation is not limited by, but is in addition to, the insurance obligations contained in this Contract.

4.5.2 In any and all claims against the State or any of its agents or employees, any employees of the Contractor or Subcontractor or anyone directly or indirectly employed by any of them, or anyone for whose acts any of them may be liable, the indemnification obligation under this section shall not be limited in any way as to the amount or type of damages, compensation or benefits payable by or for the Contractor or any Subcontractor under worker's compensation acts, disability benefit acts, or other employee benefit acts.

4.6 SUPERVISION

4.6.1 The Contractor shall attentively supervise and direct the Work. The Contractor shall be solely responsible for all construction means, methods, techniques, sequences and procedures and for coordinating all portions of the Work under the Contract.

4.6.2 The Contractor shall employ a full-time competent superintendent and necessary foremen and assistants, who shall be in attendance on the Project Site during the progress of the Work. The superintendent shall represent the Contractor, and all communications given to the superintendent shall be binding upon the Contractor. The State reserves the right to require a change in superintendent if the superintendent's performance, as judged by the DPMC, is deemed to be inadequate. Upon application in writing, and if deemed appropriate and expressly approved by the DPMC, the requirement for a full-time superintendent may be waived. If such a waiver is permitted, the Contractor shall employ a full-time competent foreman who shall be in attendance on the site during the progress of work and shall represent the Contractor, and all communications given to the foreman

shall be binding upon the Contractor. The Contractor shall not employ persons unfit or unskilled in the assigned area of work.

4.6.3 The Contractor shall ensure that its Subcontractors shall likewise have competent superintendents in charge of their respective portions of the Work at all times. Upon application in writing, and if deemed appropriate and expressly approved by the DPMC, the requirement for a full-time superintendent may be waived. If such a waiver is permitted, the Subcontractor shall employ a full-time competent foreman who shall be in attendance on the site during the progress of work and shall represent the subcontractor, and all communications given to the foreman shall be binding upon the subontractor. The Subcontractor shall not employ persons unfit or unskilled in the assigned area of work. If it becomes apparent that a Subcontractor does not have its portion of the Work under control of a competent foreman, the Contractor shall have the obligation to take appropriate steps to immediately provide proper supervision.

4.6.4 The Contractor shall employ qualified competent craftsmen in their respective lines of work. The State may require evidence that all employees have received sufficient training to execute the Work.

4.6.5 If, due to a trade agreement or project labor agreement, standby personnel are required to supervise equipment installation or for any other purpose during the normal working hours of other trades, the Contractor normally required to provide the standby services shall be deemed to have evaluated and included the costs thereof in its bid price and shall provide said services without additional charge.

4.6.6 The Contractor shall at all times enforce strict discipline and good order among its employees and shall not employ any unfit person or anyone not skilled in the task assigned.

4.7 SHOP DRAWINGS AND OTHER SUBMITTALS

4.7.1 The Contractor shall, within two weeks of the Notice to Proceed, submit to the Architect/Engineer, shop drawings and sample submission schedule for approval, which shall be used as a basis for complying with the overall progress schedule. The Contractor shall obtain, from its Subcontractor(s), all submittals including shop drawings, details, and schedules. The Contractor shall review the submittals for completeness and conformity with the Contract Documents, and shall stamp the submittals "approved". The Contractor shall to the Architect/Engineer. promptly forward two copies of each submittals in reproducible form to the Architect/Engineer, so as to cause no delay in its own work or that of any other contractor The DPMC Project number and the drawing and specification references shall be written or typed on all submissions. Failure to comply with these instructions will be sufficient reason to return the drawing to the Contractor without approval and any resulting delay in the Project shall be the sole responsibility of the Contractor.

4.7.2. The Architect/Engineer will review shop drawings and other submittals with reasonable promptness. The Contractor shall promptly make any corrections, if required by the Architect/Engineer, and resubmit a reproducible copy for approval. Within five (5) working days of final approval, the Contractor shall send the Architect/Engineer a

minimum of seven (7) prints of the finally approved shop drawings as well as seven (7) copies of all catalog cuts.

4.7.3 The Contractor shall prepare original shop drawings, and not simply copy the Contract Drawings for submission as shop drawings. All shop drawing sizes shall be in multiples of 9" x 12" (e.g., 18" x 24", 24" x 27", 24" x 36", etc.) as approved by the Architect/Engineer.

4.7.4 Any deviations or changes from the requirements of the Contract Documents, must be approved by the Architect/Engineer. A Contractor seeking approval for any deviations or changes must: a) make a written request for the proposed change; b) provide to the Architect/Engineer a detailed narrative description of the proposed change; c) highlight on the applicable drawing the proposed change; and d) furnish a detailed description of all potential impacts on the schedule and project budget.

4.7.5 Substitutions

4.7.5.1 Where any particular brand or manufactured article is specified, it shall be regarded as a standard. Similar products of other manufacturers, capable of equal performance and quality, may be accepted if approved by the Architect/Engineer and accepted by DPMC in writing.

4.7.5.2 In the event that a Contractor proposes a substitution to the specified equipment or materials, it shall be the Contractor's responsibility to submit proof of equality and to provide and pay for any tests which may be required by the DPMC in order to evaluate the proposal. If there is a substantial cost savings between the substitution and the specified equipment or material, the difference will be returned to the State in the form of a credit Change Order.

4.7.5.3 The application for the approval of a substitution must be submitted on the State form within 10 days of Notice to Proceed. Further, the submission shall include the following requirements:

a. A Full and complete identification information;

b. The identification of the paragraph and section of the specifications for which the substitution is proposed. The attachment of data indicating in detail whether and how the equipment or material differs, if at all, from the article specified;

d. A detailed explanation of any effect the proposed substitution will have on the scope of the Work and a certification that the Contractor agrees to be responsible for any and all resulting added costs to its Work and to any additional costs incurred by the Architect/Engineer in time, labor and/or redesign of the Contract Documents;

e. The submission of documents that demonstrate proof of equality, along with an agreement to have such tests performed at the Contractor's own expense as may be required for approval by the DPMC and/or the Architect/Engineer. The Contractor shall be responsible for the cost of reviews by the Architect/Engineer of subsequent submissions of additional information.

4.7.5.4 No Contractor shall base a bid on a substitution that may have been approved on previous Projects. Bids shall be based solely on plans and specifications of this Project.

4.7.5.5 The Contractor shall not proceed with the purchase or installation of a substitution without the written approval of DPMC. Any such installation may result in the assessment of costs for its removal at the Contractor's expense, and/or other damages and/or termination of the Contract for default.

4.7.6 Additional Submissions

4.7.6.1 Samples: The Contractor shall furnish, for approval, all required samples. Such samples shall be submitted in accordance with the shop drawing and sample submittal schedule. All work must be installed in accordance with approved samples.

4.7.6.2 Utility Service Connections: With respect to plumbing, fire-protection, HVAC, electrical and other machinery and mechanical equipment items requiring utility service connections, the Contractor must submit the respective shop drawings with the manufacturer's certified rough-in drawings, indicating accurate locations and sizes of all service utility connections.

4.7.6.3 Sleeve and Opening Drawings: Prior to installing service utilities or other piping, through structural elements of the building, the Contractor shall prepare and submit, for approval by the Architect/Engineer, accurate dimensional drawings indicating the positions and sizes of all sleeves and openings required to accommodate the Work and installation of the Contractor's piping, equipment, etc. All such drawings must contain reference to the established dimensional grid of the building. Such drawings must be submitted in accordance with the approved shop drawing and sample submission schedule.

4.7.6.4 Control Valve and Circuit Location Charts and Diagrams: For all plumbing, fireprotection, HVAC and electrical work, the Contractor shall prepare a complete set of inked or typewritten control valve and circuit location diagrams, charts and lists identifying and locating all such items, and shall place the charts, diagrams and lists under frame glass in designated equipment rooms. The Contractor shall also furnish oneline diagrams, as well as such color-coding of piping, wiring and other necessary identifications as specified or required. This information is to be framed under glass and displayed where directed.

4.7.6.5 Coordination Drawings: The Contractor shall create and update a complete, composite set of Coordination Drawings. The purpose of these drawings is to identify coordination and interference problems prior to installation. Coordination Drawings are required for all equipment rooms, above ceiling spaces, shared chases, and other areas where the Work of two or more trades is to be installed. The drawings shall be drawn to a scale not smaller than 1/4"=1'-0" (30"x42" sheet size) and shall show clearly in both plan and elevation that all Work can be installed without interference. At a minimum these drawings shall indicate:

- a. The interrelationship of equipment and systems;
- b. Required installation sequences;

c. Equipment foundations and pads, equipment, piping, conduits, racks, ductwork, insulation, panels, control centers, sprinkler and fire protection systems etc. and required clearances.

The Contractor shall prepare the coordination drawings based on the submitted shop drawings and Contract Documents. The Contractor shall prepare, submit and receive approvals for the Coordination Drawings before any sleeves or inserts are set, any floor openings are core drilled, or any equipment, equipment foundations, or related work is installed. The cost of preparing approved Coordination Drawings shall be included in the Contractor's price. DPMC may require the Contractor to identify Coordination Drawings as an item within the Schedule of Values, and incorporate them into in the Project schedule.

4.8 AS-BUILT DRAWINGS

4.8.1 The Contractor and each Subcontractor shall maintain on the Project Site at all times one set of drawings to be marked "AS-BUILT." The DPMC has the right to rely on accuracy of the "as-built" drawings provided by the Contractor. During the course of the Project, the Contractor shall mark these drawings with colored pencils to reflect any changes, as well as the dimension and the location of all pipe runs, conduits, traps, sprinkler and fire protection lines, footing depths or any other information not already shown on the drawings or differing therefrom. All buried utilities outside the building shall be located by a survey performed by a licensed surveyor who shall certify as to its accuracy. These marked-up drawings and surveys shall remain current and shall be made available to the DPMC or Architect/Engineer at all times during the progress of the Work.

4.8.2 In instances where shop drawings and/or erection drawings, of a scale larger than the Contract Drawings, are prepared by the Contractor, such drawings may be acceptable "as-built" drawings provided they are updated. A master sheet of the same dimensions as the Contract Drawings shall be prepared by the Contractor that shall indicate, sheet by sheet, a cross-reference to all shop drawings pertaining to that drawing.

4.8.3 The Contractor shall submit the "as-built" documents to the Architect/Engineer with a certification as to the accuracy of the information thereon at the time of Contract completion and before final payment will be made to the Contractor. After acceptance by the Architect/Engineer, the Contractor will furnish two sets of all shop drawings used for "as-built" documentation.

4.8.4 All "as-built" drawings as submitted by Contractors shall be dated and labeled "AS-BUILT" above the title block. This information shall be checked, edited and certified by the Architect/Engineer, who will then transpose such information from the Contractor's "as-built" drawings to the original drawings. Where shop drawings have been used by the Contractor for "as-built" documentation, the master sheet providing cross reference information, as described in section 4.8.2, shall be included in the set of "as-built" drawings furnished to DPMC.

4.9 EXCAVATIONS, CUTTING AND PATCHING

4.9.1 Soil borings, test pits or other subsurface information may be secured by an independent Contractor retained by the State prior to design and construction of the Project and, if obtained, may be included in the Contract Documents for the Contractor's use. The Contractor assumes full responsibility for interpretation of said information.

4.9.2 The Contractor shall be responsible for furnishing and setting of sleeves, built-in items, anchors, inserts, and other necessary materials for its work and for all cutting, fitting, closing in, patching, finishing, or adjusting of its work in new and/or existing construction, as required for the completed installation.

4.9.3 Approval in writing from the DPMC and the Architect/Engineer must first be obtained by the Contractor before cutting or boring through any roof, floor beams, floor construction or structural members.

4.10 TESTING

4.10.1 The Contractor shall notify the DPMC in writing of all work required to be inspected or tested. The notice shall be provided no later than five working days prior to the scheduled inspection or test. The Contractor shall bear all costs of such inspections or tests, except for Code inspections as stated in section 4.3 of this document.

4.10.2 When mechanical, electrical or other equipment is installed, it shall be the responsibility of the installing Contractor to maintain, warrant and operate it for such period of time as required by the Contract Documents or as necessary for the proper inspection and testing of the equipment and for adequately instructing the State's operating personnel. All costs associated with the maintenance, warranty, operations, inspection and testing of equipment, as well as instructing State personnel, shall be borne by the Contractor installing the equipment. All tests shall be conducted in the presence of, and upon timely notice to, the DPMC, prior to acceptance of the equipment.

4.10.3 DPMC shall have the authority to direct in writing that special or additional inspections or tests be performed. The Contractor shall comply and give notice as detailed above.

4.10.4 In the event such special or additional inspections or testing reveal a failure of the Work to comply with the terms and conditions of the Contract, the Contractor shall bear all costs thereof, including all costs incurred by the State made necessary by such failures.

4.10.5 The Contractor shall utilize inspection or testing from those firms/entities prequalified by DPMC. Failure to use a firm/entity pre-qualified by DPMC shall be grounds for rejection of the inspection or test as non-conforming.

4.10.6 All submittals of inspections, test reports or requests for approval shall be accompanied by a certification signed by the Contractor, attesting to: the Contractor's knowledge of the submittal; acceptance of its findings; acknowledgment that material testing meets the required standards; and a certification of the report's representation of

the facts. Failure to provide the written certification shall be grounds for rejection of the submittal.

4.10.7 The Contractor shall ensure that a copy of the inspection report is transmitted directly to the Architect/Engineer and the DPMC. The Contractor shall ensure that it includes in all of its subcontracts and purchase orders for inspection and testing, the requirement for the inspection or testing firm/entity to submit a copy of the report directly to the DPMC representative. The Contractor shall ensure that all such reports are submitted within fourteen (14) calendar days of the test or inspection.

4.10.8 In addition to tests performed by the Contractor, the State reserves the right to engage an independent testing agency or firm to perform testing inspections. The Contractor shall provide full access, provide samples, and cooperate fully with this testing agency.

4.10.9 Testing requirements for real property installed equipment (RPIE) to be furnished by the Contractor, when such testing is required by Code, Contract, or the manufacturer, shall be performed by a testing laboratory pre-qualified by DPMC, or in the absence of such, by the manufacturer or its authorized representative. The Contractor shall provide five working days' notice to the DPMC representative, to allow sufficient opportunity to witness the test.

4.10.10 The DPMC may order that any part of the Work be re-examined by the DPMC, and if so ordered, the Contractor shall open or uncover such work for re-inspection by the DPMC. If such work is found to be in accordance with the Contract, the DPMC shall pay the cost of re-inspection; however, if such work is not found to be in accordance with the Contract, the Contractor shall be responsible for the cost of re-inspection and replacement of any defective or non-conforming work.

4.11 EQUIPMENT AND MATERIALS

4.11.1 The Contractor warrants that all materials and equipment furnished under the Contract will be new, unless otherwise specified, and that all work will be of good quality, free from faults, defects, and installed in conformance with the Contract Documents. All work not conforming to these requirements, including substitutions not properly approved and authorized, may be considered defective and rejected by the DPMC or the Architect/Engineer. If required by the Architect/Engineer or the DPMC, the Contractor shall furnish satisfactory evidence as to the kind and quality of materials and equipment. This warranty shall be in addition to but not in lieu of any other warranty or guarantee provided for in the Contract.

4.11.2 The Contractor shall submit to the Architect/Engineer an original and six copies of the request for approval of materials on the form provided by DPMC for approval. Each item of material listed shall be marked "As Specified", "Substitution" or "Unspecified" as appropriate.

4.11.3 The Contractor shall furnish and deliver the necessary equipment and materials in ample quantities and as frequently as required to avoid delay in the progress of the Work and shall store them so as not to cause interference with the orderly progress of the Project.

4.11.4 The Contractor shall furnish and pay for all necessary transportation, storage, scaffolding, centering, forms, water, labor, tools, light and power and mechanical appliances and all other means, materials and supplies for properly executing the Work under this Contract, unless expressly specified otherwise in the Contract Documents. The Contractor shall have its representatives at the Site to accept delivered materials. State agencies employees and/or representatives will not accept materials, nor will State agency employees and/or representatives be responsible for damage, theft, or disappearance of the Contractor's materials, equipment, tools, or other property.

4.11.5 Products manufactured in the United States shall be used in this work, whenever available. Wherever practicable, preference shall be given at all times to material and equipment manufactured or produced in the State of New Jersey, where such preference is reasonable and will best serve the interest of the State.

4.11.6 No materials, equipment, or supplies for the Work shall be purchased by the Contractor subject to any lien or encumbrance or other agreement by which an interest is retained by the seller. This clause shall be a condition included in all agreements between the Contractor and its Subcontractors. The Contractor warrants, by signing its invoice, that it has good and sufficient title to all such material, equipment and supplies used by it in the Work, free from all liens, claims or encumbrances.

4.12 TEMPORARY FACILITIES

The Contractor shall be responsible for providing for its own storage areas, employee vehicular parking and staging areas, excavation borrow/spoils designated areas, commercial canteen areas, and all other areas necessary for use by the Contractor. The Contractor shall locate these areas to suit Project requirements, subject to DPMC approval.

4.12.1 Field Offices - The Contractor will provide and maintain during the contract duration an on-Site suitable weather-tight insulated field office conveniently located, and shall maintain therein a complete set of Contract Documents including plans, specifications, CPM network diagrams, Change Orders, logs and other details and Project correspondence. Subject to the DPMC's written approval and at a date designated by DPMC, the field office may be removed upon enclosure of the building and space may be allocated for field offices within the building. The contents and operations will be transferred to the interior of the Project building by the Contractor, and said office(s) shall be maintained by the Contractor until final acceptance or until the DPMC approves its removal. The Contractor will be responsible to obtain and pay for all permits required for the Contractor's field offices.

4.12.2 Telephones - The Contractor shall provide its own telephones. The State will be responsible only for the cost of calls made by State employees. if there is a documented cost for same.

4.12.3 Storage - The Contractor will provide and maintain, for its own use suitable and safe temporary storage, tool shops, and employees' sheds for proper protection, storage work and shelter. The Contractor shall maintain these structures properly and remove the structures at the completion of work. The Contractor shall be responsible to maintain

these facilities and the areas around the facilities in a clear and clean manner. The Contractor shall be responsible for correcting defects and damage caused by such use. Rooms in buildings at the Project Site may be used as shops and storerooms, conditioned upon written approval from DPMC.

- 4.12.4 Toilet Facilities
 - a. The Contractor shall provide and pay for suitable temporary toilets at an approved location on the Site and prior to the start of any field work. The toilet facilities shall comply with federal, State and local laws and regulations. The Contractor will be responsible for maintenance, removal and relocation as described hereinafter.b. The Contractor shall provide a temporary toilet and/or indoor toilet connected to water and sewer to accommodate the meeting room and the Architect/Engineer's office, as well as the DPMC office.
 - c. Toilets shall be serviced by a qualified and experienced firm authorized to maintain services.
 - d. Each portable toilet facility shall be maintained in a neat and clean condition and serviced at least twice a week, including the removal of waste matter, sterilizing, recharging tank, refilling tissue holders, and thoroughly cleaning and scrubbing entire interior.
 - e. Toilet facilities in a multiple-story building shall be located on no less than every other floor, unless otherwise directed in writing.
 - f. Toilet service shall be relocated inside the building and connected to water and sewer as the progress of the Work will allow.
 - g. When temporary toilets are connected to water and sewer lines, precautions shall be taken to prevent freezing.
 - h. The Contractor shall remove the temporary toilet units from the Work Site at the completion of the Work, or when so directed by the DPMC or the Architect/Engineer.
 - i. Workers are not to use the finished bathroom and toilet facilities in the Project buildings. Reasonable steps must be taken by the Contractor to enforce this rule.
- 4.12.5 Access, Roads and Walks

a. The Contractor shall be responsible for providing and maintaining unobstructed traffic lanes on the designated construction access routes shown on the Contract Drawings or as reasonably required so as to perform the Work. The Contractor shall provide and maintain all reasonably required safety devices. The Contractor shall provide any necessary additional materials, grading and compaction, and shall remove snow and debris as necessary to provide and maintain the access roadbed and pedestrian ways in serviceable condition.

b. The Contractor shall be responsible for constructing and maintaining all roadways, drives and parking areas within or proximate to the Site free and clear

of debris, gravel, mud, snow, ice, or any other Site materials, by ensuring that all reasonably necessary measures are taken to prevent such materials from being deposited on such surfaces. This includes, as may be appropriate, the cleaning of vehicle wheels and/or other necessary maintenance, prior to exit from the Construction Site. Should such surface require cleaning, the Contractor will clean these surfaces without additional cost to the State. The Contractor will be held accountable for any citations, fines, or penalties imposed on the State for failing to comply with local rules and regulations related to Site and off-Site maintenance.

c. The Contractor shall not commence final construction of permanent driveways, parking areas or walks without the written approval of the DPMC. The Contractor shall provide additional materials and labor for maintaining and reworking the sub-grade prior to completion of the Work, to ensure improvements conform fully to the specifications.

d. The Contractor shall obtain written permission from the State for the use of any existing driveways or parking areas not specifically designated for such use in the Contract Documents. If permission is granted, the Contractor shall maintain such driveways and areas in good condition during the construction period, and at the completion of the Project, shall leave them in the same or better condition as at the start of the Work. Conditions before use shall be carefully photographed and documented by the Contractor.

4.12.6 Light and Power

a. The Contractor shall extend electrical service to the building or buildings at locations approved by the DPMC. Temporary electrical service shall be independent of the existing permanent service. Initial temporary service shall be three phase or single phase as indicated in the Contract Documents. The Contractor is responsible to investigate and verify the appropriateness and availability of electrical service with the local utility company prior to the bid date. The Contractor's bid shall be deemed to include all costs associated with providing this power. Temporary light and power installations, wiring, and miscellaneous electrical hardware must meet the electrical Code and will be inspected by NJUCC officials. The Contractor shall provide the necessary distributing facilities and a meter, and shall pay the cost of running temporary services from the nearest utility company power pole. All costs shall be included in the Contractor's bid.

b. In the event that a water well is the source of water supply for the Project, the extension of electrical service shall include the necessary wiring of sufficient capacity to the location of the well for the operation of the well pump. Where service of a type other than herein mentioned is required, the Contractor requiring it shall install and pay all costs of such special service. The size and incoming service and main distribution switch and panel shall be sized as any service by NEC requirements.

c. The Contractor shall provide all electrical service for the operation of elevator equipment during construction.

d. The Contractor shall pay for the cost of all electric energy used on distribution lines installed.

e. The Contractor shall provide and pay for all maintenance, servicing, operation and supervision of the service and distribution facilities.

f. If the Contractor fails to carry out its responsibility in the supplying uninterrupted light and power as set forth herein, the Contractor shall be held responsible for such failure, and the DPMC shall have the right to take such action as is deemed proper for the protection and conduct of the Work. Any costs associated with DPMC obtaining or supplying light and power shall deducted from any payment due to the Contractor.

g. The Contractor shall comply with the requirements of the Federal Occupational Safety and Health Act of 1970 with regard to temporary light and power.

4.12.7 Temporary Enclosures

Whenever necessary in order to maintain proper temperatures for the execution or protection of the Work, the Contractor shall furnish and maintain temporary enclosures for all openings in exterior walls that are not enclosed with finished materials. Temporary wood doors shall be provided at door openings.

4.12.8 Temporary Heating, Ventilation and Air Conditioning

a. Prior to Enclosure - Prior to the building being enclosed by walls and roof, if the outside temperatures falls below 45 degrees Fahrenheit ("F") at any time during the day or night, and heat is required for work in progress or for its protection or curing, the Contractor shall furnish, at its expense, acceptable means to provide sufficient temporary heat to maintain a temperature required by the Work being performed but in no case less than 45 degrees F.

b. Generally Enclosed

(1) For the purposes of establishing the beginning of the Contractor's obligation to provide temporary heat, a building or major unit thereof shall be considered generally enclosed when (a) the exterior walls have been erected, (b) a temporary roof or permanent roof is installed and in a watertight condition, and (c) temporary or permanent doors are hung and window openings are closed with either permanent or temporary weather-tight enclosures. A major unit of buildings as referred to herein shall be: (a) an entire separate structure, or (b) a fully enclosed wing which shall have a floor area equal to at least 50% (fifty percent) of the total floor area of the Project.

(2) As soon as the DPMC determines that the building, or a major unit thereof, is "generally enclosed" by walls and roof, and when the outside temperature falls below 55 degrees F. at any time during the day or night, the Contractor shall furnish sufficient heat by the use and maintenance of LP gas heaters or other acceptable means to maintain a temperature of not less than 55 degrees F. within the enclosed area of the building at all times, and shall remove such heaters when no longer required. The Contractor will be held responsible for providing temporary heat and for all damages resulting from freeze-ups, for the duration of the Project from the time the building is generally enclosed to final acceptance and The Contractor shall remove soot, smudges, and other occupancy. deposits from walls, ceilings, and all exposed surfaces which are the result of the use of heating equipment, including the permanent heating system, during the period of its use for supplying heat. The Contractor shall not do any finish work until the areas are properly cleaned. The Contractor shall provide or arrange, at its own expense, supervision of the heating equipment at all times prior to providing heat, using the permanent heating This obligation shall commence immediately after the system. acknowledged permanent enclosure of the building or buildings, as confirmed by the DPMC. The Contractor shall furnish and pay for all fuel for heat required during the period when the building is generally or permanently enclosed.

(3) The Contractor shall not assume that the permanent heating system or any part thereof will be available for furnishing of temporary heat during the period for which temporary heat is required. The Contractor's base bid price shall therefore include the cost of all equipment necessary for providing temporary heat as required by the Contract Documents. The Contractor may use the permanent heating system, with written approval from DPMC. Such use however does not cause to commence the equipment's warranties and guarantees. The equipment's warranties and guarantees shall not commence to run until the State takes beneficial use of the Project and facility for the purposes intended.

(4) All heating equipment shall be NFPA-approved and connected to approved flues to the atmosphere. Heaters shall be approved by a recognized testing laboratory and must be equipped with a positive shut-off safety valve.

(5) Storage of gas cylinders within the building will not be permitted at any time.

(6) The Contractor shall provide fire extinguishers on each floor where heaters are used, and the areas must be adequately ventilated.

c. Permanent Enclosure

(1) When the building enclosure has been confirmed by the Architect/Engineer has been completed in accordance with the Contract Documents, and to the satisfaction of DPMC, it shall be considered permanently enclosed. The Architect/Engineer will also confirm in the job meeting minutes that the building, or a major unit thereof, is permanently enclosed.

(3) The Contractor shall install adequate controls to make such temporary connection as required for the operation of the HVAC system.

Should the heating system be designed for the tie-in to existing steam lines for resource of heat, the State will provide steam for temporary heat through the Project permanent heating system, at no cost to the Contractor, after the tie-in is completed by the Contractor.

(4) When the building enclosure has been confirmed by the A/E as completed, the Contractor may request permission to operate the permanent HVAC system to meet its temporary HVAC obligation. The Contractor shall maintain a minimum temperature of 55 degrees F., or a higher temperature, not to exceed 75 degrees F., as may be directed by the Contract Documents for the proper conduct and protection of the Work. The Contractor shall do so until such time as its work is completed and accepted and the Contractor is relieved of this requirement in writing by the DPMC. The Contractor shall pay for and be responsible for the maintenance in accordance with the manufacturer's recommendations, operation and supervision of the HVAC system, including the cost of all water, electricity, and fuel, until the State assumes beneficial occupancy/use of the Project.

4.12.10 Temporary Water

a. The Contractor shall provide, protect and maintain an adequate valved water supply. If the source of water supply is a well, provisions covering the supply water will include the installation of necessary power-driven pumping facilities. The well shall be protected against contamination. The water supply shall be tested periodically by the Contractor, and if necessary, shall be chlorinated and filtered. All costs of providing water will be paid for by the Contractor.

b. The Contractor is responsible to protect all temporary and permanent water lines from damage or freezing. Should water connections be made to an existing line, the Contractor shall provide a positive shut-off value at its own cost and expense.

4.12.11 Standby Personnel

If, pursuant to trade agreement to which the Contractor is a party, the Contractor is obligated, to employ standby personnel then the Contractor shall determine and include all such costs thereof in its bid proposal. The Contractor shall not, at any time, make a claim to the State for costs relating to standby maintenance or standby supervision for electric motor-driven or other equipment.

4.12.12 Dust Control

a. The Contractor shall provide and maintain necessary temporary dust-proof partitions around areas of Work in any existing building or in new building areas as directed by the Architect/Engineer or the DPMC.

b. The Contractor shall provide and maintain Site dust control of Projects with on-Site construction as directed by the Architect/Engineer or the DPMC.

4.13 STORAGE AND SITE MAINTENANCE

4.13.1 The Contractor shall confine its apparatus, the storage of its equipment, tools and materials, and its operations and workers to areas permitted by law, ordinances, permits, and Contract as set forth in the Contract Documents, the rules and regulations of the State, or as ordered by the DPMC. The Contractor shall not unreasonably encumber the Site or the premises with materials, tools and equipment.

4.13.2 The Contractor shall, at all times during the progress of the Work keep the premises and the job Site free from the accumulation of all refuse, rubbish, scrap materials and debris caused by its operations and/or the actions of its employees, Subcontractors and/or workers, to ensure that, at all times, the premises and Site shall present a neat, orderly and workmanlike appearance. This is to be accomplished as frequently as is necessary by the removal of such refuse, rubbish, scrap materials and debris from the Site and the State's premises. Loading, cartage, hauling and dumping of same will be at the Contractor's expense.

4.13.3 At the completion of the Work, the Contractor shall remove all of its tools, construction equipment, machinery, temporary staging, false work, mock-ups, form work, shoring, bracing, protective enclosures, scaffolding, stairs, chutes, ramps, runways, hoisting equipment, elevators, derricks, cranes, and any other materials and equipment brought onto the Project Site.

4.13.4 Should the Contractor not promptly and properly discharge its obligation relating to Site maintenance and/or final clean up, the State shall have the right to employ others and to charge the resulting cost to the Contractor after first having given the Contractor a three-working day written notice of such intent.

4.13.5 The Contractor's responsibilities for final clean up shall include:

- a. Removal of all debris and rubbish resulting from or relating to the Contractor's work. Rubbish shall not be thrown from building openings above the ground floor unless contained within chutes.
- b. Removal of stains from glass and mirrors. Glass shall be washed and polished inside and outside.
- c. Removal of marks, stains, fingerprints, soil, dust or dirt from painted, decorated or stained woodwork, plaster or plasterboard, metal acoustic tile and equipment surfaces.
- d. Removal of spots, paint and soil from resilient, glazed and unglazed masonry and ceramic flooring and wall work.
- e. Removal of temporary floor protections; and cleaning, washing or otherwise treating and/or polishing, as directed, all finished floors.
- f. Cleaning of exterior and interior metal surfaces, including doors, window frames and hardware, of oil stains, dust, dirt, paint, etc. Polishing and removal of fingerprints or blemishes from such surfaces shall be completed, as applicable.

g. Restoration of all landscaping, roadways and walkways to preexisting condition. Damage to trees and plantings shall be repaired in the next planting season, and such shall be guaranteed for one year from the date of repair and/or replanting.

4.13.6 All construction equipment, materials and/or supplies of any kind, character or description, regardless of value, which remain on the job Site for more than 30 (thirty) calendar days from the date of the Certificate of Final Acceptance, shall become the property of the State. Such construction equipment, materials and/or supplies will be disposed of in any manner the State shall deem reasonable and proper. The cost of this disposal will be deducted from any sums due the Contractor. If the payments then or thereafter due the Contractor are not sufficient to cover such amount, the Contractor shall pay the difference to the State.

4.14 CUT-OVERS AND INTERRUPTIONS

All cut-overs of mechanical and electrical services to existing buildings shall be approved, scheduled and coordinated in advance with the DPMC's representative and performed at a time convenient to the occupants of said buildings so as not to unreasonably interfere with its operations.

4.15 PROTECTION/SAFETY

4.15.1 Safety Precautions and Programs – The Contractor shall be responsible for initiating, maintaining and supervising all required safety precautions and programs in connection with the Work. The Contractor shall designate a responsible member of its organization at the Site whose duty shall be the prevention of accidents. This person shall be competent to review, implement and coordinate the safety programs being performed as required by Occupational Safety and Health Administration (OSHA) or any other agency having authority over safety on a State Construction Site.

4.15.2 Protection of Persons

a. The Contractor shall take all reasonable precautions for the safety of, and shall provide all reasonable protection to prevent damage, injury or loss to:

- (1) Every employee on the Site and all other persons who may be affected thereby;
- (2) All the Work and all materials and equipment to be incorporated therein, whether in storage on or off the Site, under the care, custody or control of the Contractor, or any of its Subcontractor(s) or lower tier sub-Subcontractor(s); and
- (3) Other property at the Site or adjacent thereto (whether owned by the State or not), including but not limited to trees, shrubs, lawns, walks, pavements, roadways, structures and utilities not designated for removal, relocation or replacement in the course of construction.

b. The Contractor shall give all notices and comply with all applicable laws, ordinances, rules, regulations and lawful orders of any public authority bearing on the safety of persons or property or their protection from damage, injury or loss.

c The Contractor shall erect and maintain, as required by existing conditions and progress of the Work, all reasonable safeguards for safety and protection, including but not limited to rails, night-lights, aircraft warning lights, the posting of danger signs and other warnings against hazards, promulgating safety regulations, notifying Owners and users of adjacent utilities and other means of protection against accidental injury or damage to persons and property.

d. The Contractor shall not load or permit any part of the Work to be loaded so as to endanger the safety of the project, its employees, or any other person on the project Site.

e. The Contractor shall promptly remedy all damage or loss to any property caused in whole or in part by the Contractor, any of its Subcontractors, lower tier Subcontractors, or anyone directly or indirectly employed by any of them, or by anyone for whose acts any of them may be liable and for which the Contractor is responsible. These obligations are in addition to those stated elsewhere herein.

4.15.3 Protection of Property

The Contractor shall have full responsibility to install, protect, and maintain all materials and supplies in proper condition whether in storage or off the site and to immediately repair and/or replace any such damage until Final Acceptance. The Contractor shall maintain an inventory of all materials and supplies for the Work at the Site, that are delivered to the site, or delivered to approved off-site storage facilities. The State shall not be liable for any damage, theft or negligent injury to the Contractor's property.

4.15.4 Hazardous Materials

a. When the use or storage of explosives or other hazardous materials or equipment is necessary for the execution of the Work, the Contractor shall exercise the utmost care and shall carry on such activities under the supervision of properly qualified personnel.

b. The Contractor shall maintain all records, reports and files of the general storage and handling of hazardous materials as required by any and all federal, State and/or local regulatory agencies.

4.16.5 Emergencies

In any emergency affecting the safety of persons or property, the Contractor shall act with diligence to prevent threatening injury, damage or loss. In such case, the Contractor shall immediately, but in no case, not more than 24-hours following the emergency, notify the DPMC and the Architect/Engineer of the action taken.

4.16 UNCOVERING AND CORRECTION OF WORK

4.16.1 Uncovering of Work

a. The Contractor is obligated to provide reasonable notice to the DPMC and/or the Architect/Engineer of all work scheduled to be covered, to permit DPMC and the Architect/Engineer the opportunity to inspect the Work prior to actual covering. If any portion of the Work is covered prior to inspection by the DPMC or the Architect/Engineer, it shall be uncovered for observation. Uncovering and replacement of the covering shall be at the Contractor's expense.

b. The DPMC and/or the Architect/Engineer may request any work be uncovered by the Contractor for inspection. If such work is found to be in accordance with the Contract Documents, the cost of uncovering and replacement shall, by appropriate Change Order, be reimbursed to the Contractor. If such work is found not to be in accordance with the Contract Documents, the Contractor shall pay all associated costs.

4.16.2 Correction of Work

a. The Contractor shall promptly correct all work rejected by the DPMC or the Architect/Engineer as defective or failing to conform to the Contract Documents, whether observed before or after final acceptance and whether or not fabricated, installed or completed. The Contractor shall bear all costs of correcting such rejected work, including the costs of all consultant services including but not limited to the Architect/Engineer's additional services.

b. The Contractor shall remove from the site, at its own expense, all portions of the Work which are defective or non-conforming and which have not been corrected, unless removal is waived by the DPMC.

c. If the Contractor fails to correct defective or non-conforming work in a reasonable time fixed by written notice from DPMC, then DPMC may make arrangements for such correction by others and charge the cost of so doing to the Contractor.

d. If the Contractor does not proceed with the removal and correction of such defective or non-conforming work within a reasonable time, fixed by written notice from the DPMC or the Architect/Engineer, any materials or equipment shall become the property of the State and the DPMC may remove and dispose the non-conforming work in any manner to best meet the interest of the State. If such material is sold and the proceeds of the sale do not cover all costs which the Contractor should have borne and any additional cost incurred by the State in the uncovering, removal, disposal and correction of non-conforming work, the difference shall be charged to the Contractor and an appropriate credit Change Order shall be issued. If the payments then or thereafter due the Contractor are not sufficient to cover such amount, the Contractor shall pay the difference to the State.

e. The Contractor shall be responsible for the cost of making good all work destroyed or damaged by such correction or removal.

f. Notwithstanding other obligations within the Contract Documents, nothing contained herein shall be construed to establish a time or date limitation upon which the DPMC must discover non-conforming work.

4.16.3 Acceptance of Non-Conforming Work

The DPMC may determine that the best interests of the State will be served by accepting defective or non-conforming work instead of requiring its removal and correction. In such instance, the DPMC may, by any means available, exact an appropriate reduction in the Contract sum. Such adjustment shall be effected regardless of final payment having previously been made, and the Contractor and/or its surety shall be responsible for promptly remitting any funds due the State as a result thereof.

4.17 LAYOUT AND DIMENSIONAL CONTROL

4.17.1 The Contractor shall be responsible for locating and laying out the building and all of its parts on the site, in strict accordance with the Contract Documents, and shall accurately establish and maintain dimensional control. The Contractor shall employ and pay for the services of a competent and licensed New Jersey engineer or land surveyor who shall be pre-qualified by DPMC to perform all layout work, and to test the level of excavations, footing base plates, columns, walls and floor and roof lines, and furnish to the Architect/Engineer, as the Work progresses, certifications that each of such levels is as required by the drawings. The plumb lines of walls, shall be tested and certified by the surveyor as the Work progresses.

4.17.2 The Contractor's engineer/surveyor, in the course of layout work either on the site or within any building, shall establish all points, lines, elevations, grades and bench marks for proper control and execution of the Work. The Contractor's engineer/surveyor shall establish a single permanent benchmark as set forth in the Contract Documents to which all three coordinates of dimensional control shall be referenced. The Contractor's engineer/surveyor shall verify all Owner-furnished survey data including but not limited to topographical and utility location points, lines, elevations, grades and benchmarks, and buildings. Should any discrepancies be found between information given on the Contract Documents and the actual site or field conditions, the Contractor shall notify DPMC and the Architect/Engineer in writing of such discrepancy, and shall not proceed with any work affected until receipt of written instructions from the DPMC.

4.18 PROJECT SIGN

The Contractor shall erect and maintain one sign at the Project Site, as set forth in the Contract Documents and located as directed by the Architect/Engineer. Painting shall be done by a professional sign painter, with two coats of exterior paint, colors, letter face and layout as shown. No other sign will be permitted at the site. Upon completion of the Project, and when directed by the Architect/Engineer or the DPMC, the Contractor shall remove the sign.

4.19 SECURITY

4.19.1 The Contractor shall provide all locks, doors and security construction and personnel as required to secure the Project building throughout the period of construction.

4.19.2 The Contractor shall be responsible for the security of any temporary structures located on the premises outside of the building and/or any stored materials.

4.20 DPMC FIELD OFFICE

4.20.1 The Contractor will provide on-site, suitable, separate, weather-tight, insulated (floor, walls, ceilings) field office facilities for the use of DPMC personnel, as more fully described in the Contract Documents. At a minimum, the Contractor is to supply this field office with toilet facilities, heating and air conditioning, tables and chairs, and phone and data communication lines. At a time determined by the DPMC or the Architect/Engineer, the Contractor shall remove field facilities upon enclosure of the Project building and shall relocate the contents and operations of the field office to the interior of the Project building until completion of the Project.

4.20.2 The Contractor shall be responsible for the maintenance of both offices and the meeting room, including the cost of heating, air conditioning, electric current, and janitorial service.

4.21 PHOTOGRAPHS

4.21.1 The Contractor shall submit monthly progress photographs in duplicate to the DPMC, giving six (6) views of the Work with each application for payment until the Project is completed,.

4.21.2 The photographs shall be 8" by 10" shall bear the date and time of the exposure, the DPMC Project number and title, the names of the Contractor and the name of the Architect/Engineer. All photographs shall also be submitted in digital format.

4.22 REPAIR OF FINISHED SURFACES, APPLIED FINISHES, GLASS

4.22.1 The Contractor accepts sole responsibility for repair of uncontrolled dislodging, cracking, delaminating or peeling of finished surfaces such as concrete, pre-cast concrete, cast and natural stone, unit masonry, millwork, plaster, glass and applied finishes such as compound, paint, and special coatings, within the Contract Work and the limits of specified guarantee periods, regardless of the cause.

4.22.2 The Contractor shall be responsible for replacement of all broken glass, regardless of the cause. The Contractor shall replace all broken, scratched or otherwise damaged glass before the completion and acceptance of the Work. If breakage is caused by the Owner, the Contractor will be reimbursed for the replacement costs. The Contractor shall wash all glass on both sides at completion, or when directed, removing all paint spots, stains, plaster, and other materials.

ARTICLE 5 - SUBCONTRACTORS

5.1 SUBCONTRACTORS AND MATERIAL SUPPLIER APPROVALS

5.1.1 Upon their execution, but not less than fourteen (14) calendar days prior to Subcontractor mobilization on the site, and/or Subcontractor billing, the Contractor shall forward to the Architect/Engineer on the form provided by the DPMC the names of all its Subcontractors and suppliers, of such others as the DPMC may direct, proposed to perform the principal parts of the Work. The Contractor shall forward the appropriate DPMC form to the Architect/Engineer for approval. Department of Labor Contractor Registration and New Jersey Business Registration Certificate are required for all Subcontractors.

5.1.2 If the DPMC has objection to any proposed or approved Subcontractor and/or material supplier, the Contractor shall substitute another Subcontractor and/or material supplier acceptable to DPMC. Under no circumstances shall the State be obligated for additional cost due to such substitution.

5.1.3 After the acceptance of bids, the Contractor shall make no substitution of any Subcontractor person or firm previously selected and approved, without prior written approval from the Architect/Engineer and DPMC. A Contractor seeking to substitute a Subcontractor person or firm shall provide written request for substitution no less than fourteen (14) calendar days prior to the execution of Work by the Subcontractor or material supplier.

5.1.4 Approval of a Subcontractor or material supplier by the DPMC and Architect/Engineer shall not relieve the Contractor of the responsibility of complying with all provisions of the Contract Documents. The approval of a Subcontractor or material supplier does not imply approval of any construction, material, equipment or supplies.

5.2 CONTRACTOR-SUBCONTRACTOR RELATIONSHIP

5.2.1 The Contractor acknowledges its full responsibility to the State for the acts and omissions of its Subcontractors and lower tier subcontractors, and of persons and firms either directly or indirectly employed by them, equally to the extent that the Contractor is responsible for the acts and omissions of persons and firms directly or indirectly employed by it. The Contractor acknowledges that it remains fully responsible for the proper performance of its Contract regardless of whether work is performed by the Contractor's own forces or by Subcontractors engaged by the Contractor.

5.2.2 Nothing contained in the Contract Documents shall create any contractual relationship between any Subcontractor and the State. Further, no Subcontractor or material supplier shall be deemed an intended third party beneficiary under this Contract.

5.2.3 The Contractor and all Subcontractors agree that, in the employment of both skilled and unskilled labor, preference shall be given to residents of the State of New Jersey, if such labor force is available.

5.2.4 The Contractor shall require, in its agreements with Subcontractors and as a condition of agreement, that each Subcontractor require in its agreement(s) with lower tier Subcontractors and Suppliers, that the Subcontractor understands that there is no contractual obligation of any kind between the State and Subcontractor and the Subcontractor's sole recourse lies with the Contractor and/or the surety, and not with the State, that each Subcontractor and lower tier Subcontractor, bound by the terms of the Contract Documents for this Contract, and assume toward the Contractor all the obligations and responsibilities which the Contractor assumes, pursuant to the Contract Documents.

ARTICLE 6 - CONSTRUCTION PROGRESS SCHEDULE

6.1 GENERAL

The State may contract for the services of a Critical Path Method (CPM) scheduling consultant for Project planning, scheduling and cost control. If such has been arranged, then section 6.2 shall apply to the Contract between the State and the Contractor. In the absence of a statement in the bid documents that a CPM consultant has been retained by the State, then section 6.3 shall apply.

6.2 CONSTRUCTION PROGRESS SCHEDULE (CRITICAL PATH METHOD -- CPM CONSULTANT RETAINED BY THE STATE)

6.2.1 Critical Path Method

a. The Project will be monitored by a detailed critical path method scheduling system. This system shall be the basis for the evaluation of the Contractor's performance and for progress payments to the Contractor.

b. The Contractor shall provide all the information necessary for the CPM consultant employed by DPMC to develop a CPM network plan demonstrating complete fulfillment of all construction Contract requirements and, as necessary, for the CPM consultant to maintain an accurate CPM schedule throughout the Project. The Contractor, in consultation with the CPM consultant, will establish construction logic and activity time duration consistent with Contract documents and Project requirements. The CPM consultant will establish the level of detail to be reflected on the CPM schedule. The Contractor shall utilize the schedule in planning, coordinating and performing the Work, including all activities of Subcontractors, equipment vendors and material suppliers.

c. The Contractor agrees that the CPM consultant's Project network schedule is the designated plan for completion of all work in the allotted time, and the Contractor will assume full responsibility for the execution of the Work as shown. The Contractor shall indicate formal acceptance of the schedule by signing the final initial (baseline) network diagrams and computer schedule listing.

d. The Contractor shall furnish sufficient labor and construction equipment to ensure the execution of the Work in accordance with the approved CPM progress schedule. If, in the opinion of the DPMC, a Contractor falls behind the CPM progress schedule, the Contractor shall take any and all such steps as may be necessary to bring its work into compliance with the CPM progress schedule. The DPMC may require the Contractor to increase the number of shifts, days of work and/or the amount of construction labor, plant and equipment, all without additional cost to the State.

e. The Contractor shall make no claim for, and have no right to, additional payment or extension of time for completion of the Work, or any other concession because of any misinterpretation or misunderstanding on the Contractor's part of the CPM progress schedule, the Contractor's failure to attend the pre-bid

conference, or because of any failure on the Contractor's part to become fully acquainted with all conditions relating to the CPM progress schedule and the manner in which it will be used on the Project, or because of any Subcontractor's failure to properly participate in the development of a CPM progress schedule or to perform the Contract in accordance with the CPM progress schedule.

6.2.2 Initial Submittal

a. To the extent necessary for the CPM consultant to reflect in the network diagrams the plan for completion of this Contract, the Contractor shall meet with and assist the CPM consultant and furnish, within ten (10) calendar days after award of this Contract, all necessary information for the preparation of the CPM progress schedule. This information shall include, but not necessarily be limited to, a logical sequencing of work operations, activity time estimates, intended crew flow, activity costs and estimated manpower requirements for each activity.

The network diagram shall show the sequence and interdependence (1)of activities required for the Project. In preparing the network diagram, the Contractor shall assist the CPM consultant by breaking up the Work into activities of a duration of no longer than ten (10) working days each, except as to non-construction activities (such as procurement of materials, delivery of equipment and concrete curing) and any other activities for which the CPM consultant may approve the showing of longer duration. The diagram shall show not only the activities for actual construction but also such activities as the Contractor's submittal of shop drawings, templates and equipment, material fabrication, delivery of equipment and material, substantial completion, final completion, punch list and closeout, and the delivery of Owner-furnished equipment, if applicable. The Contractor shall provide activity durations to the CPM consultant for each activity on the diagram.

(2) If requested by the CPM consultant, the Contractor shall furnish any information needed to justify the reasonableness of activity time duration. Such information shall include, but not be limited to, estimated activity manpower, unit quantities, and production rates.

(3) Failure by either the Contractor or the CPM consultant to include any element of work required for the performance of the Contract shall not excuse the Contractor from completing all work required within any applicable date, notwithstanding DPMC approval of the network diagrams.

(4) The CPM consultant will establish the level of detail to be reflected in the CPM system.

(5) Seasonal weather conditions shall be considered in the planning and scheduling of all work influenced by high or low ambient temperatures for the completion of all Contract work within the allotted Contract duration. In addition, appropriate allowances shall be made for anticipated time losses due to normal rain and snow conditions based on the previous five year average for that geographical area, by statistically expanding the estimated time duration for weather-sensitive activities, to ensure that the required completion date is achieved.

b. The Contractor shall be prepared to meet as many times as necessary with the CPM consultant to develop the information required for the timely development of the progress CPM schedule.

c. The Contractor shall furnish a breakdown of its total Contract price by assigning dollar values to each applicable network activity, coded for the Contractor and each Subcontractor, which cumulatively equals the total Contract amount. Upon acceptance by DPMC, the values will be used as a basis for determining progress payments. Progress payments to the Contractor shall be dependent upon final acceptance by DPMC of the cost-loaded progress CPM schedule.

d. Accompanying the network diagram and computer scheduling listing, the CPM consultant will furnish a computer-generated cost requisition listing, which will provide a separate tabulation of each activity shown on the CPM schedule in order of bid item or trade responsibility code as agreed to by DPMC. This listing will show, for each activity, the Contractor and each Subcontractor, the estimated dollar value of Work in place for totally or partially completed activities, including subtotals by bid items and grand totals for the entire Project. The cost requisition listing will also contain monthly activities reflecting the cost of Project overhead and administrative expenses, and activities reflecting the monthly cost of administering Project General Conditions.

6.2.3 Review and Approval:

After receipt of the initial network diagram, computer-produced schedule a. and cost requisition listing, the DPMC representative shall meet with the Contractor and CPM consultant for joint review, correction, or adjustment of the proposed plan and progress CPM schedule to evaluate the cost values assigned to each activity. Within ten (10) calendar days after the joint review, the CPM consultant will revise the network diagram and/or computer-produced schedule in accordance with agreements reached during the joint review, and shall submit two (2) copies each of the revised network diagram, computer-produced schedule and cost requisition listing to DPMC. The revised schedule documents will be reviewed by DPMC and, if found to be as agreed upon, will be approved. A copy of each will be returned to the CPM consultant for distribution and the CPM consultant shall forward same to the Contractor by email and/or overnight mail. The Contractor shall review these documents and shall indicate acceptance by signing the schedule documents. If the Contractor objects to the schedule documents, the Contractor shall forward these objections in writing to DPMC within ten (10) calendar days of the date of receipt of same or be deemed to have accepted the schedule documents. Objections shall include the precise activities of the schedule to which the Contractor objects and identify the basis of the objection. The Contractor will then meet with the DPMC representative and the CPM consultant to review the Contractor's objections. The CPM consultant may revise the network diagram and the computer-produced schedule in accordance with the agreements reached during this final review and shall submit two (2) copies each of the revised network diagram, computer-produced schedule and cost requisition listing to DPMC. The re-submission will be reviewed by DPMC and, if found to be as agreed upon, will be approved and a copy of each will be returned to the CPM consultant for distribution and the CPM consultant shall forward same to the Contractor by email and/or overnight mail. The Contractor shall review these schedule documents to ensure that that the documents reflect all changes agreed upon, accept and sign. The Contractor shall indicate its acceptance by signing the scheduling documents, computer-produced schedule and cost requisition. Approval will be without reservation, and the Contractor will be deemed to have accepted the schedule as adequate, proper and binding in all respects and shall not raise further objections to the schedule.

b. After the network diagrams and computer-produced schedule have been signed by the Contractor, the CPM consultant shall forward to the Contractor and DPMC one set of copies of the network diagrams and computer-produced schedule. The network diagram and the computer-produced schedule with approved signatures shall constitute the Project work schedule until subsequently revised in accordance with the requirements of this section.

6.2.4 Progress Reporting and Changes:

a. Once every month, or more often if required by DPMC, the Contractor shall meet with the CPM consultant and DPMC's representative(s) and provide the information necessary for the CPM consultant to prepare and submit to DPMC a revised (updated) network diagram and computer-generated schedule listing showing:

(1) Approved changes in activity sequencing;

(2) Changes in activity duration for activities not started or partially completed where agreed upon;

(3) The effect on the network of any delays in any activities in progress, and/or the impact of known delays which are expected to affect future work;

(4) The effect of Contractor modifications (activity duration, logic and cost estimates) to the network;

(5) Changes to activity logic, where agreed upon, to reflect revision in the Contractor's work plan, i.e., changes in activity duration, cost estimates, and activity sequences for the purposes of regaining lost time or improving progress; and

(6) Changes to milestones, due dates, and the overall Contract completion date which have been agreed upon by DPMC since the last revision of the CPM schedule.

b. The CPM schedule shall accurately reflect the manner in which the Contractor intends to proceed with the Project and shall incorporate the impact of

all delays, Change Orders and change events as soon as these factors can be defined. All changes made to the schedule shall be subject to approval by DPMC prior to inclusion in the CPM schedule. If the DPMC representative and the Contractor are unable to agree as to the amount of time to be allowed for Change Order work, or the manner in which the Work is to be reflected on the network diagram, the CPM consultant will reflect the logic and time duration furnished by the Contractor for the Change Order work pending final DPMC decision. If non-approved Contractor logic and time durations are used, the Contractor agrees that any time which is projected to be lost on the Project as a result of these schedule changes will be considered the responsibility of the Contractor until a final agreement has been made or a final decision rendered by DPMC regarding the manner in which the Change Order work is to be reflected on the schedule. When this final decision has been made by DPMC, the CPM consultant shall revise the CPM schedule in accordance with such decision and issue a final analysis of the effect of the change on the Project.

c. If the Contractor desires to revise the logic of the approved progress CPM schedule to reflect a sequence of construction that differs from that to which was previously agreed, the Contractor must first obtain the approval of DPMC.

(1) Once each month, at the same time the network is updated, the CPM consultant, the Contractor and the DPMC representative(s) shall jointly make entries on the preceding network diagram schedule to show actual progress, identify those activities started by date and those completed by date during the previous period, show the estimated time required to complete each activity started but not yet completed, show activity percent completed and/or dollars earned, and reflect any changes in the network diagram approved in accordance with the preceding paragraph. After completion of the joint review and DPMC's approval of all entries, the CPM consultant will submit updated network diagrams, an updated computer-produced calendar-dated schedule and cost requisition listing to DPMC.

(2) The resultant monthly CPM computer printout and network diagrams shall be recognized by the Contractor as its sole updated construction schedule to complete all remaining Contract work.

(3) In addition to the foregoing, once each month the Contractor will receive a narrative report prepared by the CPM consultant. The narrative report will include a description of the amount of progress made during the last month in terms of completed activities in the plan currently in effect, a description of problem areas, current and anticipated delaying factors and the estimated impacts the delays have on the performance of other activities and completion dates, and recommendations on corrective action for the Contractor. Within seven (7) calendar days after receipt of this report, the Contractor shall submit to DPMC a written explanation of corrective action taken or proposed. The DPMC, after reviewing the written submission, may take appropriate action.

6.2.5 Payments to Contractor

a. The monthly submission of the computer-produced calendar-dated schedule shall be an integral part and basic element of the estimate upon which progress payments shall be made pursuant to the provisions of Article 9 of these General Conditions. The Contractor shall be entitled to progress payments only upon receipt by DPMC of an updated computer-produced calendar-dated schedule and cost requisition listing.

b. Payments to the Contractor shall be based upon the results of the computer-generated cost requisition listing which shall be prepared in conjunction with each updating of the CPM system as described above. The Contractors shall provide sufficient documentation to confirm reported progress for any cost items appearing in the scheduling and requisition system.

c. Payments to the Contractor shall be dependent upon the Contractor furnishing all of the information which, in the judgment of DPMC, is necessary to ascertain actual progress, and all the information and data necessary to prepare any necessary revisions to the computer-produced calendar-dated schedule, cost requisition listing and/or the network diagram. DPMC's determination that the Contractor has failed or refused to furnish the required information shall constitute a basis for withholding payments until the required information is furnished and the schedule and/or diagram is prepared or revised on the basis of such information.

6.2.6 Biweekly Progress Meetings

a. Every two (2) weeks or as otherwise directed by DPMC, the Contractor shall attend a coordination and CPM scheduling meeting on the job site. At this meeting, the Contractor shall provide detailed information regarding the Work schedule to be performed during the upcoming two weeks to permit the CPM consultant to prepare schedules for the subsequent two week period. Biweekly scheduling by the Contractor shall be in accordance with the priorities and degree of concurrent work required by the official CPM schedule for the Project. The Contractor shall be prepared to explain any difference between the Contractor's biweekly schedules and the priorities required by the latest updating of the official CPM schedule.

b. At the biweekly scheduling meeting, the CPM consultant shall review the schedule for the preceding two (2) weeks, and the Contractor shall report the progress actually achieved for each activity which was scheduled to be performed during the two weeks, including the actual dates on which the Work was performed. The Contractor agrees that this information shall constitute the official historical record of Project progress.

c. At each biweekly scheduling meeting, the Contractor shall document any current delays to work operations. In addition, the Contractor shall provide any available information regarding any potential delays.

(1) Following the biweekly scheduling meeting, the CPM consultant will issue to the Contractor a two-week look-ahead schedule as developed

at the meeting that shall constitute the construction schedule for the coming two weeks. The CPM consultant will also issue a narrative biweekly progress analysis documenting progress achieved during the preceding two weeks and analyze delays reported to constitute current or anticipated impacts to timely construction.

(2) The Contractor shall be represented at the biweekly scheduling meeting by its superintendent, who shall have complete authority to provide the information required for the development of the next two (2) weeks schedule, which includes documentation of past progress and documentation of delays. The Contractor's representatives shall also be authorized to commit to the implementation of corrective action planned to overcome delaying conditions.

6.2.7 Responsibility for Completion

a. The Contractor agrees that, when it becomes apparent from the current project CPM schedule that any Contract completion date will not be met, the Contractor will take any or all of the following actions, as required, at no additional cost to the State:

(1) Increase construction manpower.

(2) Increase the number of working hours per shift, shifts per working days, working days per week, or the amount of construction equipment, or any combination of the above; and/or

(3) Reschedule activities to achieve maximum practical concurrence.

6.2.8 Adjustment of Contract Completion Date

a. The Contract completion dates will not be adjusted except under the specific and limited conditions set forth in the Contract Documents.. In the event that the Contractor requests an extension of any Contract completion date, the Contractor shall furnish a justification of such extension and provide any and all supporting evidence that DPMC requires to evaluate the Contractor's request. The DPMC shall either approve, in whole or in part, or reject the Contractor's request and will advise the Contractor in writing of its decision. If the DPMC finds that the Contractor is entitled to any extension of any Contract completion date under the provisions of this Contract, the determination as to the total number of calendar days extension permitted shall be based upon the currently approved Project CPM schedule and on all data relevant to the extension request. Such data will be included in the next updating of the CPM schedule.

b. The Contractor acknowledges and agrees that the evaluation of Project delays and determinations regarding Project time extension will be based upon the Project CPM schedule and the following criteria:

(1) Float time shown on the Project CPM schedule is not for the exclusive use of either the Contractor or DPMC. It is agreed that float time is available for use by all performing Work on the Project, including the Contractor, other contractors, subcontractor, lower tier subcontractors,

and suppliers to facilitate the effective use of available resources and to minimize the impact of problems of Change Orders which may arise The Contractor specifically agrees that float time during construction. may be used by DPMC or its representatives or consultants in conjunction with the review activities or to resolve Project problems. The Contractor agrees that there will be no basis for a Project time extension as a result of any Project problem, Change Order or delay which only results in the loss of available positive float on the Project CPM schedule. The Contractor further agrees that there will be no basis for a claim for cost escalation for any activity which is completed on or before its initially required late end date as shown on the initial approved Project CPM schedule, regardless of the justifiability or any delaying factors which might have resulted in the elimination of float which was originally available for the activity. If the Contractor refuses to perform work that is available to it, the DPMC may consider, the Contractor to be in breach of the Contract, regardless of the float shown to be available for the Work. In such instances, the DPMC may, without prejudice to any other right or remedy, declare the Contractor to be in default and terminate the employment of the Contractor pursuant to Article 12 of the General Conditions.

(2) The Contractor agrees that no time extension will be granted for time lost due to normal seasonal weather conditions. In order to qualify for consideration for a time extension due to adverse weather conditions, it must be shown by clear and convincing evidence that the weather conditions during a given quarterly period (summer, fall, winter, spring) were more severe than the previous five-year (5) average for the Project geographical area, and that these weather conditions critically impacted the final Project completion date by delaying the performance of work on the main Project critical path. If abnormal weather losses can be shown to have affected the Project critical path, a non-compensable time extension will be considered for that portion of the proven weather-related delays, which exceeded normal weather losses that should have been anticipated for the quarterly period in question.

(3) No time extensions will be considered for any weather conditions that do not affect work on the Project critical path as set forth on the current Project CPM schedule. The Contractor agrees that there will be no basis for a claim for any additional compensation resulting from any time extension issued for weather-related delays.

(4) In order for a given cause (i.e., delay, Change Order, etc.) to be considered as a basis for a total Project time extension, it must meet both of the following criteria:

(a) It must be totally beyond the control of the Contractor and due to no direct or indirect fault of the Contractor; and

(b) It must result in a direct delay to work on the main Project critical path.

(5) The Contractor acknowledges and agrees that actual delays to activities that, according to the Project CPM schedule, do not directly affect the main Project critical path and do not have any effect on the Contract completion date or dates, will not be the basis for a change therein.

(6) Concurrent delays are defined as two or more delays or areas of work slippage that are totally independent of one another and which, if considered individually, would each affect the final Project completion date according to the Project CPM schedule. Where the CPM consultant determines that concurrent delays exist, the Contractor acknowledges and agrees that the following criteria will be used to evaluate time extension:

- If the current Project CPM schedule shows two (2) or more (a) concurrent delays, with one analyzed to be the responsibility of DPMC and the other analyzed to be the responsibility of the Contractor, a non-compensable time extension will be considered only if the excusable delay affects the main Project critical path and this delay is shown to be a greater amount than the other concurrent delays when the impacts of the concurrent delays are independently considered. In this event, a compensable time extension will be considered only for that portion of time by which the excusable delay exceeds all concurrent non-DPMC caused delays. For example, if an excusable impact delays the Project by one-hundred (100) calendar days and concurrent contract-caused slippage independently delays the final completion date by ninety (90) calendar days, a time extension will only be considered for a maximum of ten (10) calendar days, provided the excusable delay is on the project critical path.
- (b) If the CPM schedule shows concurrent delays with some excusable delays and some the fault of the Contractor, and if the Contractor-caused delays are analyzed to be the main determining impact to the main Project critical path, then there will be no basis for a total Project time extension regardless of the nature of the concurrent excusable delays. A concurrent time extension may, however, be considered for that portion of the total Project slippage which is shown on the CPM schedule to be totally attributable to excusable delays.
- (c) If a time extension request is being made for concurrent delays which did not affect the Project critical path, this must be clearly stated in the Contractor's time extension request and all CPM activities which are claimed to have been affected by the cited delay must be specifically identified with all applicable impact dates.

6.3 CONSTRUCTION PROGRESS SCHEDULING PROVIDED BY THE CONTRACTOR

6.3.1 The Project shall be completed within the specified number of calendar days from the effective date of the Notice to Proceed.

6.3.2 The Contractor shall be responsible for preparing and furnishing to the DPMC through the Architect/Engineer before the first Contract requisition date, but in no event later than 30 (thirty) days after the effective date of the Notice to Proceed, a coordinated combined progress schedule that incorporates the progress schedules of the Contractors and all Subcontractors engaged on the Project. The schedule shall be in the form of a network diagram or other recognized graphic critical path progress schedule format that indicates, among other things, predecessor and successor activities, and major and intermediate milestones, in sufficient detail to satisfy the DPMC. (See also section 6.3.4 below.) The Contractor's initial invoice will not be processed by the DPMC until and unless such a single coordinated progress schedule has been submitted to and approved by the DPMC. Thereafter, the Contractor shall submit an updated coordinated progress schedule on a monthly basis. Receipt and approval of the updates will be a mandatory condition to payment.

6.3.3 Once each month, or more often if required by the DPMC, the Contractor shall meet with the Architect/Engineer and the DPMC representative to gather the information necessary for the Contractor's preparation of the revised/updated computer generated scheduling reports.

6.3.4 The progress schedule, based upon the logic and time estimates, shall indicate in suitable detail for display, all significant features of the Work of the Contractor and each Subcontractor, including but not limited to, the placing of orders, manufacturing durations, anticipated delivery dates for critical and long-lead items, submissions and approvals of shop drawings, construction activities, all work activities to be performed by the Contractor and its Subcontractors, the beginning and time duration thereof, and the dates of all milestones, substantial and final completion of the various elements of the Work, including punch list and close-out. Reports shall be in booklets, indexed and separated as categorized below. Each activity listed on the Schedule shall include, as a minimum, the following:

- a. The activity description;
- b. The trade (A/E, Owner, GC, Electrical, Plumbing, HVAC);
- c. The duration in calendar days;
- d. The Early Start date;
- e. The Late Start Date;
- f. The Early Finish date;
- g. The Late Finish date;
- h. The Total Float

6.3.5 The Contractor agrees that no time extension will be granted for time lost due to normal seasonal weather conditions. In order to qualify for consideration for a time extension due to adverse weather conditions, it must be shown by clear and convincing evidence that the weather conditions during a given quarterly period (summer, fall, winter, spring) were more severe than the previous five-year (5) average for the Project geographical area, and that these weather conditions critically impacted the final Project completion date by delaying the performance of work. If abnormal weather losses can be shown to have impacted the Project completion date, a non-compensable time extension will be considered for that portion of the proven weather-related delays, which exceeded normal weather losses that should have been anticipated for the quarterly period in question.

6.3.6 Immediately upon approval by DPMC, the Contractor shall prepare and distribute four copies of the progress schedule to the DPMC plus two copies to the Architect/Engineer. Each monthly updated coordinated schedule shall be signed and dated by the Contractor.

6.3.7 The Contractor shall furnish sufficient labor and construction plant and equipment to ensure the execution of the Work in accordance with the approved progress schedule. If any updated completion time or date for any activity does not conform to the durations or milestones shown in the approved progress schedule, the sequence of activities and/or the time for performance of activities shall be updated on the progress schedule to be approved by the DPMC and cured by the Contractor by any means, including performing concurrent operations, additional manpower, additional shifts, and overtime. No additional charges to the State will be allowed the Contractor for overtime, additional manpower, equipment, additional shifts, etc. (except as may be provided elsewhere in the Contract), if such expediting procedures or measures are necessary to meet the Contract completion date.

6.3.8 The progress schedule shall show:

a. Recommended Changes in activity sequencing;

b. Changes in activity duration for activities not started or partially completed, where agreed upon;

c. The effect on the network of the modifications (activity duration, Predecessors and Successors);

d. Changes for the purposes of regaining lost time or improving progress, and;

e. Changes to milestones, due dates, and the overall Contract completion date, which have been agreed upon by the DPMC's project manager since the last revision of the progress schedule.

6.3.9 The progress schedule shall accurately reflect the manner in which the Contractor intends to proceed with the Project and shall immediately incorporate and reflect the impact of all delays and change orders. All changes made to the schedule shall be subject to approval by the DPMC.

6.3.10 The DPMC will not authorize or approve any claims for additional payment or extension of time for completion of the Work, or any other concession because of any alleged misinterpretation or misunderstanding on the Contractor's part of the Project schedule, the Contractor's failure to attend the pre-bid conference, because of any failure on the Contractor's part to become fully acquainted with all conditions relating to the Project schedule and the manner in which it will be used on the Project, or because of any other failure by the Contractor to properly participate in the development of a progress schedule or to perform the Contract in accordance with the progress schedule.

ARTICLE 7 - TIME OF COMPLETION

7.1 CONTRACT DURATION/NOTICE TO PROCEED

7.1.1 Contract duration shall commence on the effective date set forth on the written Notice to Proceed. The Notice to Proceed will be issued by the DPMC after the DPMC's receipt and acceptance of properly executed Contract Documents, including performance and payment bonds, proof of insurance and permit technical information submitted by the Contractor and/or Subcontractors. The Contractor shall not be entitled to delay, disruption, acceleration or any other claims arising from a deferred issuance of the Notice to Proceed.

7.1.2 The Contractor shall perform no work at the Contract Site prior to the issuance of the Notice to Proceed.

7.2 SUBSTANTIAL COMPLETION

7.2.1 At the request of the Contractor, the Architect/Engineer or the DPMC, the Contractor and the DPMC representative may make a joint inspection of the Work for the purpose of determining if the Work is substantially completed in accordance with the definition provided in Article 1. If DPMC, in its sole discretion, finds that the Work is substantially complete, then the DPMC will issue a written Notice of Substantial Completion for Beneficial Use. Such Notice shall in no way relieve the Contractor of any contractual obligation(s) or relieve the Contractor from responsibility to promptly complete all remaining Contract Work including, but not limited to, punch list items.

7.2.2 The standard guarantee period for equipment, workmanship and materials shall commence on the date DPMC issues the Notification of Substantial Completion for Beneficial Use, or from the time of completion and acceptance of equipment, work or materials in question, whichever is later.

7.2.3 In the event that the Project is completed in phases or stages, and/or in the event that the DPMC takes possession of any part of the Work pursuant to Section 7.4 of these General Conditions, no part of the Project shall be deemed substantially complete for purposes of the New Jersey Statute of Repose, N.J.S.A. 2A:14-1.1, prior to the issuance of a formal Notice of Substantial Completion for Beneficial Use for the all of the Work.

7.3 FINAL COMPLETION

7.3.1 Final completion of the Contract shall occur when:

a. The DPMC and the Architect/Engineer have determined that the punch list has been completed;

b. The Contractor has complied with the Contract Document's closeout requirements;

c. The Contractor has submitted all Contract deliverables as required by the Contract Documents including but not limited to the following: "as-built"

documents, operating and maintenance manuals, attic stock, parts lists, repair source lists, training and certificates; and

d. The Contractor has submitted all warranties, guarantees and/or maintenance bonds required under the Contract.

7.4 PARTIAL OCCUPANCY FOR USE

7.4.1 Use and possession prior to completion: The DPMC shall have the right to take possession or use of any completed or partially completed part of the Project. Said possession or use shall not be deemed acceptance of the Work performed on the Project.

7.4.2 Prior to such possession or use, the DPMC shall furnish the Contractor with an itemized list of Work remaining to be performed or corrected on such portions of the Project that are to be possessed or used by the State. Failure by the DPMC to list any item of work shall not be deemed an acceptance of any Work under the Contract.

7.4.3 The Contractor shall not be entitled to recovery of money damages for any delays, disruptions or inefficiencies caused by such partial occupancy.

7.5 DELAY, DISRUPTION AND INTERFERENCE

7.5.1 Delay - Time Extension. If the Contractor's work is delayed, disrupted or interfered with by act, neglect or default of any party, including the State, the Architect/Engineer, or by strikes, lockouts, fire, unusual delay by common carriers, natural disasters, or by any cause for which the Contractor is not responsible; then for all such delays and suspensions, the Contractor shall be allowed one (1) calendar day addition to the time herein stated for each and every calendar day of such delay so caused in the completion of the Work as specified above, the same to be determined by the DPMC. No such extension shall be granted for any delay unless, within ten (10) calendar days after the beginning of such delay, a written request for additional time shall be filed with the DPMC.

7.5.2 Contractor's Damages for Delay, Disruption or Interference

The Contractor shall not be entitled to recovery of money damages from the DPMC caused by delay, disruption or interference with the Contractor's Work except as expressly provided under section 7.5.2 of these General Conditions paragraph. The Contractor expressly agrees that the Contractor's remedy for delay, disruption of interference shall be limited to an extension of time only and that there shall be no recovery of money damages by the Contractor for any delay, disruption or interference with the Contractor's work attributable to any cause whatsoever (other than the State's negligence, bad faith, active interference or other tortuous conduct). The Contractor expressly agrees that it shall not be entitled to recover damages due to delay, disruption or interference caused by any of the following:

a. Delayed execution of the contract or any of the causes referenced in paragraph 7.5.2;

b. Any act or omission by any party other than the State, including, but not limited to, the Architect-Engineer, any other Contractor or Subcontractor, any

CPM or other consultant retained by the State, any construction manager retained by the State, any agency or instrumentality of the federal government or of any local governmental entity or any utility (e.g., gas, electric, telephone, cable);

c. Any act or omission of any agency or instrumentality of the State , other than the DPMC, including, without limitation, the Department of Environmental Protection and the Department of Community Affairs;

d. Weather;

e. Subsurface conditions of any type including, without limitation rock and underground utilities, whether or not such conditions were reasonably ascertainable to the Contractor at the time of bidding;

f. Use of all or any portion the Project premises prior to completion of the Work to the extent that such use is permitted under the terms of the Contract;

g. Delay in obtaining any permit or approval;

h. Delay caused by the issuance of any court order, injunction or restraining order;

i. Any delay which does not entitle the Contractor to an extension of the Contract Completion Time under Section 6.2.8 of these General Conditions; or

j. Delay attributable to any other cause, other than a cause for which the State is legally restricted from enforcing a contractual "no damage for delay" clause under N.J.S.A. 2A:58B-3 or any other provision of law restricting or barring the enforcement of such clauses.

In interpreting this provision, the negligence or other wrongful conduct of others, including, without limitation, the Architect/Engineer, the CPM consultant, any construction management firm and any other firm or person retained by the State shall not be imputed to the State. Further, to the extent that the Contractor is entitled to recover monetary damages for delay under this Contract, such recovery shall be limited to actual direct costs incurred on account of the delay, and shall not include profit or other markup on such costs, home office overhead calculated under the Eichleay formula or any other kind of consequential or indirect cost or damage, including but not limited to any alleged cost or damage under the total cost method, the modified total cost method, or productivity factors (costs for inefficiency based on industry productivity factors such as those provided by the Mechanical Contractors Association of America (MCAA) Factors Affecting Labor Productivity).

7.5.3 In the event of the failure of the Contractor to complete its work within the time stated in its Contract, the Contractor shall be liable to the State in the sum as set forth as liquidated damages in the Contract, for each and every calendar day that the Contractor fails to attain contract completion of the work. This sum shall be treated as liquidated damages to compensate for the loss to the State of the use of premises in a completed state of construction, alteration or repair, and for added administrative and inspection costs to the State on account of the delay; provided, however, that the said liquidated damages shall be in addition to other compensatory or consequential losses or damages

that the State may incur by reason of such delay, such as, but not limited to, added costs of the Project and the cost of furnishing temporary services, if any. Any such sums for which the Contractor is liable may be deducted by the State from any moneys due or to become due to the Contractor.

7.5.4 It is hereby understood and mutually agreed by and between the Contractor and the State that the start date in the Notice to Proceed, the dates of all required intermediate milestones, and the times for substantial and final completion, as specified in the Contract Documents, are essential conditions of this Contract.

7.5.5 The Contractor agrees that said work shall be executed diligently, at such rate of progress as will ensure full completion of the Work within the time specified. It is expressly understood and agreed, by and between the Contractor and the State, that the time for the completion of the Work herein is a reasonable time, taking into consideration the average climactic range and usual industry conditions prevailing in this locality. If the said Contractor shall neglect, fail or refuse to complete the Work within the time herein specified, or any proper extension thereof granted by the DPMC, then the Contractor does hereby agree, as a part of the consideration for the awarding of its Contract, to pay the State the amount specified in section 7.5.3 above, as liquidated damages for loss of use of the Project as hereinafter set forth, for each and every calendar day that the Contractor may have exceeded the stipulated date in the Contract for substantially completing the Work.

7.5.6 It is further agreed that time is of the essence of each and every portion of this Contract and of the specifications wherein a definite and certain length of time is fixed for the performance of any act whatsoever; and where under the Contract an additional time is allowed for the completion of any Work, the new time limit fixed by such extension shall similarly be of the essence.

ARTICLE 8 - CLOSE-OUT

8.1 CLOSE-OUT PROCEDURES/FINAL PAYMENT

As part of the final completion procedures described in Article 7 and the requirements for payment as described in Article 9, the Contractor must complete all of the Close-out procedures as follows:

a. Submit the "as-built" record documents as described in Article 4;

b. Submit all operating and maintenance manuals, parts lists, repair source parts, and certificates as defined in 8.2 below;

c. Provide the necessary training for operating systems and equipment as defined in 8.3 below; and

d. Submit all guarantees as defined in 8.4 below.

8.2 OPERATIONS, EQUIPMENT AND MAINTENANCE MANUALS

8.2.1 The Contractor shall provide six (6) copies of all operating, equipment and maintenance manuals, and applicable warranties, as identified and described in the Contract Documents. The operating, equipment and maintenance manuals and warranties, including contact personnel, addresses and telephone numbers, must include a complete description of all systems and equipment and the method of operating and maintaining the equipment. These manuals must be submitted to the Architect/Engineer for review and approval at the earliest date possible following substantial completion, but in all cases prior to final acceptance. Included within the manuals shall be a list of names, addresses and telephone numbers of all the Subcontractors involved in the installations and of firms capable of performing services for each mechanical item.

8.2.2 As a pre-condition to the Final acceptance of a facility for beneficial use, the Contractor shall provide a "throw-away" copy of operations and maintenance manuals to allow the Using Agency's staff to operate the equipment prior to receiving the hard bound copies required by this Contract.

8.3 TRAINING

The Contractor shall provide formal instruction for DPMC-designated personnel, addressing the operation and maintenance of the facilities and all installed equipment for each operating system or major item of equipment or as otherwise specified. The operations and maintenance manuals shall be used as training materials. Unless otherwise accepted by the DPMC, training course format shall be split equally between classroom instruction and field exercise. All classroom instruction may be videotaped by the DPMC. Classroom instruction may be supported by professionally made videotapes. If used, a copy of each professional video that was utilized shall be provided to the DPMC at no cost for future training and reference.

8.4 GUARANTEE

8.4.1 The issuance of a final certificate for payment and/or partial or complete occupancy of the premises shall not be deemed an acceptance of Work not completed in accordance with the Contract Documents. The issuance of a final certificate for payment and/or partial or complete occupancy of the premises shall not relieve the Contractor or its surety of liability with respect to any express or implied warranties or responsibility for faulty materials or workmanship.

8.4.2 The Contractor shall guarantee and warrant, in writing, the Work performed and all materials furnished under this Contract against defects in materials and/or workmanship The Contractor shall be responsible for the value or repair of any damage to other Work or to the building premises resulting from the performance of the Contract.

8.4.3 The Contractor is responsible for the above-stated obligations for a period of one (1) year from the date established in 7.2.2 above. All guarantees, including bonds and registrations, required by the Contract Documents shall be in writing and delivered to the DPMC with submission of the invoice for final payment.

8.4.4 The Contractor shall, at its own expense and without cost to the State, promptly after receipt of written notice thereof, make good any defects in materials or workmanship which may develop during stipulated guarantee periods, as well as any damage to other Work caused by such defects or by repairs. Any other defects in materials or workmanship not discovered during the guarantee period shall be repaired and/or replaced at the Contractor's expense, and such shall be completed within a reasonable time after written notice is given to the Contractor.

8.4.5 Pursuant to the Contract Documents, certain permanent equipment, including elevators and HVAC systems, will have to be activated during construction of the Project to support construction operations. Despite any early activation during the construction of the Project, any and all equipment warranties must extend for the time periods required in the Contract Documents, starting at the date set forth in paragraph 7.2.2.

8.4.5 It is expressly acknowledged and agreed that the express and implied warranties and guarantees to which the State is entitled as well as all warranty and guarantee bonds issued by any surety, shall be in addition to and not in lieu of the State's right to seek recourse against the Contractor and the Contractor's surety for defective work.

ARTICLE 9 - PAYMENTS

9.1 INVOICES

9.1.1 Requests for payment under the Contract for materials delivered or services rendered require the proper completion and submittal of specific forms including, but not limited to, the following:

- a. DPMC Form 11/AR50-1 DPMC Invoice;
- b. DPMC Form 11-2 Monthly Estimate for Payment to Contractor;
- c. DPMC Form 11-2a Certification of Prime Contractor;
- d. DPMC Form 11-2b Certification of Subcontractor;
- e. Copies of Subcontractor(s) invoices;
- d. DPMC Form 11-3 Prime Contractors Summary of Stored Materials;

e. DPMC Form 11-3A - Agreement and Bill of Sale Certification for Stored Materials;

- f. Consent of Surety forms;
- g. Certified Payroll Records;
- h. Updated project schedule

i. Any other information or documentation required by other provisions of the Contract documents.

9.1.3 The Contractor shall submit the completed request for payment on a monthly basis for all properly completed billable work to the DPMC Project representative and at the address identified at the pre-construction conference.

9.1.4 One (1) original and one (1) copy of the request for payment packets shall be prepared and submitted unless otherwise specified.

9.1.2 No request for payment shall be deemed to be formally submitted and received for payment until all dollar amounts and completion percentages for each line item in the invoice has been determined and agreed upon by the State and the Contractor.

9.1.5 For the purpose of the State's Prompt Payment Act (<u>N.J.S.A.</u> 2A:30A-1 et seq.):

a. A proper invoice will be deemed to have been received by the owner when it is received by the person or entity designated by the State to review and sign the invoice on the State's behalf at the address designated in the pre-construction conference for receipt of invoices. Receipt of an invoice by such person or entity shall commence the running of the 20-day period for formal approval and certification as provided under N.J.S.A. 2A:30A-2(a);

b. The "billing date", as the term is used in N.J.S.A. 2A:30A-2, shall be the earlier of the date upon which an invoice for payment is approved for payment or twenty (20) days after the invoice is received, unless within such 20-day period

the invoice is found to be incomplete or otherwise unacceptable and returned to the contractor, with a written explanation of deficiencies;

c. In the event that an invoice is found to be deficient and returned to the contractor, the "billing date" shall be calculated from the date that a corrected invoice is received.

d. Payment shall be considered to have been made on the date on which a check for such payment is dated;

e. Payment terms (e.g., "net 20") offered by the contractor shall not govern the State's obligation to make payment;

f. The following periods of time will not be included in the calculation of the due date of any contractor invoice:

(1) Any time elapsed between receipt of an improper invoice and its return to the contractor, not to exceed twenty (20) calendar days; or

(2) Any time elapsed between the State's return of an improper invoice to the contractor and the State's receipt of a corrected invoice.

9.1.6 The provisions of this Article 9 shall not govern the State's payment obligations nor shall they supersede or modify any other contractual provision allowing the withholding of monies from the contractor to the extent that the contractor has not performed in accordance with the provisions of the contract. Nor shall this Article 9 govern the State's payment obligations nor supersede or modify any other contractual provision governing contractor claims for additional compensation beyond the base contract price and approved change orders.

9.2 INTEREST

9.2.1 Interest shall be payable on amounts due the contractor if not paid within thirty (30) calendar days after the billing date specified in the above subparagraph 9.1.5(b), as provided under the State's Prompt Payment of Contractors and Subcontractors Act (N.J.S.A. 2A:30A-01, et seq.) Interest on amounts due shall be payable to the contractor for the period beginning on the day after the required payment date and ending on the date on which the check for payment is drawn.

9.2.2 Interest may be paid by separate payment to the contractor, but shall be paid within thirty (30) calendar days of payment of the principal amount of the approved invoice.

9.2.3 Nothing in this Article 9 shall be construed as entitling the Contractor to payment of interest on any sum withheld by the State for any reason permitted under the contract or applicable law, or on any claim for additional compensation, over and above sums due under the base contract or approved change orders.

9.3 SCHEDULE OF VALUES AND FINAL PAYMENT

9.3.1 Unless otherwise directed, the Contractor shall furnish a schedule of amounts for Contract payments (Unit Schedule Breakdown,) of the total Contract price, showing the amount included therein for each principal category of the Work and for each Contractor

and Subcontractor, in such detail as requested, to provide a basis for determining progress payments. The schedule, as approved, shall be used only as a basis for the Contractor's estimates for progress payments, and approval by the DPMC does not constitute acceptance of the allocability and allowability of costs to a specific element of Work. The Contractor is cautioned that no payment requests shall be approved until the Unit Schedule Breakdown has been approved in writing by the DPMC.

9.3.2 The State will make progress payments monthly as the Work proceeds based upon the Unit Schedule Breakdown.

9.3.2 All material and Work paid pursuant to progress payments shall thereupon become the sole property of the State. This provision shall not be construed as relieving the Contractor from the sole responsibility for the protection of all material and Work upon which payments have been made for the restoration of any damaged work, or as waiving the right of the State to require the fulfillment of all of the terms and conditions of the Contract.

9.3.3 Following completion and acceptance of all work, the amount due the Contractor under this Contract shall be paid only upon satisfactory completion, by the Contractor, of all Contract close-out requirements, completion of a State audit on all Contract values and payments, and after the Contractor has furnished the State with a release of claims against the State, arising by virtue of this Contract, other than claims in stated amounts as may be specifically excepted by the Contractor from the release.

9.3.4 If for any reason the Contractor refuses final payment, the Project may be closed out by the State by the processing of a Final Contract Acceptance certification. The lack of such certificate shall not toll the limitations period applicable to Contractor claims against the State.

9.3.5 In addition to other warranties required by provisions of the Contract and specifications, the Contractor warrants that title to all Work, materials and equipment covered by an application for payment will pass to the State free and clear of all liens, claims, security interests or encumbrances, either upon incorporation into the construction or upon receipt of payment to the Contractor, whichever occurs first,. This provision shall not be construed as relieving the Contractor from sole responsibility for the care and protection of materials and work upon which payments have been made, or for the restoration of any damaged work, or as a waiver by the State of its rights to require fulfillment of all terms of the Contract.

9.3.6 By recommending approval of any invoice, the Architect/Engineer shall not be deemed to represent that it has made exhaustive or continuous on-Site inspections to check the quality or quantity of the Work, or that it has reviewed the construction means, methods, techniques, sequences or procedures, or that it has made any examination to ascertain how and for what purpose the Contractor has used the moneys previously paid. The payment of an invoice does not constitute an acceptance of the Work. The State reserves the right to further inspect the Work and to withhold retainage and any additional funds required to pay for any corrective action for non-conforming work.

9.3.7 If any corporation licensed to do business in New Jersey shall be or become delinquent in the payment of taxes, assessments or fees due the State, unless under an

active appeal process or any final judgment in the State's favor against the Contractor, the DPMC may, in accordance with N.J.S.A. 54:49-19 or other applicable law withhold moneys due the said corporation for the purpose of assuring the payment to the State of such taxes, assessments, fees or judgment.

9.4 CERTIFICATION OF PAYMENTS TO SUBCONTRACTOR

Pursuant to N.J.S.A. 52:32-40, 41 and N.J.S.A. 2A:44-148; the Contractor shall submit a Certification of Prime Contractors form and a Certification of Subcontractor form for each Subcontractor identified in the Unit Schedule Breakdown, as part of the submission for each invoiced progress payment.

9.5 STORED MATERIALS

9.5.1 Unless specifically allowed in the Contract Documents, all materials and equipment must be delivered and installed or stored on the Site prior to payment for such material or equipment.

9.5.2 The DPMC may at its discretion allow payment for equipment stored off Site provided that the following has occurred:

- a. The DPMC has approved the Contractor's written request;
- b. The equipment has been properly stored in an approved location;
- c. The Contractor has established the Owner's title to the specific equipment;

d. The Contractor has provided sufficient proof of insurance for the materials, equipment and the storage facility;

e. The Contractor has submitted a release of liens on said stored equipment;

f. The Contractor has submitted a statement agreeing to assume all costs for storage of material and equipment off Site, including, if required by the DPMC, the cost of storing such material and equipment in a bonded warehouse; and

g. The Contractor furnishes the "Prime Contractor's Summary of Stored Materials" and "Agreement and Bill of Sale Certification for Stored Materials," forms respectively.

9.6 ALLOWANCES

9.6.1 The Contractor shall include in its bid all allowances as may be set forth in the Contract Documents. The Contractor shall purchase the "allowed materials" as directed by the DPMC on the basis of the lowest acceptable quote from at least three competitive offers or as a negotiated cost subject to DPMC approval. If the actual cost of the "allowed materials" is more or less than the stipulated allowance, the Contract price may be adjusted accordingly. The adjustment in Contract price shall be made on the basis of the actual purchase cost without additional charges for overhead, profit, bond premium or any other incidental expenses. The cost of installation of the "allowed materials," unless

otherwise specified, is to be included as the responsibility of the Contractor in whose Contract the allowance is included, and the Contractor installing such "allowed materials" shall not be entitled to additional payment for such installation.

9.6.2 Unless otherwise provided in the Contract Documents:

a. These allowances shall cover the Contractor's true costs, including credit for any trade discount, of the materials and equipment required by the allowance, delivered at the Site, including all applicable taxes;

b. The Contractor's costs for unloading and handling, labor, installation costs, overhead, profit and other expenses reasonably required in connection with such allowance items shall be included in the Contract sum and not as part of the allowances.

9.7 RETAINAGE

9.7.1 In making progress payments for Contract work completed, the State will retain ten percent (10%) of the approved invoice amount until final acceptance and completion of all work covered by the Contract.

9.7.2 The Contractor may, after 50% (fifty percent) of the Contract work is in place, and if the Work is proceeding on schedule, apply for a reduction in the amount retained by the State for the duration of the Contract. Such application must be in writing and accompanied by documentation granting formal consent of surety to the reduction in retainage request. If the DPMC determines that the Contractor's performance has been satisfactory and that the reduction is warranted and appropriate, the State may, with the next progress payment, release any portion of the accumulated retainage in excess of five percent (5%) of the Work in place and retain an amount equal to five percent (5%) of the Work in place for the duration of the Contract. If progress of the Work is not maintained in accordance with the approved schedule, the DPMC may elect to re-institute retainage of ten percent (10%) of the Work in place for the duration of the Contract.

9.7.3 Withholding Payment for Non-Delivery of Data:

a. If technical data such as "as-built" drawings, reports, spare parts lists, repair parts lists, or instruction books (including additional and maintenance manuals), or any part thereof, are not delivered within the time specified by this Contract or are deficient upon delivery, the DPMC has the discretion to withhold from each invoice a percentage (in addition to any other retainage required by the Contract) of the Contract price in accordance with the following table:

When total contract price is: Percentage to be withheld is:

Less than \$250,000.	10%
\$250,000.01 through \$1,000,000	5.0%
Over \$1,000,000	2.0%

b. The withholding of any sums pursuant to this article shall not be construed as, or constitute in any manner, a waiver by the State of the Contractor's obligation to furnish the data required under this Contract. In the event the Contractor fails to furnish these items, the State shall have those rights and remedies provided by law and pursuant to this Contract, in addition to, and not in lieu of, the sums withheld in accordance with this article.

9.8 MISCELLANEOUS

9.8.1 Disputes regarding nonpayment of a Contractor's invoice under this Article 9 may be submitted to non-binding Alternative Dispute Resolution (ADR) upon mutual agreement of the State and the Contractor. In such event, the State and the Contractor shall share equally the fees and expenses of the selected mediator, arbitrator, umpire or other ADR neutral. Provided, however, that nothing herein shall be construed, in whole or in part, as a waiver, release or modification of the provisions of the New Jersey Contractual Act, <u>N.J.S.A.</u> 59:13-1, et seq., which governs claims against the DPMC.

9.8.2 A Contractor not paid sums due under an approved invoice within thirty (30) days of the billing date may suspend performance without penalty for breach of contract, but only after providing the State with seven (7) days written notice of non-payment, and only in the event that the State fails to furnish the Contractor, within that seven-day period, a written statement of the amount withheld and the reasons for the withholding. Nothing herein shall be construed to excuse the Contractor's nonperformance, or to limit the State's rights and remedies relating to such non-performance, with regard to any monies withheld from the Contractor upon the proper notice provided under this Article 9, or with regard to any Contractor claim disputed by the DPMC.

ARTICLE 10 - CHANGES IN THE WORK

10.1 CHANGES IN THE WORK

10.1.1 The DPMC may at any time, issue a written Change Order which shall direct a change in the Work within the general scope of the Contract, including, but not limited to, changes:

- a. In the plans and/or specifications;
- b. In the method or manner of performance of the Work;

c. In the State-furnished facilities, equipment, materials, services, or site; or directing acceleration in the performance of the Work; and/or

d. In the time for the completion of the Work.

10.1.2 Change Orders

10.1.2.1 The Contractor agrees to prepare and submit, within ten (10) calendar days of encountering any conditions it considers a change, or upon receiving official notice of a proposed change or written direction to proceed with a change, a current DPMC form entitled "Contractor Change Order Request," to the DPMC. The Contractor shall submit an original of the form. Failure to submit a timely form may be grounds for rejection of the request for Change Order, at the DPMC's discretion.

10.1.2.2 All requests for Contract time extensions must be submitted in accordance with the requirements set forth in Articles 6 and 7, accompanied by copies of the current approved progress schedule and copies of a proposed progress schedule detailing the incorporation of the changed work and the effects of such incorporation on progress. Failure to provide all required information shall be grounds for rejection of the request.

10.1.2.3 DPMC will only consider a contract duration extension Change Order request arising from changes in the Work, if that change is proven by the Contractor to have caused a delay in the completion of the Project. When the Contract duration is increased as a result of a change, the resulting change in Contract amount will include the costs of extended performance, computed in accordance with the terms of this Section, and no further consideration of such costs arising from the specific modification will be given.

10.1.2.4 Every Change Order request submitted by the Contractor shall furnish a price breakdown, which shall cover all work involved in the change whether such work was deleted, added or changed and shall be in sufficient detail to permit an analysis of all material, labor, equipment, subcontract, overhead costs and profit. Any amount proposed for subcontracts shall be supported by an equally detailed breakdown. In addition, if the request includes a time extension, a justification (see section 10.1.4.) shall also be furnished. The request, together with the price breakdown and time extension justification, shall be furnished by the date specified by the DPMC.

10.1.2.5 The following rates shall apply in computing overhead (indirect costs) and profit for Change Orders that do not exceed \$25,000. The percentages shall be applicable for deleted work as well as additional work. When a change consists of both added and

deleted work, the applicable percentages shall be applied to the net cost or credit. In any event, the percentages shall not exceed the following:

a. Overhead will be the sum of:

(1) fifteen percent (15%) of direct labor costs. NOTE: For the purpose of this article, the term "direct labor" shall include all foremen (identified by name and not included in the Project as the full-time superintendent or full time foreman as required elsewhere in the contract documents), equipment operators and skilled, semi-skilled and common laborers directly assigned to the specified operation. The term "direct labor costs" shall consist of the Contract or actual payroll rate of wage per hour and fringe benefits paid for each and every hour that such employees are actually engaged in the performance of the Work.

(2) fifteen percent (15%) of direct material costs. NOTE: For the purpose of this article, the term "direct material costs" shall consist of the actual costs of the materials including applicable tax and transportation charges.

b. For rented equipment, an hourly rental rate will be used which will be determined based upon the monthly rental rates in the current edition of the Rental Rate Blue Book for Construction Equipment (Rental Book) and dividing it by 176. An allowance will be made for operating costs for each and every hour the equipment is actually operating in accordance with the rates listed in the Rental Book. The Contractor will be allowed only 65% (sixty-five percent) of the rental rate on Contractor-owned equipment.

c. Bond premiums and payroll taxes, if applicable, will be allowed at actual cost. The Contractor shall submit from the surety to DPMC a letter for the bond premiums.

d. The Contractor's profit on Subcontractor's work will be six percent (6%) of the Subcontractor's costs. Subcontractor indirect costs will be computed in the same manner as for the Contractor. The Contractor agrees to incorporate this article in each of its subcontracts. NOTE: When more than one tier of Subcontractor exists, for the purpose of markups, they shall be treated as one Subcontractor.

e. A profit of six percent (6%), where profit is allowable by the terms of the applicable Contract provision, shall be added to the Contractor's total cost. Indirect costs shall not be duplicated in direct costs.

10.1.2.6 For Change Orders in excess of \$25,000 the maximum allowable percentages of 15% overhead and 6% profit applies unless negotiated lower based upon the nature, extent and complexity of the Work involved.

10.1.2.7 The DPMC, in order to avoid delays in the progress of work or when in the best interests of the State, has the discretion to direct the Contractor, in writing, to proceed with work claimed by the Contractor to be extra work , and/or to accelerate its work without a prior agreement on entitlement or costs. Such direction shall be in the form of a Letter of Direction. The Contractor may submit a claim for evaluation by DPMC, for costs or for time on account of such work and/or acceleration on the form entitled "Contractor Change Order Request," completed in sufficient detail and in accordance with this article within ten (10) calendar days after receipt of the Letter of Direction. Nothing in this article shall excuse the Contractor from proceeding with the Work identified in the Letter of Direction and all other Contract Work. Issuance of a Letter of Direction under this article shall not be intended nor construed as an admission or acknowledgment by the State that the Contractor is entitled to additional compensation and/or time on account of such Work and/or acceleration.

10.2 ACCELERATION

The DPMC may order and direct the Contractor to accelerate its Work at any location(s) by increasing its forces, working overtime and/or working on Saturdays, Sundays, and holidays. If acceleration is required by the DPMC, and not due to any delays on the part of the Contractor, the Contractor will be reimbursed for additional costs.

ARTICLE 11 - CLAIMS AND DISPUTES

11.1 CONTRACTOR CLAIMS

11.1.1 Any claims made by a Contractor against the DPMC for damages, extra costs or any other claim made pursuant to the contract are governed by and subject to the New Jersey Contractual Liability Act, N.J.S.A. 59:13-1 et seq., as well as all the provisions in this Contract.

11.1.2 Upon presentation by the Contractor of a request in writing, the DPMC may review any decision or determination of the State or the Architect/Engineer as to any claim, dispute or any other matter in question relating to the execution or progress of the Work or the interpretation of the Contract Documents. Consistent with the intent of this Contract, the DPMC may schedule a conference for the purpose of settling or resolving such claims, disputes or other matters. Where such a conference is conducted, the Contractor and/or the Architect/Engineer shall be afforded the opportunity to be heard on the matter in question. Following review of the Contractor's request, the DPMC and the Contractor may settle or resolve the disputed matter, provided however that any such negotiations, conferences, settlement or resolution shall be subject to all requirements imposed by law, including where applicable, the New Jersey Contractual Liability Act (N.J.S.A. 59:13-1 et seq.). The DPMC's participation in any effort to negotiate, settle or resolve any such claim or dispute with the Contractor shall not operate to toll or extend the time limitations for notice or suit under the New Jersey Contractual Liability Act.

11.2 MUTUAL RIGHTS AND RESPONSIBILITIES OF ALL CONTRACTORS AND THE ARCHITECT/ENGINEER

11.2.1 Any Contractor or the Architect/Engineer which by its own acts, errors or omissions, damages or unnecessarily delays the Work or otherwise causes damage to the State, any other Contractor or the Architect/Engineer, shall be directly responsible to the aggrieved party or parties, for all costs and expenses incurred due to any such delays and/or damages whether by settlement, compromise or arbitration or judgment.

11.2.2 Any Contractor damaged by the actions of another Contractor or Architect/Engineer shall have a direct right to recovery against the party causing such damages, but shall not have a right to recover such damages against the State.

11.2.3 In addition, the party responsible for causing such damages agrees to defend, indemnify and save harmless the State from all such claims and damages. Nothing contained in this paragraph shall be construed to relieve the responsible party from any liability or damage sustained on account of such acts, errors or omissions.

11.2.4 The State shall not be held vicariously liable to any Contractor for any damages or extra costs caused by any acts or omissions by another party including but not limited to actions of the Architect/Engineer as specified in the above paragraph. The Contractor's exclusive remedy shall be against the party directly responsible for causing such damages or extra costs.

ARTICLE 12 - TERMINATION/SUSPENSION

12.1 SUSPENSION OF THE WORK / STOP WORK

12.1.1 If the Contractor fails to correct defective work or persistently fails to carry out the Work in accordance with the Contract Documents, or if the DPMC determines that it is in the best interest of the Project to do so, the DPMC may order the Contractor to stop the Work, or any portion thereof, until the cause for such order has been eliminated and the DPMC provides written notice to the Contractor that the stopped Work may resume.

12.1.2 The DPMC shall have the right to defer the beginning or to suspend the whole or any part of the Work herein contracted to be done whenever, in the opinion of the DPMC, it may be necessary or expedient for the State to do so.

12.2 TERMINATION FOR CAUSE

12.2.1 If the Contractor persistently or repeatedly refuses or fails to supply enough properly skilled workers or proper materials so as to avoid or eliminate delays in the orderly progress of the Work in accordance with the approved schedule; or if the Contractor fails to make prompt payment to any Subcontractor or for materials or labor; or persistently disregards laws, ordinances, rules, regulations or orders of any public authority having jurisdiction; or if the Contractor is guilty of a material breach of a provision of the Contract Documents or otherwise fails to carry out the Work in accordance with the Contract Documents, then the DPMC may, without prejudice to any other right or remedy, and after giving the Contractor and its surety three (3) working days written Notice to forthwith address such breach and default with diligence and promptness, terminate the employment of the Contractor by the issuance of a written Notice to that effect to the Contractor and its surety, should the Contractor fail to comply with the demands of the original above mentioned Three Day Notice.

12.2.2 Upon such termination, the DPMC may take possession of the Site and of all the materials, equipment, and tools on the Site and of any materials stored off Site paid for by DPMC, and may finish the Work by whatever method the DPMC may deem expedient. In such case, the Contractor shall not be entitled to receive any further payment until the Work is finished.

12.2.3 In the event of termination for default, the surety shall either complete the principal's work or finance the completion of the Work. The surety shall not have the right to do nothing. In the event of the surety's breach of its obligations to the State, the surety shall be subject to all available damages under the law, including but not limited to debarment and the penalties imposed by New Jersey's Consumer Fraud Act.

12.2.4 Within seven (7) calendar days following receipt of Notice of Termination by the surety, the surety shall submit in writing its intention to satisfy its bond obligation to the State as obligee, and to explain its plan to complete the Work, tender a completing Contractor or finance the completion of the Work.

12.2.5 If the surety elects to take over the Work and complete same or to tender a completing Contractor, it must furnish notice of its intent to do so in writing over the

signature of an authorized representative and such notice shall be served upon the DPMC within seven (7) calendar days after service upon the surety of the Notice of Termination. This document shall identify the Contractor to perform this work.

12.2.6 If the surety elects to satisfy its bond obligation by financing the completion of the Work, in lieu of taking over same, the surety and State shall enter into an agreement, within thirty (30) days of the termination Notice, setting forth the details of the payments to be made by the surety. All current obligations for labor and materials incurred and outstanding by the defaulting Contractor on this Project shall be paid by the surety without delay, subject to allowance of reasonable time to verify such claims by the surety.

12.2.7 If the surety fails to satisfy its bond obligations within the time frames established above, the DPMC may undertake the completion of the Project in any manner deemed appropriate. In that circumstance, the surety shall not be relieved of any of its payment and performance bond obligations.

12.2.8 If the unpaid balance of the Contract sum exceeds the cost of finishing the Work (including but not limited to liquidated damages for delays and all other remaining damages sustained by the State originating from such breach of Contract), such excess shall be paid to the Contractor. If such costs exceed the unpaid balance, the Contractor and its surety shall be obligated to pay the difference to the DPMC promptly upon receipt of billing from the State, and this obligation shall survive the termination of the Contract.

12.3 OWNER'S RIGHT TO COMPLETE THE WORK

12.3.1 Alternatively, should the Contractor fail or refuse to correct its breach and default after receiving the required notice as provided under Section 12.2 hereof, the DPMC, in lieu of terminating the Contractor's employment, may provide for the correction and completion of all remaining Work by other means, and deduct all costs associated with such correction and completion from any undisbursed balance of funds (including earned retainage) remaining under the Contract. Such deduction may be documented by issuance of one or more deductive change orders. DPMC's correction or completion of Work under this paragraph shall not operate to waive, release or diminish the liability of the Contractor and its surety to the State for any breach or default by the Contractor.

12.4 TERMINATION FOR CONVENIENCE

12.4.1 The DPMC may, at any time, terminate the Contract in whole or in any part for the DPMC's convenience and without cause when the DPMC in its sole discretion views termination to be in the public interest.

12.4.2 Upon receipt of an order of Termination for Convenience, the Contractor shall not proceed with any item of work which is not specified in the Order of Termination. The Contractor shall complete all items of work specified in the termination order. Such work shall include punch list items and all work necessary to ensure the safety of the public, to properly secure existing work already constructed or partially constructed and to secure the Project Site. This work so ordered shall be performed in accordance with the Contract Documents, and may include items of work not in the original Contract. The Work performed shall be considered substantially complete upon completion and

acceptance of all items of work specified in the Order, except punch list items. After completion of the punch list items and all documents required by the Contract, the Contract shall terminate upon issuance of a Final Certificate and payment. The DPMC reserves the right to declare in default a Contractor who fails to carry out the conditions set forth in an Order of Termination for Convenience.

12.4.3 When the DPMC orders termination of the Contract for Convenience, all completed items of work as of that date will be paid for at the Contract prices.

12.4.3.1Payment for partially completed work will be paid for at agreed prices.

12.4.3.2 Payment for new items, if any, will be made either at agreed prices or in accordance with Article 10.

12.4.3.3Materials obtained by the Contractor for the Work but which have not been incorporated therein may, at the option of the State, be purchased from the Contractor at actual cost delivered to a prescribed location, or otherwise disposed of as mutually agreed.

12.4.4 Within sixty (60) days of the effective termination date, the Contractor shall submit claims for additional costs actually incurred, not covered above or elsewhere in the Contract. Such claims may include reasonable mobilization costs, overhead expenses attributable to the Work performed, Subcontractor costs not otherwise paid for, actual idle labor costs if Work is stopped in advance of the termination date. The DPMC will not compensate the Contractor for costs prohibited under provisions of the Contract and/or anticipated profits on work not performed.

12.4.5 If the DPMC terminates the Contractor for cause as provided under Article 12.2 of the General Conditions, and if a court of law subsequently determines such termination for cause to have been undertaken without lawful justification, then such termination shall be deemed a termination for convenience governed by this Article 12.4. In that event, recovery by the Contractor and/or the Contractor's surety shall be limited to those costs which are recoverable following a termination for convenience under this Article 12.4.

ARTICLE 13 – OTHER REQUIREMENTS

13.1 PREVAILING WAGE

13.1.1 The Contractor shall comply with the New Jersey Prevailing Wage Act Laws of 1963, Chapter 150, (N.J.S.A. 34:11-56.25 et seq.) and all amendments thereto, and this act is hereby made a part of every Contract entered into on behalf of the State of New Jersey through the DPMC, except those Contracts which are not within the contemplation of the Act. Provisions of the Act include the following stipulations and requirements:

a. All workers employed in the performance of every Contract in which the Contract sum is in excess of \$2,000 and to which the DPMC is a party shall be paid not less than the prevailing wage rate as designated by the Commissioner, Division of Labor or his or her duly authorized representative.

(1) The Contractor performing public work for the DPMC and which is subject to the provisions of the Prevailing Wage Act, shall post the prevailing wage rates for each craft and classification involved as determined by the Commissioner, Division of Labor. This posting shall include the effective date of any changes thereof, and shall be displayed in prominent and easily accessible places at the Site of the Work or at such place or places as are used by the Contractor/Subcontractor to pay workers' wages.

(2) At the time of the bid due date, the Bidder and any Subcontractors identified by the Bidder must be registered in accordance with "The Public Works Contractor Registration Act" (N.J.S.A. 34:11-56.48 et seq.) All questions regarding registration shall be addressed to:

Contractor Registration Unit New Jersey Department of Labor Division of Wage & Hour Compliance P O Box 389 Trenton NJ 08625-0389 Telephone: 609-292-9464 FAX: 609-633-8591

b. In the event it is found that any worker, employed by any Contractor covered by any Contract in excess of \$2,000 for any public work to which the DPMC is a party, has been paid a rate of wages less than the prevailing wage required by such Contract, DPMC may terminate the Contractor's right to proceed with the Work, or such part of the Work as to which there has been failure to pay required wages, and may otherwise execute the Work to completion.

c. In the event that any Subcontractor retained by a Contractor on any Contract in excess of \$2,000 for any public work to which the DPMC is a party, has been paid a rate of wages less than the prevailing wage required by such Contract, DPMC may terminate the Contractor's right to proceed with the Work, or such part of the Work as to which there has been failure to pay required wages, and may

otherwise execute the Work to completion or may require that the Contractor immediately substitute a new Subcontractor at the costs set forth in the Contract.

d Nothing contained in the Prevailing Wage Act shall prohibit the payment of more than the prevailing wage rate to any worker employed on a Project.

e. The Contractor shall, as a condition of subcontract with any tier Subcontractor, require compliance with this section as a condition of Subcontract.

f. The State may audit the Contractor's conformance with the Prevailing Wage Act. If the result of such audit determines that the Contractor has not complied with the Prevailing Wage Act then such Contractor shall be responsible for the cost of this audit.

13.2 PATENTS

13.2.1 The Contractor shall hold and save the State and its officers, agents, servants, and employees harmless from liability of any nature or kind, including cost and expenses for or on account of any patented or non-patented design, devise, invention, process, article or appliance manufactured or used in the performance of the Contract, including its use by the State, unless otherwise specifically stipulated in the Contract Documents.

13.2.2 License and/or royalty fees for the use design, devise, invention, process, article or appliance which is authorized by the State must be reasonable, and paid to the holder of the patent or his or her authorized licensee directly by the State and not by or through the Contractor.

13.2.3 If the Contractor uses any design, devise, invention, process, article or appliance covered by letters, patent or copyright, it shall provide for such use by suitable agreement with the State of such patented or copyrighted design, device or material. It is mutually agreed and understood that, without exception, the Contract prices shall include all royalties or costs arising from the use of such design, devise, invention, process, article or appliance in any way involved in the Work.

13.2.4 The Contractor and/or its surety shall indemnify and save harmless the State from any and all claims for infringement by reason of the use of such patented or copyrighted devise, invention, process, article or appliance, or any trademark or copyright in connection with Work performed under this Contract, and shall defend and indemnify the State for any cost, expense or damage which it may be obliged to pay by reason of such infringement at any time during the execution of the Work or after the completion of the Work. This section shall survive the termination of the Contract.

13.3 RIGHT TO AUDIT

13.3.1 The State reserves the right to audit the records of the Contractor in connection with all matters related to its Contract. The Contractor agrees to maintain its records in accordance with "Generally Accepted Accounting Principles," for a period of not less than five (5) years after receipt of final payment. All charges must be supported by appropriate documentation, including, but not limited to canceled checks. All records

shall be made available to the New Jersey Office of the State Comptroller or other State audit agency upon request and at no cost to the State.

13.3.2 The Contractor shall maintain all documentation related to products, transactions or services under this contract for a period of five years from the date of final payment. Such records shall be made available to the New Jersey Office of the State Comptroller or other State audit agency upon request and at no cost to the State.

13.3.2 The Contractor shall develop, maintain and make available to the DPMC on request such schedule of quantities and costs, progress schedules, payrolls, reports, estimates, Change Orders, all original estimates, takeoffs and other bidding documents, all Subcontractor and supplier Contracts and changes, all records showing all costs and liabilities incurred or to be incurred in connection with the Project (including all Subcontractor and supplier costs), all payment records and all records showing all costs incurred in labor and personnel of any kind, records and other data as the State may request concerning work performed or to be performed under this Contract.

13.3.3 The Contractor acknowledges and agrees that no claim for payment which is premised to any degree upon actual costs of the Contractor shall be recognized or payable by the State except and to the extent that such actual costs are substantiated by records required to be maintained under these provisions.

13.3.4 The Contractor acknowledges and agrees that its obligation to establish, maintain and make available records and the State's right to audit as delineated herein shall extend to actual costs incurred by Subcontractors in performing work required under the Contract Documents. The Contractor shall require in each subcontract that the Subcontractor establish, maintain and make available to the State all records as defined and delineated herein, relating to all work performed under the Subcontractor including work performed by a sub-Subcontractor.

13.4 INSURANCE

13.4.1 Insurance To Be Carried By The Contractor:

The Contractor shall obtain and maintain, at its expense and for the duration of the contract, minimum insurance coverage set forth below. By requiring such minimum insurance, the State of New Jersey shall not be deemed or construed to have assessed the risk that may be applicable to the Contractor under this contract. The Contractor shall assess its own risks and if it deems appropriate and/or prudent, maintain higher limits and/or broader coverage. The Contractor is not relieved of any liability or other obligations assumed or pursuant to the Contract by reason of its failure to obtain or maintain insurance in sufficient amounts, duration or types.

- a Commercial General Liability:
 - (1) Commercial General Liability (CGL)-ISO occurrence form CG001 or a substitute form providing a minimum coverage of \$2,000,000 per occurrence for bodily injury liability and \$2,000,000 per occurrence for property damage liability and shall cover liability arising from:
 - Premises/Operations

- Independent Contractors
- Products/Completed Operations
- Personal and Advertising Injury
- Liability assumed under an insured contract (including defense cost assumed)
- (2) The State of New Jersey shall be included as an additional insured under the CGL using ISO additional insured endorsement CG 20 10 and CG 20 37 or a substitute providing equivalent coverage, which endorsement shall include coverage for the State of New Jersey arising out of the completed operations of the contractor, and which coverage shall be maintained in effect for the benefit of the State of New Jersey for a period of three (3) years following the completion of the work specified in section 7.3 of this contract. Additional Insured coverage as required in this subparagraph shall apply as primary insurance with respect to any other insurance or self-insurance programs afforded to the State of New Jersey.
- (3) The CGL general aggregate shall apply separately to this project using ISO CG 2503 form – designated construction projects(s) General Aggregate Limit.
- (4) There shall be no endorsement or modification of the CGL limiting the scope of coverage for liability arising from explosion, collapse or underground property damage.
- (5) If not included in the policy form the CGL policy must be endorsed with a separation of insureds (severability of interests) endorsement.
- (6) CGL policy must provide or be endorsed (ISO form CG 24 04) to provide for waiver of subrogation.
- b Business Automobile Liability:
 - (1) Contractor and subcontractors shall maintain business auto liability insurance and such insurance shall cover liability arising out of any auto (including owned, hired and non-owned autos).
 - (2) The limits of liability shall be not less than \$1,000,000 per occurrence for both bodily injury and property damage liability.
 - (3) Business Automobile coverage shall be written on ISO form CA 00 01 or a substitute form providing equivalent liability coverage. If necessary, the policy shall be endorsed to provide contractual liability coverage equivalent to that provided in the 1990 and later additions of CA 00 01.
 - (4) If required by law, the business auto policy shall be endorsed to provide pollution liability coverage equivalent to that provided under the ISO pollution liability broadened coverage for covered autos form

CA 99 48 and the Motor Carrier Act endorsement (MCS 90) shall be attached.

- (5) Waiver of Subrogation -- Contractor waives all rights against the State of New Jersey for recovery of damages to the extent these damages are covered by the business auto liability insurance obtained by Contractor pursuant to Paragraph 2.0 of this Agreement.
- c Workers Compensation: Workers Compensation Insurance applicable to the laws of the State of New Jersey and other State or Federal jurisdiction is required to protect the employees of the Contractor or any Subcontractor who will be engaged in the performance of this Contract. This insurance shall include employers' liability protection with a limit of liability not less than \$500,000.
- d Umbrella Liability: Contractor must maintain an Umbrella Liability Policy excess of the Commercial General Liability, Automobile Liability and Employer Liability coverage.
 - (1) The coverages of the umbrella policy must be as broad as the primary policies covered by this policy and include a "drop-down" provision if the primary coverage becomes impaired or exhausted.
- 13.4.2 Insurance To Be Carried By The State of New Jersey:
 - a Builders Risk Insurance: Unless otherwise provided in this agreement the State of New Jersey shall provide and maintain, in a company or companies lawfully authorized to do business in the jurisdiction which this project is located, Builders Risk Insurance in the amount of the initial contract amount as well as subsequent modifications for the entire project at the site on a replacement cost basis.
 - (1) The Builders Risk coverage shall be on an "All Risk of direct physical loss or damage" or equivalent policy form and include theft, earthquake, flood, temporary structures, demolition and increased cost of construction, architects fees and expenses. Also the insurance must include coverage for Equipment Breakdown Coverage (a.k.a. Boiler & Machinery) which shall cover insured Equipment during installation and testing. The Builders Risk insurance shall include the interest of the State of New Jersey, the general Contractor, subcontractors and sub-tier contractors in the project.
 - (2) The Builders Risk Policy shall cover all materials equipment and supplies, assemblies and furnishings intended for specific installation in the project while located at the site. The policy will cover portions of the work off site and portions of the work in transit subject to the policy sub-limits for these coverages.
 - (3) Waivers of Subrogation -- The State of New Jersey and Contractor waive all rights against (1) each other and any of their subcontractors, sub-subcontractors, agents and employees and (2) the Architect/Engineer, Architect/Engineer's Consultants, and any of their

subcontractors, Sub-subcontractors, agents and employees for damages caused by fire or other causes of loss to the extent covered by the Builders Risk insurance or any other property insurance applicable to the work.

- (4) The Builders Risk policy will provide for a waiver of subrogation against all interested parties covered by the policy but only to the extent the loss is covered by the policy.
- (5) The above insurance shall apply only to the work described in this contract, and shall not apply to alterations, repairs, maintenance and installations of systems, equipment and other items of work which do not result in creating additional habitable space. This insurance shall not protect against damage or loss to any of the Contractor's or Subcontractor's tools, equipment, scaffolding, staging towers or forms and Contractor's materials stored on Site which are not part of the construction Project,. It is understood that the Contractor will, at its own expense, carry all insurance which may be required to provide the necessary protection against such loss or damage herein described which shall contain a waiver of any right of subrogation against the State of New Jersey.
- (6) Deductible Provisions -- The insurance protection described herein may contain a deductible clause. The State of New Jersey agrees to bear the cost of all deductibles of the Builders Risk Policy.
- (7) Loss Reporting and Loss Adjustment The Contractor will receive a Loss Reporting Form whenever Builders' Risk Insurance is written. This form includes appropriate loss reporting instructions. In the event of loss, the Contractor shall immediately notify the State of New Jersey, DPMC, in writing, and take any other appropriate steps as may be required under the standard builders' risk insurance policy in effect. Upon the occurrence of any loss or damage prior to the acceptance of the building by the State, the Contractor shall, at the State's option, replace and repair the damaged work as originally provided in the drawings and specifications at no additional compensation to that provided in the original Contract.
- (8) Status Trustee for Loss Adjustment -- All losses will be adjusted with, and payable to, the State of New Jersey, as trustee for the insured as their interests may appear. The Contractor shall be named jointly with the State in all policies of insurance, all of which shall be open to inspection by the State.
- (9) This provision shall not relieve the Contractor from its obligation to complete, according to plans and specifications, the Project covered by the Contract, and the Contractor and its surety shall be obligated to full performance of the Contractor's undertaking.

13.5 ASSIGNMENT OF ANTITRUST CLAIMS

13.5.1 The Contractor recognizes that in actual economic practice, overcharges resulting from antitrust violations are in fact usually borne by the ultimate purchaser. Therefore, and as consideration for executing this Contract, the Contractor, acting herein by and through its duly authorized agent, hereby conveys, sells, assigns, and transfers to the State of New Jersey, for itself and on behalf of its political subdivisions, instrumentalities, and public agencies, all right, title and interest to all claims and causes of action it may now or hereafter acquire under the antitrust laws of the United States or the State of New Jersey, relating to the particular goods or services purchased or acquired by the State of New Jersey or any of its political subdivisions or public agencies pursuant to this Contract.

13.5.2 In connection with this assignment, the following are the express obligations of the Contractor:

- a. The Contractor will take no action which will in any way diminish the value of the rights conveyed or assigned hereunder.
- b. The Contractor will advise the Attorney General of New Jersey and DPMC:

(1) in advance of its intention to commence any action on its own behalf regarding any such claim or cause(s) of action; and/or

(2) immediately upon becoming aware of the fact that an action has been commenced on its behalf by some other person(s) of the tendency of such action.

c. The Contractor will notify the defendants in any antitrust suit of the fact of the within assignment at the earliest practicable opportunity after the Contractor has initiated an action on its own behalf or becomes aware that such an action has been filed on its behalf by another person. A copy of such Notice will be sent to the Attorney General of New Jersey and the DPMC.

13.5.3 It is understood and agreed that in the event any payment under any such claim or cause of action is made to the Contractor, it shall promptly pay over to the State of New Jersey the allotted share thereof, if any, assigned to the State hereunder.

END, GENERAL CONDITIONS

SUMMARY

PART 1 - GENERAL

1.1 SCOPE OF WORK

- A. The Scope of this Project is for the demolition of abandoned buildings and includes:
 - 1. Vermin Control
 - 2. Soil Erosion Controls
 - 3. Site Protection
 - 4. Building Demolition
 - 5. Demolition of Site Improvements
 - 6. Excavation, Backfilling, and Grading
 - 7. Removal and Reuse / Recycle / Disposal of Site Debris
 - 8. Removal and Reuse / Recycle / Disposal of Demolition Debris
 - 9. ACM Abatement
 - 10. Termination and removal of water and sewer services

1.2 MARKOUT SERVICES

A. Prior to any onsite or off site activity contact New Jersey Dig (1-800-272-1000) for a buried utility markout survey. If the survey should expire, or markings become illegible, contractors requiring excavation as part of their work shall be responsible for arranging a new survey.

1.3 SITE PROTECTION

- A. Confine operations to those areas designated on the drawings.
- B. Do not interfere with, impair, or prevent the use, maintenance and operations of the adjoining roads, curbs, sidewalks, structures, lands, and public use areas.
- C. Repair all damage to the adjoining structures, roads, curbs, sidewalks, structures, lands, and public use areas as a result of operations under this contract. Clean adjacent structures and improvements of dust, dirt, and debris caused by the demolition operations.

1.4 WARRANTIES

A. The Contractor warrants to the State and Architect / Engineer that the new turf will be established within one year of Substantial Completion. If new turf is not established within the one year period, the Contractor shall replace any planting which have not established themselves with one year of acceptance of the planting.

PART 2 – MATERIALS (NOT USED)

PART 3 – EXECUTION (NOT USED)

ADMINISTRATIVE REQUIREMENTS

PART 1 – GENERAL

- 1.1 PROJECT MEETINGS
 - A. Construction Progress Meetings will be held at the Project site on an as needed basis.
- PART 2 MATERIALS (NOT USED)
- PART 3 EXECUTION (NOT USED)

CONSTRUCTION SEQUENCE

PART 1 – GENERAL

- 1.1 CONTRACT COMPLETION
 - A. The work under this Contract shall be completed within 35 days from the date of the Notice to Proceed.
- 1.2 PROJECT SEQUENCE
 - A. Submit a project sequence narrative for all the tasks in the scope of work within four (4) calendar days of the Notice to Proceed for review and approval.

PART 2 – MATERIALS (NOT USED)

PART 3 – EXECUTION (NOT USED)

REGULATORY COMPLIANCE

PART 1 – GENERAL

1.1 REGULATORY COMPLIANCE

- A. The Contractor is solely responsible for all site safety.
- B. Inspect and assure compliance with all statutory requirements for worker protection and safety. Provide, inspect, and assure that all workers utilize appropriate worker protective and safety gear.
- C. Instruct workers and inspectors in the proper use of all protective and safety equipment.
- D. All safety equipment shall be OSHA approved.

1.2 CODES AND STANDARDS

A. New Jersey Uniform Construction Code: The work described by these Contract Documents shall be accomplished in strict accordance with the New Jersey Uniform Construction Code and in full compliance with the following Subcodes and Standards as applicable:

INTERNATIONAL BUILDING CODE, NEW JERSEY EDITION 2009 NATIONAL PLUMBING CODE NJAC 5:23-8 ASBESTOS HAZARD ABATEMENT SUBCODE

- B. Asbestos Abatement Standards: Accomplish the work described by these Contract Documents in strict accordance and in full compliance with the Federal and State Standards specified in Section 020590.
- C. Comply with applicable regulations and standards for traffic control and sewer and water terminations.

1.3 PERMITS

- A. Asbestos Abatement Permit: The Licensed Asbestos Abatement Contractor shall obtain and pay for all permits and pay all associated fees, including any bonds that may be required.
- B. U.C.C. Construction (Demolition) Permits will be issued after:
 - 1. All abatement work is completed and abatement closeout documents are submitted in accordance with Section 020590.
 - 2. Sewer and water terminations shall been completed under this Contract and termination letters shall be issued by the utility owner / operator.
 - 4. Vermin eradication is completed and a certification submitted.
 - 3. There will be no costs to the Contractor for U.C.C. Construction (Demolition) Permits.

- C. Sewer and Water Terminations: Pay all associated fees that may be required by the utility owner / operator.
- D. Soil Erosion and Sediment Control Permits will be obtained by the Owner.

1.4 INSPECTION

- A. Inspections: Construction demolition inspections will be provided by DCA Code Inspection Group and will be coordinated through the DPMC, Office of Construction Services Construction Manager. Conduct all testing required by the Inspectors and Code.
- B. Sewer and water terminations shall be inspected by the utility owner / operator.

PART 2 – MATERIALS (NOT USED)

PART 3 – EXECUTION (NOT USED)

TESTING AND INSPECTION SERVICES

PART 1 – GENERAL

1.1 TESTING AGENCY

A. Engage and pay for an independent testing agency(s), acceptable to the DPMC, to conduct all testing and inspection services listed below.

1.2 SPECIAL TESTING AND INSPECTIONS

- A. Compaction testing as specified in Section 312300.
- B. Environmental testing as specified in Sections 020590 and 020700.

PART 2 - MATERIALS (NOT USED)

PART 3 - EXECUTION (NOT USED)

TEMPORARY UTILITIES

PART 1 – GENERAL

1.1 SUMMARY

A. This section includes the requirements for temporary utilities. There are no active utilities available at the work locations. Installation and removal of and use charges for temporary utilities shall be included in the lump sum price bid unless otherwise indicated. Upon completion of the work, remove the temporary utilities. Arrange with utility company as necessary for any required temporary utilities.

1.2 PHONE SERVICE

A. Provide a working cellular telephone on site.

1.3 TEMPORARY WATER

- A. Provide water service if water is required for the performance of the work. Provide connections and extensions of services as required for construction operations.
- 1.4 TEMPORARY ELECTRICAL POWER
 - A. Provide portable generators if power is required for the performance of the work. Provide connections and extensions as required for construction operations. Comply with NECA, NEMA, and UL standards and regulations for temporary electric service.

1.5 TEMPORARY LIGHTING

A. Provide temporary lighting within the building work area that provides adequate illumination for construction operations, observations, inspections, and traffic conditions.

PART 2 – MATERIALS (NOT USED)

PART 3 - EXECUTION (NOT USED)

TRAFFIC CONTROLS

PART 1 – GENERAL

1.1 TRAFFIC CONTROL DEVICES

A. Provide, install and maintain traffic control devices as required by the municipality, County, or State in accordance with Section 159 of the NJDOT Standard Specification. Obtain approvals from the municipality, County, or State for any required traffic control operations.

1.2 VEHICLES

- A. Vehicle, truck, and equipment access:
 - 1. Avoid traffic conflicts with the public. Do not block the public roads.
 - 2. Protect adjacent building surfaces and the site from vehicles and equipment.
 - 3. Confine all vehicles and equipment to the paved road surfaces and stabilized soil surfaces.

PART 2 - MATERIALS (NOT USED)

PART 3 – EXECUTION (NOT USED)

TEMPORARY FENCING

PART 1 – GENERAL

1.1 PROTECTIVE BARRIERS AND SIGNAGE

- A. No public access shall be allowed on the site of work until the property is restored and accepted by the State. Enclose the site and maintain protective fencing and barriers during demolition and restoration operations to prevent public access. Provide all specified and necessary signage to inform and restrict public access.
- B. Protective barriers to restrict access to the construction site shall be temporary 6' high chain link fencing properly supported on steel posts. Provide access as required for the construction operations. Secure all fencing at the end of each work day. Install fence before construction operations begin.

1.2 DAMAGE TO PROPERTY

A. Without expense to the Owner, restore to its original condition any property that has been damaged due to the negligence and/or work of the Contractor's agents, employees or subcontractors. Complete all such repairs to the satisfaction of the Engineer.

PART 2 – MATERIALS (NOT USED)

PART 3 – EXECUTION (NOT USED)

PRODUCT REQUIREMENTS

PART 1 – GENERAL

1.1 SUBMITTAL PROCEDURES

- A. Make all submittals within four (4) calendar days of the Notice to Proceed in accordance with the attached submittal log. All submittals are to be made in electronic format.
- B. DPMC 12/13: This form is to be used for submission for approval of all subcontractor(s), materials to be utilized in the construction, manufacturers/suppliers and for Professional Services. Complete the Contractor Section as follows:
 - 1. **Submission Type:** Place a check mark in the appropriate block(s) that applies to the submission.
 - 2. *Trade:* Place a check mark in the appropriate block that identifies the trade related to the submission.
 - 3. **Contractor Name:** The Prime Contractor submitting the form inserts his company name in the space indicated.
 - 4. **Description of Submittal:** Include a brief description of the submittal.
 - 5. **General Condition, Specification or Drawing section**: Identify the Article, Spec Section or Drawing that represents the submission type, i.e., Article 4.11.2 Sleeve & Opening Drawing, Spec Section 115575 Condensate Pump, Drawing FP2.2 Ames Backflow Preventer.
 - 6. **Vendor/Manufacturer/Supplier/Subcontractor:** Insert the name, address, and telephone number of the vendor/manufacturer/supplier or subcontractor for which he is requesting approval. (When required, insert the license number and registration number in the space provided, attach a copy of said license and certification.)

1.2 SUBSTITUTIONS

A. Submit proposed substitutions within four (4) calendar days from the Notice to Proceed; after that time has expired no substitutions will be considered by the State. Substitution submittals that are incomplete will be rejected.

PART 2 – MATERIALS (NOT USED)

PART 3 – EXECUTION (NOT USED)

SUBMITTAL LOG

PROJECT:

CLIENT: Division of Property Management and Construction

CONTRACTOR:

<u>REVIEW CODE KEY:</u> APP = APPROVED AAN = APPROVED AS NOTED RFR = RETURNED FOR RESUBMISSION REJ = REJECTED NR = NOT REVIEWED

TRACKING #	SECTION #	REV.	DATE REC'D	DESCRIPTION	MANUFACTURER/ VENDOR	REVIEW CODE	DATE ISSUED
1	GC			Subcontractor (Compaction Testing)			
2	GC	1		Other Subcontractors			1
3	220000			Sewer Cap			
4	220000			Water Cap			
5	020700			Health & Safety Plan			
6	015626			Temporary Fence			
7	312500			Silt Fence			
8	312500			Inlet Filter			
9	312500			Tracking Pad Material			
10	020590			Asbestos Abatement Plan			
11	020700			Demolition Plan			
12	020700			Materials Salvage & Recycling Management Plan			
13	GC			Construction Sequence			
14	GC			Schedule of Values			
15	020700			Rodent and Insect Pesticides SDS (MSDS)			
16	020700			Certificate of Pesticide Application			
17	220000			Water & Sewer Disconnect Letters			
18	020590			Asbestos Closeout Documents - Dwelling 1			
19	020590			Asbestos Closeout Documents - Dwelling 2			
20	020590			Asbestos Closeout Documents - Dwelling 3			
21	020590			Asbestos Closeout Documents - Dwelling 4			
22	020590			Asbestos Closeout Documents - Dwelling 5			
23	020590			Asbestos Closeout Documents - Dwelling 6			
24	312300			Fill Material			
25	329200			Topsoil			
26	329200			Hydroseed Mix			
27	020700			Landfill Receipts			
28	020700			Salvage & Recycling Receipts			
29	312300			Compaction Testing Results			
30	017800			Closeout Submittals			

)	DATE ISSUED BY DPMC	NOTES

CLOSEOUT SUBMITTALS

PART 1 – GENERAL

1.1 CLOSEOUT DOCUMENTS

- A. At the completion of construction provide an electronic submittal containing the following documents, with the exception of the Consent of Surety for which an original copy with a raised seal must be submitted.
 - 1. Waste Manifests
 - 2. Recycling Receipts
 - 3. Test Reports
 - 4. Asbestos Abatement Closeout Documents
 - 5. DPMC-20, Final Contract Acceptance
 - 6. DPMC-11, DPMC Invoice (marked final)
 - 7. DPMC-11-2a, Certification of Prime Contractor
 - 8. DPMC-20r(2), Consent of Surety to Final Payment (ORIGINAL)
 - 9. DPMC-20d, Certificate of Substantial Completion

PART 2 – MATERIALS (NOT USED)

PART 3 – EXECUTION (NOT USED)

REMOVAL OF ASBESTOS MATERIALS

PART 1 – GENERAL

1.1 SUMMARY

- A. Applicable Buildings:
 - 1. 78 Weber Avenue (Block 169.41, Lot 10)
 - 2. 81 Weber Avenue (Block 169.04, Lot 11)
 - 3. 64 MacArthur Avenue (Block 168.02, Lot 18)
 - 4. 30 Charles Street (Block 2, Lot 79)
 - 5. 54 Charles Street (Block 7, Lot 141.01)
 - 6. 65 Williams Street (Block 3, Lot 102)
- B. Scope of work: The applicable residential buildings listed above have been surveyed and tested for the presence of asbestos containing materials (ACM). ACM were found to be present at each of the above residences. Refer to Appendix A for asbestos testing and analysis data. ACM identified must be removed by a New Jersey Licensed Asbestos Abatement Contractor prior to demolition.

1.2 DESCRIPTION OF WORK

A. The Asbestos Abatement Contractor shall supply all labor, materials, services and equipment required to complete the work in accordance with all applicable federal, state, and local regulations and guidelines. The estimated location, materials, and quantities for asbestos abatement and disposal are included on the following tables:

Estimated Quantities and Locations Asbestos-Containing Materials (ACM)

78 Weber Avenue			
Location(s)	Material Description	Estimated Quantity	
	General Requirements, Notifications, Permits & Fees	1	
Throughout	Gypsum Paper Drywall and Associated Joint Compound	2,000 Square Feet	
Rear Bedroom	Mastic Associated with Wall Paneling	100 Square Feet	
Exterior	Black Tar Chimney Flashing	12 Square Feet	

64 MacArthur Avenue			
Location(s)	Material Description	Estimated Quantity	
	General Requirements, Notifications, Permits & Fees	1	
Exterior	Vapor Barrier Beneath Siding	2,200 SF	
Garage	Cement Board Shingles	800 SF	
Garage	Window Glazing	84 LF	

30 Charles Street			
Location(s)	Material Description	Estimated Quantity	
	General Requirements, Notifications, Permits & Fees	1	
Throughout	Gypsum Paper Drywall and Associated Joint Compound	3,100 Square Feet	
Roof	Roof Shingles – House	2,000 Square Feet	
Kitchen	Red Brick Vinyl Asbestos Tile	250 Square Feet	

	65 Williams Street	
Location(s)	Material Description	Estimated Quantity
	General Requirements, Notifications, Permits & Fees	1
Front Porch	9"x9" Grey Floor Tile and Mastic (Double Layer)	40 Square Feet

B. General Notes

- 1. SF Square Feet; LF Linear Feet
- 2. Erect critical barriers, as required, to seal each work area.
- 3. There are no utilities at the sites. Provide water and electricity and all lines, hoses and connections between source and work area to perform asbestos abatement in accordance with the requirements of this Specification.
- 4. Upon successful completion of post abatement air testing, the Asbestos Abatement Contractor shall remove all abatement materials and equipment.

1.3 DEFINITIONS

- A. <u>ACM</u> Asbestos Containing Materials. All materials and products that contain more than 1 percent asbestos.
- B. <u>Amended Water</u> Water containing a wetting agent or surfactant with a maximum surface tension of 2.9 Pa (29 dynes per square centimeter) when tested according to ASTM D 1331.
- C. <u>Area Sampling</u> Sampling of asbestos fiber concentrations which approximates the concentrations of asbestos in the theoretical breathing zone but is not actually collected in the breathing zone of an employee.
- D. <u>Asbestos</u> The term asbestos includes Chrysotile, amosite, crocidolite, tremolite, asbestos, anthophyllite asbestos, and actinolite asbestos and any of these minerals that have been chemically treated or altered. Materials are considered to contain asbestos if the asbestos content of the material is determined to be at least one percent.
- E. <u>Asbestos Control Area</u> That area where asbestos removal operations are performed which is isolated by physical boundaries, which assist in the prevention of the uncontrolled release of asbestos dust, fibers, or debris.
- F. <u>Asbestos Fibers</u> Those fibers having an aspect ratio of at least 3:1 and longer than 5 micrometers as determined by National Institute for Occupational Safety and Health (NIOSH) Method 7400.
- G. <u>Asbestos Permissible Exposure Limit (PEL)</u> 0.1 fibers per cubic centimeter of air as an 8-hour time weighted average measured in the breathing zone as defined by 29 CFR 1926.1101 or other Federal legislation having legal jurisdiction for the protection of workers health.
- H. <u>Background</u> The ambient airborne asbestos concentration in an uncontaminated area as measured before any asbestos hazard abatement efforts. Background concentrations for other (contaminated) areas are measured in similar but asbestos free locations
- I. <u>Contractor / Asbestos Abatement Contractor</u> The Contractor is that individual, or entity under contract to the Department to perform the herein listed work.
- J. <u>Department</u> New Jersey Division of Property Management and Construction.
- K. <u>Encapsulation</u> The abatement of an asbestos hazard through the appropriate use of chemical encapsulants.
- L. <u>Encapsulants</u> Specific materials in various forms used to chemically or physically entrap asbestos fibers in various configurations to prevent these fibers from becoming airborne. There are four types of encapsulants as follows which must comply with performance requirements as specified herein.
 - 1. Removal Encapsulant (can be used as a wetting agent).
 - Lock-Down Encapsulant (used to seal off or "lock-down" minute asbestos fibers left on surfaces from which asbestos containing material has been removed).
- M. <u>Friable Asbestos Material</u> Any material greater than one percent asbestos that, when dry, can be crumbled, pulverized, or reduced to powder by hand pressure when dry.

- N. <u>HEPA Filter Equipment</u> High efficiency particulate air (HEPA) filtered vacuum and/or exhaust ventilation equipment with a filter system capable of collecting and retaining asbestos fibers. Ensure filters retain 99.97 percent of particles 0.3 microns or larger as indicated in UL 586.
- O. <u>Negative Pressure Enclosure (NPE)</u> That engineering control technique described as a negative pressure enclosure in 29 CFR 1926.1101.
- P. <u>Non-friable Asbestos Material</u> Any material that contains more than one percent asbestos in which the fibers have been immobilized by a bonding agent, coating, binder, or other material so that the asbestos is well bound and will not normally release asbestos fibers during any appropriate use, handling, storage or transportation. Non-friable materials are defined as either:
 - 1. Category I means asbestos containing packing, gaskets, resilient floor coverings and asphalt roofing products.
 - 2. Category II any material, excluding Category I non-friable ACM, containing more than one percent asbestos such as transite, galbestos and window caulking.
- Q. <u>PACM</u> Presumed Asbestos Containing Material.
- R. <u>Powered Air Purifying Respirator (PAPR)</u> A positive-pressure respirator which employs a portable, rechargeable battery pack and blower to force air from the work area through a HEPA filter cartridge, where the air is cleaned and supplied to the wearer's breathing zone.
- S. <u>Personal Sampling</u> Air sampling which is performed to determine asbestos fiber concentrations within the breathing zone of a specific employee, as performed according to 29 CFR 1926.1101.
- T. <u>Qualified Person (QP)</u> That qualified person hired by the Contractor to perform the required contractor's tasks, who has successfully completed training and is therefore accredited under a legitimate State Model Accreditation Plan as described in 40 CFR 763 as a Building Inspector, Contractor/Supervisor Abatement Worker, and Asbestos Project Designer; and has successfully completed the National Institute of Occupational Safety and Health (NIOSH) 582 course "Sampling and Evaluating Airborne Asbestos Dust" or equivalent. The QP must be qualified to perform visual inspections as indicated in ASTM E 1368. Ensure the QP is appropriately licensed in the State of New Jersey.
- U. <u>Regulated ACM</u> Friable asbestos containing material, category I non-friable ACM that has become friable, Category I non-friable ACM that will be or has been subject to sanding, grinding, cutting, or abrading, or Category II non-friable ACM that has a high probability of becoming or has become crumbled, pulverized, or reduced to powder by the forces expected to act on the material in the course of demolition or renovation operations regulated by NESHAP.
- V. <u>Time Weighted Average (TWA)</u> The TWA is an 8-hour time weighted average airborne concentration of asbestos fibers.
- W. <u>Wetting Agent</u> A chemical added to water to reduce the water's surface tension thereby increasing the water's ability to soak into the material to which it is applied. An equivalent wetting agent must have a surface tension of at most 2.9 Pa (29 dynes per square centimeter) when tested according to ASTM D 1331.

1.4 PERMITS AND FEES

A. Obtain any required project permits and pay all associated fees, including any bonds that may be required.

1.5 CODES AND REGULATIONS

- A. This sub section covers the governmental regulations and industry standards that shall be adhered to during this project. These regulations and standards are the minimal requirements for this project; therefore, if the contract documents indicate procedures that are stricter, the contract documents shall govern.
- B. It is the Contractor's full responsibility to comply with all applicable federal, state and local regulations governing asbestos abatement work practices, including hauling and disposal of waste and protection of workers, visitors, and persons occupying project and adjacent areas. The Contractor is responsible for providing medical examinations and maintaining medical records of his personnel as required by the applicable federal, state, and local regulations.
- C. Federal Regulations that govern asbestos abatement work and/or the hauling and disposal of asbestos waste materials include, but are not limited to, the following:
 - 1. U.S. Department of Labor, Occupational Safety and Health Administration (OSHA) including, but not limited to:
 - a. Occupational Exposure to Asbestos, Tremolite, Anthophyllite, and Actinolite; 29 CFR, Part 1926.1101 (amended)
 - b. Respiratory Protection 29 CFR, Part 1910, Section 134
 - c. Asbestos in Construction Industry 29 CFR, Part 1926.1101 (amended)
 - d. Access to Employee Exposure and Medical Records 29 CFR, Part 1910, Section 2
 - e. Hazard Communication 29 CFR, Part 1910, Section 1200 and Part 1926.1101 (amended)
 - f. Specifications for Accident Prevention Signs and Tags 29 CFR, Part 1910, Section 145
 - 2. U.S. Environmental Protection Agency (EPA) including, but not limited to:
 - a. Asbestos Abatement Projects; Worker Protection Rule 40 CFR, Part 763, Sub part G
 - b. Asbestos Hazard Emergency Response Act (AHERA) Regulation
 - c. Asbestos-Containing Materials in Schools Final Rule & Notice 40 CFR, Part
 - 763, Subpart E
 - d. National Emission Standard for Hazardous Air Pollutants (NESHAPS) 40 CFR, Part 61, Subpart A, and Subpart M (Revised Subpart B)
 - e. Asbestos Model Accreditation Plan 40 CFR Part 763 (amended), Appendix C to Subpart E
 - 3. U.S. Department of Transportation, including, but not limited to: Hazardous Substances 29 CFR Part 171 and 172
 - D. Local Regulations that govern asbestos abatement work and/or hauling and disposal of asbestos waste materials include, but are not limited to:
 - 1. NJAC 5:23-8- Asbestos Hazard Abatement Subcode
 - 2. New Jersey Department of Health regulation 8:60
 - 3. New Jersey Department of Labor regulation 12:120

- 4. New Jersey Department of Environmental Protection regulation 7:26
- E. Standards that govern asbestos abatement work include but are not limited to the following:
 - 1. National Standards Institute (ANSI) 1430 Broadway New York, New York 10018
 - a. ANSI Standard Z9.2-79 applies specifically to the design and operation of local exhaust systems for maintaining negative pressure.
 - b. ANSI Standard Z288.2-80 applies to practices for respiratory protection.
 - American Society for Testing and Materials (ASTM) 100 Barr Harbor Drive West Conshohocken, PA 19428
 - a. Specification for Encapsulants for Friable Asbestos Containing Building Materials Proposal P-189
 - b. Safety and Health Requirements Relating to Occupational Exposure to Asbestos E 849-82

1.6 NOTICES

A. Send written notification, as required by U.S. EPA National Emission Standards for Hazardous Air Pollutants (NESHAPS) Asbestos Regulations (40 CFR, Part 61, Subpart M), to the regional Asbestos NESHAPS Contact prior to beginning any work on asbestos-containing materials. The project has been granted a waiver from the 10 day notification period, a copy of which is included in Appendix A. Send notification to the following address:

U.S. ENVIRONMENTAL PROTECTION AGENCY Asbestos NESHAPS Contact Air & Waste Management Division 26 Federal Plaza New York, New York 10007

Include the following with the written notification sent to NESHAPS contact:

- 1. Name and address of owner or operator.
- 2. Description of the facility being demolished or renovated, including the size, age, present and prior use of the facility.
- 3. Procedure, including analytical methods, employed to detect the presence of ACM and Category I and Category II non-friable ACM.
- 4. Estimate of the approximate amount of ACM to be removed from the facility is terms of length of pipe in linear meters (linear feet), surface area in square meters (square feet) on other facility components, or volume in cubic meters (cubic feet) if off the facility components. Also, estimate the approximate amount of Category I and Category II non-friable ACM in the affected part of the facility that will not be removed before demolition.
- 5. Location and street address (including building number or name and floor or room number, if appropriate), city, county, and state, of the facility being demolished or renovated.

- 6. Scheduled starting and completion dates of asbestos removal work (or any other activity, such as site preparation that would break up, dislodge, or similarly disturb asbestos material) in a demolition or renovation.
- 7. Scheduled starting and completion dates of demolition or renovation.
- 8. Description of planned demolition or renovation work to be performed and method(s) to be employed, including demolition or renovation techniques to be used and description of affected facility components.
- 9. Procedures to be used to comply with the requirements of US EPA National Emission Standards for Hazardous Air Pollutants (NESHAPS) Asbestos Regulations (40 CFR, Part 61 Sub part M), including asbestos removal and waste handling emission control procedures.
- 10. Name and location of the waste disposal site where the asbestos waste material will be deposited.
- 11. Description of procedures to be followed in the event that unexpected ACM is found or Category II non-friable ACM becomes crumbled, pulverized, or reduced to powder.
- 12. Name, address, and telephone number of the waste transporter.
- B. Send written notification to any other federal, state or local agencies as required. These agencies may include, but are not limited to the following:
 - I. OSHA Occupational Safety and Health Administration 201 Varick Street Room 670 New York, New York 10014 2. NIOSH National Institute for Occupation Safety and Health Region II - Federal Building 26 Federal Plaza New York, New York 10007 3. New Jersey Department of Health Asbestos Control Program Division of Occupational and Environmental Health P.O. Box 360 Trenton, New Jersey 08625-0360 New Jersey Department of Labor 4. Office of Asbestos Control and Licensing P.O. Box 054 Trenton, New Jersev 08625-0054 New Jersey Department of Environmental Protection 5.
 - New Jersey Department of Environmental Protection Division of Solid Waste Management 840 Bear Tavern Road P.O. Box 414 Trenton, New Jersey 08625-0414
 - New Jersey Department of Community Affairs Bureau of Code Services P.O. Box 816 Trenton, New Jersey 08625-0816

1.7 SUBMITTALS

A. It is the intent of this section to show all submittals required after award of the Contract.

- B. Submit an Asbestos Abatement Plan with the following information for review and approval prior to beginning asbestos abatement.
 - 1. Copy of Project Notification and list of agencies notified.
 - 2. Narrative indicating location, times, number of shifts, dates, and type of work to be performed for each location.
 - 3. A detailed plan including safety precautions such as fall protection, first aid, and safety procedures and equipment and work procedures to be used in the removal and demolition of materials containing asbestos. Prepare, sign, and seal the plan. Include in the plan the precise methods and abatement techniques to be used, personal protective equipment to be used including, but not limited to, respiratory protection, type of whole-body protection, a drawing that indicates the location of asbestos control areas including clean and dirty areas, buffer zones, showers, storage areas, change rooms, interface of trades involved in the project, sequencing of asbestos related work and durations, disposal plan, type of wetting agent and asbestos sealer to be used, and a detailed description of the method to be employed in order to control environmental pollution to the surrounding areas. Include in the plan both fire and medical emergency response plans and the location and use of fire extinguishers.
 - 4. Written description of emergency procedures to be followed in case of injury or fire. This document must include evacuation procedures, source of medical assistance and procedures to be used for access by medical personnel (examples: first aid squad and physician). These procedures shall be work area specific and detailed.
 - 5. Copies of the project notification forwarded to the General Contractor (if applicable), Fire Department, Police Department and any other person, company and/or agency, in compliance with OSHA 1926.1101 {d}.
 - 6. Telephone numbers and locations of emergency response personnel.
 - 7. Description of protective clothing to be used.
 - 8. Manufacturer's product information for each component of the respiratory assembly to be used, including NIOSH and MSHA Certifications for each component.
 - 9. Level of respiratory protection intended for each operation required by the project.
 - 10. Documentation of fit testing program conducted by the Asbestos Abatement Contractor.
 - 11. Explanation of the handling of asbestos contaminated waste including name, address and U.S. EPA and NJ DEP identification numbers of Waste Hauler, and location of landfill.
 - 12. Air monitoring results (supplied by Contractor's testing laboratory) from most recent asbestos abatement project.
 - 13. Testing Laboratory Submit the name, address, and telephone number of each testing laboratory selected for the analysis, and reporting of airborne concentrations of asbestos fibers along with evidence that each laboratory selected holds the appropriate New Jersey license and/or permits and certification that each laboratory is American Industrial Hygiene Association (AIHA) accredited and that persons counting the samples have been judged proficient by current inclusion on the AIHA Asbestos Analysis Registry (AAR) and successful participation of the laboratory in the Proficiency Analytical Testing (PAT) Program. Where analysis to determine asbestos content in bulk materials or transmission electron microscopy is required, submit evidence that the laboratory is accredited by the National Institute of Science and Technology (NIST) under National Voluntary Laboratory Accreditation Program (NVLAP) for asbestos analysis.

- 14. Delineation of responsibility for work site supervision with names, resumes, and home telephone numbers of responsible parties.
- 15. A list of all personnel to be used on this project and training courses attended by the personnel including U.S. EPA, state, city, or other seminars, or any certifications obtained. Include dates of attendance and course director.
- 16. Report from medical examination conducted within last twelve months as part of compliance with OSHA medical surveillance requirements for each worker who is to enter the work area. Submit, at a minimum, for each worker, the following:
 - a. Name and Social Security Number
 - b. Written opinion from examining physician including, at a minimum, the following:
 - 1. Whether worker has any detected medical conditions that would place the worker at an increased risk of material health impairment from exposure to asbestos.
 - 2. Any recommended limitations on the worker or on the use of personal protective equipment such as respirators.
 - 3. Statement that the worker has been informed by the physician of the results of the medical examination and of any medical conditions that may result from asbestos exposure.
 - 4. Copy of information that was provided to physician in compliance with 29 CFR, 1926.1101.
 - 5. Statement that worker is able to wear and use the type of respiratory protection proposed for the project, and is able to work safely in an environment capable of producing heat stress in the worker.
- 17. Submit certification, signed by an officer of the asbestos abatement-contracting firm, that exposure measurement, medical surveillance, and worker-training records are being kept in conformance with 29 CFR, 1926.1101.
- C. After the completion of the project, submit asbestos abatement closeout documents and daily reports maintained during the project. This report shall include, but not be limited to the following items:
 - 1. Meetings.
 - 2. Visitations; authorized and unauthorized.
 - 3. Personnel, by name, entering and exiting the work area.
 - 4. Special or unusual events, e.g., barrier breaching, negative air filtration equipment failure.
 - 5. Air monitoring samples and results.
 - 6. Asbestos removal certification.
 - 7. Disposal Chain of Custody forms, including amount of material, waste hauler's signature, landfill operator's signature and location where material was removed.
 - 8. The report shall contain dates and times of all events recorded.

PART 2 – PRODUCTS

- 2.1 MATERIALS
 - A. Provide flame resistant polyethylene of the largest sheet size possible to minimize seams. Thickness shall be six-mils, and shall be clear, frosted, or black as required. Certify that all polyethylene conforms to NFPA Standard 701 "Standard Methods of Fire Tests for Flame Resistant Textiles and Films."

- B. Duct tape, in two or three-inch widths as indicated, with an adhesive which is formulated to aggressively stick to sheet polyethylene.
- C. Asbestos warning signs, in English and Spanish, for posting at the perimeter of all work areas, as required by U.S. EPA, OSHA, and NJAC 5:23-8.
- D. Disposable full-body coveralls including foot and head covers. Require that they be worn by all workers in the work area. Provide a sufficient number for all required changes, for all workers in work area, authorized visitors, inspectors, and the Engineer.
- E. Provide gloves to all workers, authorized visitors, inspectors, and the Engineer. Require that they be worn by all workers inside the work area. Do not remove gloves from work area. Dispose of as asbestos- contaminated waste at the end of work.
- F. Half-face, at a minimum, or full-face type respirators for each worker. Equip full-face respirators with a nose cup or other anti-fogging device. Equip respirators with High Efficiency Particulate Air (HEPA) type filters, labeled with NIOSH and MSHA Certification for "Radionuclides, Radon Daughters, Dust, Fumes, Mists including Asbestos-Containing Dusts and Mists" and color-coded in accordance with ANSI Z228.2 (1980). Single use, disposable, or quarter-face respirators are strictly forbidden for asbestos abatement work.
- G. Disposal bags shall be six-mil thick, leak tight polyethylene bags, labeled in accordance with U.S. EPA NESHAPS regulations, OSHA 29 CFR, 1926 and the U.S. Department of Transportation Hazardous Waste Hauling Regulation.
- H. If waste components are wrapped with polyethylene, or if fiberboard drums are utilized, provide labels to be attached to each component in accordance with U.S. EPA NESHAPS regulations, OSHA 29 CFR, 1926.1101, and the U.S. Department of Transportation Hazardous Waste Hauling Regulation.

PART 3 – EXECUTION

3.1 AIR MONITORING - TESTING LABORATORY SERVICES

- A. Description: This section describes the air monitoring responsibilities of the Contractor throughout the project. The Contractor's air monitoring responsibilities shall be conducted by an independent firm.
 - 1. Air monitoring as required by OSHA is the direct responsibility of the Contractor.
 - 2. Air monitoring at the building exterior within the limits of construction.
 - 3. Air monitoring of the building interior.
- B. Air monitoring
 - 1. Pre-Tests: Conduct pre-tests in the work area prior to the start of any work, including work area preparation of any type.
 - 2. Monitoring during Abatement: Conduct all monitoring as specified during the abatement and decontamination phases of the project.
 - 3. Post Abatement Clearance Monitoring.
- C. Procedures
 - 1. Sampling and analysis methods shall be per NIOSH Method 7400, PCM and / or TEM, as applicable for the quantities of ACM and methods of abatement.

- 2. Assemble filter cassettes and sampling train as specified in the applicable requirements.
- 3. Air monitoring shall be conducted by a trained technician.
- 4. Take employee personnel samples using pumps whose flow rates are calibrated for a rate of one to two and one-half liters per minute (LPM). Calibrate all air monitoring pumps before and after every sampling period, the results of which shall be recorded.
- 5. Air sample results shall be received verbally no later than twenty-four hours after the end of the shift during which the samples were taken.
- 6. Post written reports of air sampling results outside the decontamination chamber on a daily basis.
- D. Laboratory services: Laboratories shall meet the following: For Phase Contrast Microscopy (PCM) analysis, laboratories shall be enrolled in the American Industrial Hygiene Association Proficiency Analytical Testing Program (AIHA PAT) or equivalent recognized program.
- E. Reports: Submit a written report of the OSHA sampling to the Engineer at the completion of the project. The report shall contain all air sampling data and subsequent results, problems encountered and corrective actions, pump calibrations, and general observations.

3.2 SITE CONTROLS

- A. Warning signs: Supply and post caution signs meeting the requirements of OSHA 29 CFR, l926 at any location, and approaches to a location, where airborne concentrations of asbestos may exceed ambient background levels. Post signs at a distance sufficiently far enough away from the work area to permit an employee to read the sign and take the necessary protective measures.
- B. Critical barriers: Completely isolate the work area from other portions of the project by installing warning tape, construction barriers and additional signs, as required.

3.3 WORKER TRAINING AND MEDICAL EXAMINATIONS

- A. Train workers, in accordance with 29 CFR, 1926.1101(k)(8), on the dangers inherent in handling asbestos and breathing asbestos dust and in proper work procedures and personal and area protective measures. Training for any Class I or II (OSHA designations) abatement work shall be in accordance with the U.S. EPA Model Accreditation Plan (MAP) for asbestos abatement worker training. Include, but do not limit, the topics covered in the course to the following:
 - 1. Methods of recognizing asbestos.
 - 2. Health effects associated with asbestos.
 - 3. Relationship between smoking and asbestos in producing lung cancer.
 - 4. Nature of operations that could result in exposure to asbestos.
 - 5. Importance of and instruction in the use of necessary protective controls, practices and procedures to minimize exposure including:
 - a) Engineering controls
 - b) Work Practices
 - c) Respirators
 - d) Housekeeping procedures
 - e) Hygiene facilities
 - f) Protective clothing
 - g) Decontamination procedures

- h) Emergency procedures
- i) Waste disposal procedures.
- 6. Purpose, proper use, fitting, instructions, and limitations of respirators, as required by 29 CFR, 1910.134.
- 7. Appropriate work practices for the work.
- 8. Requirements of medical surveillance program.
- 9. Review of 29 CFR, 1926.1101, including appendices.
- 10. Negative air systems.
- 11. Work practices including hands-on or on-job training.
- 12. Personal decontamination procedures.
- 13. Air monitoring, personal and area.
- 14. Provide medical examinations for all workers in accordance with 29 CFR, 1926.1101(m). Provide an evaluation of the individual's ability to work with respiratory protection in environments capable of producing heat stress in the worker.

3.4 RESPIRATORY PROTECTION

- A. Contractor shall have a respiratory protection program established in compliance with ANSI Z88.2 1980 "Practices for Respiratory Protection" and OSHA 29 CFR, 1910 and 1926. Post the written program at the job site.
 - 1. Anyone entering the work area is required to wear a respirator at all times, regardless of activity, airborne fiber levels or amount of time inside the work area.
 - 2. At no time shall single-use, disposable, or quarter-face respirators be used.
 - 3. No one having a beard or other facial hair in the fit area will be permitted to don a respirator and enter the work area.
- B. Conduct a fit testing program as required by OSHA 29 CFR 1926 and submit documentation of fit testing program.
- C. Asbestos abatement workers shall perform positive and negative pressure fit checks each time a respirator is donned, whenever the respirator design so permits.
- D. Provide respirators to all workers as follows: During all abatement work, negative pressure air- purifying respirators equipped with high-efficiency (HEPA) filters shall be utilized, at a minimum.

3.5 PROJECT DECONTAMINATION

- A. INITIAL CLEANING
 - 1. Carry out initial cleaning of all surfaces which came into contact with the asbestos-containing materials removed, including any tools, etc., by use of dampcleaning and mopping, and/or a HEPA filtered vacuum. Do not perform dry dusting or dry sweeping. Use each surface of a cleaning cloth one time only, and then dispose of as contaminated waste. Continue this cleaning until there is no visible debris from removed materials or residue on substrate surfaces.

B. COMPLETION OF ABATEMENT WORK

- 1. Remove any small quantities of residual material found on-site with a HEPA filtered vacuum cleaner and local area protection. If significant quantities, as determined by the Engineer, are found then decontaminate the entire area affected as specified herein.
- 2. Asbestos abatement work is complete upon meeting the work area clearance criteria and fulfilling the following:
 - a) Remove all equipment, materials, debris from the work site.
 - b) Dispose of all asbestos-containing waste material as specified.

END OF SECTION

SECTION 020700

DEMOLITION

PART 1 – GENERAL

1.1 SUMMARY

- A. This Section includes:
 - 1. Vermin Control
 - 2. Building Demolition
 - 3. Dust Control
 - 4. Removal of Site Improvements and Below-Grade Construction
 - 5. Removal of Foundation Walls and Footings
 - 6. Removal of Curbs, Walks, Slabs, Decks and Miscellaneous Site Improvements.
 - 7. Removal of Pavements
 - 8. Disposal of Materials
 - 9. Recycling of Materials
 - 10. Recovery of Materials

1.2 RELATED WORK

- A. The work under this Section shall be coordinated with that specified under the following sections, whenever applicable:
 - 1. Section 020590 Removal of Asbestos Materials
 - 2. Section 220000 Plumbing
 - 3. Section 312300 Excavation, Backfilling, and Grading
 - 4. Section 312500 Erosion and Sedimentation Controls
 - 5. Section 329200 Turf and Grasses

1.3 PRIOR APPROVALS

- A. UCC Permits for the demolition of the dwellings shall not be released until all prior approvals have been obtained. The contractor is responsible to obtain the appropriate certifications after the following work is completed.
 - 1. ACM abatement.
 - 2. Sewer and water services are disconnected.
 - 3. Vermin eradication.
- B. Submit all certifications to the Engineer for processing.

1.4 REFERENCES

American National Standards Institute, Inc., ANSI A10.6, 1983 Demolition Operations – Safety Requirements

1.5 SUBMITTALS

- A. The following must be submitted and approved prior to beginning demolition operations:
 - 1. Demolition Plan: Submit proposed demolition and removal procedures for approval before work is started. Include procedures and detailed description of methods and equipment to be used for each operation and the sequence of operations.

- 2. Materials Salvage and Recycling Management Plan: Before the start of demolition, submit for approval a Materials Salvage and Recycling Management Plan for all materials to be salvaged or recycled. The Plan shall indicate how demolition waste will salvaged and recycled. Salvage, recycle, and recover at least 80% of demolition waste by volume. Include a list of salvage and recycling outlets, which indicates where salvageable materials will be sent. Identify materials that are not recyclable or otherwise not recoverable that must be disposed of in a landfill or other means acceptable under State and local regulations. List permitted landfills and/or other disposal means to be employed for building waste that cannot be recycled. Indicate any instances where compliance with requirements of this Specification does not appear to be possible and request resolution from the Engineer.
- 3. Certificate of Pesticide Application.
- B. Provide the following submittals after or during the course of the demolition operations:
 - 1. Landfill-tipping receipts which provide volumes.
 - 2. Receipts for materials types, weight or volume, and revenues from salvage and recycling.
 - 3. An inventory of items or materials, which were salvaged and recycled.
 - 4. Pesticides: Submit SDS sheets and application instruction for each pesticide to be utilized.

1.5 QUALITY ASSURANCE

- A. Regulatory Requirements: Comply with all applicable requirements of the State of New Jersey and applicable County ordinances and regulations concerning management of demolition and disposal of debris.
- B. Implementation: Designate an on-site party responsible for instructing workers and implementing the Materials Salvage and Recycling Management Plan. Distribute copies of the Materials Salvage and Recycling Management Plan to the job site foreman and each appropriate subcontractor. Provide on-site instruction on appropriate salvaging, removing, recovering, and handling procedures to be used by all subcontractors at appropriate stages of the work at the site. Also include discussion of Materials Salvage and Recycling Management Plan in regular job meeting as long as it is appropriate to do so.

1.6 LEAD BASED PAINT

A. Based on the age of the structures, the Contractor shall anticipate the presence of materials which contain lead based paint (LBP).

1.7 REGULATORY AND SAFETY REQUIREMENTS

- A. Comply with Federal, State, and County hauling and disposal regulations. In addition to these requirements, demolition operations shall conform to ANSI A10.6 Demolition Operations Safety Requirements.
- B. In the performance of the work in this Section comply with NJAC 5:17.
- 1.8 DUST AND DEBRIS CONTROL
 - A. Prevent the spread of dust and debris within adjacent public rights-of-way and adjacent properties. Avoid the creation of a nuisance or hazard in the surrounding area.

- B. Limit the use of water for dust control and terminate its use if it results in hazardous or objectionable conditions such as flooding or runoff.
- C. Utilize street cleaning procedures daily to remove debris from the access point to the property.
- D. Sweep pavement(s) as often as necessary to control the spread of debris that may result in foreign object damage potential to person or property.

1.9 PROTECTION

- A. Do not proceed with demolition operations until temporary fencing and soil erosion and sediment control procedures, as required elsewhere in these Specifications, are installed.
- B. Where pedestrian and driver safety is endangered in the area of removal work, use traffic barricades with flashing lights. Anchor barricades in a manner to prevent displacement.
- C. Protect existing infrastructure which is to remain after the work in this Section is completed. Repair items, which are to remain, and which were damaged during the performance of the work to their original condition, or replace with new.
- D. Undertake backfilling, compaction, and grading after demolition in accordance with the requirements of Section 312300.

1.10 UTILITY DISCONNECTS

- A. Telephone, cable, natural gas and electrical services serving the buildings to be demolished have been disconnected. Verify that all utilities have been disconnected before any demolition begins.
- B. Termination of water service and sewer connection is specified in Section 220000. This work must be completed prior to the demolition of the buildings.

1.11 DEFINITIONS

- A. Salvage is defined as the recovery or reapplication of a package or product for uses similar or identical to its originally intended application, without manufacturing or preparation processes that significantly alter the original package or product. Salvage refers to materials that are recovered for reuse off-site and sold or donated to a third party.
- B. Recycling is defined as the process of collecting and preparing recyclable materials and reusing them in their original form or in manufacturing processes that do not cause the destruction of recyclable materials in a manner that precludes further use.
- C. Recovery is defined as any process that reclaims materials, substances, energy, or other products contained within or derived from the waste. It includes waste-to-energy, composting, and other processes. It also includes materials, which if released into the atmosphere or disposed in landfills may cause environmental damage.

1.12 STORAGE

A. Site Storage: Remove all materials that are to be salvaged and recycled from the site.

PART 2 – PRODUCTS

2.1 PESTICIDES

A. All pesticides used for the eradication of vermin (rodent and insects) shall be EPA Registered.

PART 3 – EXECUTION

3.1 VERMIN (RODENT AND INSECT) ERADICATION

- A. Treat the buildings to be razed with pesticides to assure that they are free from vermin.
- B. Application of pesticides shall be by a pest control operator licensed by the State of New Jersey, and be applied in accordance with the application instructions.
- C. Complete initial treatment at least one week before razing the buildings. After the initial treatment, conduct an inspection of the buildings to be razed and certify the pesticide treatment and that the buildings are vermin-free. If vermin are found during this inspection, re-treat the building until certified vermin-free by the pest control operator. Do not demolish any buildings until all buildings are certified vermin-free.
- D. Prior to beginning demolition, submit the record of an executed Certificate of Pesticide Application to the Engineer listing:
 - 1. Pesticides used and quantities
 - 2. Method of application
 - 3. Location of application
 - 4. Target vermin
 - 5. Pre and post treatment inspection results

3.2 STRUCTURES

- A. Demolish structures completely including dwellings, porches, sheds, garages, patios, and decks.
- B. Proceed with demolition in a systemic manner from the top of the structure to the ground. Complete demolition work above each tier, or floor, before the supporting members on the lower levels are disturbed. Demolish concrete and masonry walls in small sections.
- C. Demolish structure by mechanical means. Do not use explosives or burning.
- D. Demolish and remove all below grade construction, including foundation walls, footings, grade slabs and other below grade construction.
- E. After demolition, backfill, compact, and grade the site in accordance with the requirements of Section 312300.

3.3 SITE IMPROVEMENTS

A. Remove secondary electrical distributions, including site lighting conduit and wiring, and after demolition, backfill, compact, and grade the site in accordance with the requirements of Section 312300. Remove all other underground pipes located within the limits of removals.

- B. Below grade excavation and removal is unclassified. Remove all below grade structures whether shown on the drawings or not.
- C. Remove fences and other site improvements where indicated on the drawings.
- 3.4 CURBS, PAVEMENTS, AND SLABS
 - A. Remove curbing, pavements and concrete slabs, stairs, ramps, footings, and walks where indicated on the drawings.

3.5 SWIMMING POOLS

- A. Prior to demolition of above or below ground pools, notify the State prior to discharge of pool water to an adjacent storm drain.
- 3.6 REMOVAL OF UNCLASSIFIED DEBRIS
 - A. It is the intent of the work of this Section that all debris and materials on each property or site be removed and disposed. This material is unclassified and may include collapsed wood structures, furniture, appliances, containers, paint, clothing, toys, tires, propane tanks, pipes, metals, etc.

3.7 MATERIALS TO BE RECOVERED

- A. Materials to be recovered prior to demolition include, but are not limited to, the following. Take the materials to an approved reclamation center. Utilize licensed technicians where required by regulations to recover regulated materials.
 - 1. Ozone-depleting refrigerants from appliances and air conditioners
 - 2. Thermostats and switches containing mercury
 - 3. Fluorescent lamps
 - 4. Lighting ballasts
 - 5. Appliances and motors
 - 6. Smoke detectors

3.8 MATERIALS TO BE RECYCLED

- A. Recover the following materials during demolition and take them to an approved recycling center. Comply with the Materials Salvage and Recycling Management Plan for recycled materials.
 - 1. Wood products
 - 2. Metals including wire and piping
 - 3. Brick
 - 4. Concrete products
 - 5. Asphalt pavements
 - 6. Roofing products
 - 7. Porcelain plumbing fixtures
 - 8. Tires

3.9 DISPOSITION OF MATERIAL

A. Immediately relocate, recycle, or dispose of all other demolished material away from site.

- B. Except where specified in other Sections, all materials and equipment removed and not reused, becomes property of the Contractor and shall be removed from the property. Title to materials, resulting from demolition, and materials and equipment to be removed, is vested in the Contractor.
- C. Disposal of Rubbish and Debris: Dispose of all rubbish and debris in accordance with the requirements specified herein and in accordance with applicable laws and ordinances.
- D. Except for materials scheduled for recycling, remove all debris and legally dispose of the debris at a licensed landfill.
- E. Lead Hazard: In the performance of the work, remove and dispose of lead-based material in accordance with applicable DEP Regulations.

3.10 BACKFILLING AND GRADING

A. Conduct backfilling, compaction, and grading in accordance with Section 312300.

END OF SECTION

SECTION 220000

PLUMBING

PART 1 – GENERAL

1.1 SUMMARY

- A. This Section includes the following:
 - 1. Locating and capping of sewer laterals at the location shown on the Plans and removal of the sewer lateral from the cap to the dwelling.
 - 2. Locating and capping the water service at the curb valve, or other location as shown on the Plans, and removal of the water service from the cap to the dwelling.

1.2 RELATED WORK

- A. The work under this Section shall be coordinated with that specified under the following sections, whenever applicable:
 - 1. Section 312300 Excavation, Backfilling, and Grading

1.3 CODES AND STANDARDS

- A. New Jersey Uniform Construction Code
- B. 2009 National Standard Plumbing Code
- C. Requirements of the utility owner / operator for termination and capping

1.4 DRAWINGS

A. Locations of the existing underground utilities are approximate. Locate the service lines and cap the services as specified.

PART 2 – PRODUCTS

2.1 SANITARY SEWER

- A. Cap for underground sewer pipe: Provide Fernco Quick Cap or equivalent product by Everflow Supplies, Wal-Rich, or approved equal consisting of a flexible PVC cap with stainless steel clamping ring, rated for underground installation; or provide a mechanical friction plug with natural rubber or flexible PVC bushing and stainless steel or galvanized steel pressure plates.
- B. Concrete thrust block: Utilize packaged dry concrete mix with a minimum 7-day compressive strength of 2,500 psi in conformance with ASTM C 387, or approved equal.

2.2 WATER PIPING

A. Copper pipe size 2 inches and under: Provide copper cap with soldered joints. Galvanized steel pipe: Provide galvanized steel cap. Plastic pipe: Provide plastic cap with solvent weld.

PART 3 - EXECUTION

3.1 GENERAL

- A. Do not start demolition work until utility disconnecting and sealing has been completed and all completion letters have been received and approved.
- B. Coordinate work with the utility owner / operator.
- C. Install caps in accordance with manufacturer's instructions, the Plumbing Code, and as shown on the drawings.

END OF SECTION

SECTION 312300

EXCAVATION, BACKFILLING, AND GRADING

PART 1 – GENERAL

1.1 SUMMARY

- A. The work under this Section includes the following:
 - 1. Excavation, filling, backfilling, and compaction
 - 2. Grading
 - 3. Disposition of excess excavated materials and debris
 - 4. Final cleanup

1.2 RELATED WORK

- A. The work under this Section shall be coordinated with that specified under the following sections, whenever applicable:
 - 1. Section 312500 Erosion Control
 - 2. Section 020700 Demolition
 - 3. Section 015526 Traffic Controls

1.3 STANDARDS

A. Perform work in accordance with the "NJDOT Standard Specifications for Road and Bridge Construction, 2007," as amended herein.

1.4 SUBMITTALS

A. Submit certificates from a testing agency demonstrating that the fill material meets the Specification requirements.

PART 2 – PRODUCTS

- 2.1 MATERIALS
 - A. Fill Material: Well graded sand and gravel free of deleterious material including debris, waste, frozen materials, vegetation, and organic matter and containing no more than 12% fines (minus No. 200 sieve size), and free of rock or gravel larger than 3 inches in any dimension. Excavated materials may be permitted if in the opinion of the Engineer such material is suitable.
 - B. Provide documentation that the fill material is from a virgin source or meets the requirements of the New Jersey Residential, Non-Residential, and Impact to Groundwater Standards.

PART 3 - EXECUTION

- 3.1 DEWATERING
 - A. No subsurface boring information is available. The Contractor is advised that high seasonal or perched groundwater should be expected during excavation operations.
 - B. Provide dewatering for the proper execution of the work under this contract.

3.2 EXCAVATION

- A. Excavation shall be carried to the limits required by the construction. Material shall be removed to the lines and depth to allow construction of the various portions of the project.
- B. All excavation shall be unclassified, and all material of whatever character encountered shall be removed, including bituminous and concrete pavements, footings and foundations, whether shown on the plan, or as may be encountered during the course of construction.

3.3 BACKFILL

- A. Filling and backfilling shall consist of depositing, spreading, and compacting approved materials to the required elevations indicated. Completely fill below-grade areas and voids.
- Β. Place fill material in 12" layers. Spread each layer evenly and thoroughly place and mix during the spreading to ensure uniformity of material in each layer. Keep the surface of the fill at a slight slope to facilitate drainage of any ground or surface water that enters the excavation. The moisture content of the fill material shall be at, or slightly below, the optimum moisture content for the soils being utilized during the entire compaction operation. If, in the opinion of the Engineer, the fill is too dry for proper compaction, uniformly moisten or aerate the subgrade and fill layers before compaction to within 3 percent of optimum moisture content. Do not place, spread or compact fill material while the ground or fill is muddy, frozen or thawing or contains frost or ice. When work is interrupted by heavy rain, do not resume fill until the moisture content and density of the fill are as previously specified. Maintain ground water at a minimum of 2' below the surface of the fill during the backfilling operation. Compact the fill by suitable methods using roller and/or vibratory compactors of the proper size commensurate with the construction area. Utilize manual compactors within 5' of constructed or existing foundations, walls, and slabs.
- C. The minimum density to be obtained in the backfill is 90% of the maximum dry unit weight as defined in ASTM D-1557, Moisture Density Relations of Soil (Standard Proctor Compaction Test Method).

3.4 GRADING

- A. Rough grading: Grade to meet the elevations of adjacent areas to create a smooth surface, free from irregular surface changes. Uniformly rough grade the area of demolished construction.
- B. Bring subgrades, after final compaction, to the grades and sections for preparation of the final grading operations.
- C. Final Grading: Mound the final grade within the backfilled area to 3"-6" above the adjacent grade. Provide a smooth transition between adjacent existing grades and new grades.

3.5 TESTING

A. Engage and pay for a testing agency approved by DPMC to conduct material and compaction testing. For each on-site and borrow material intended for use in the backfilling operations, submit the results of a Modified Proctor Density (ASTM D1557) analysis and results of a sieve analysis (ASTM D422). The maximum dry density and optimum moisture content of all compacted fills shall be determined by the Modified Proctor Density Test (ASTM D 1557). The placement of compacted fill shall be observed and tested by either the Sand Cone Method (ASTM D 1556) or Nuclear Density Gauge Method (ASTM D 2922 and D 3012) at the following minimum frequency: 1 test per every 2500 SF, per lift. Remove, replace, and compact fill not meeting the required density until additional tests indicate compliance with Specifications.

3.6 FINAL CLEANUP

- A. Repair and reestablish grades to the required tolerances where completed or partially completed surfaces become eroded, rutted, settled, or where they lose compaction due to subsequent construction operations or weather conditions.
- B. Clean all areas occupied in connection with the project of all rubbish; excess materials, temporary structures and equipment, and leave all parts of the site in an acceptable condition.

END OF SECTION

SECTION 312500

EROSION AND SEDIMENTATION CONTROLS

PART 1 - GENERAL

1.1 SUMMARY

- A. This Section includes the following:
 - 1. Construction of temporary and permanent measures to control soil erosion and sedimentation including, but not limited to, vegetative cover, mulching, silt fence, tree protection, grading, diversions, slope protection, siltation barriers, dust control, and other such methods and materials necessary or directed by the Engineer to control soil erosion and sedimentation during construction.
 - 2. Install erosion and sedimentation control measures prior to any clearing, grubbing, grading operations or demolition and maintain the measures until construction is complete and the construction area is stabilized. After restoration is complete, remove temporary control measures and dispose of properly.
 - 3. Construct and maintain all erosion and sedimentation control measures in accordance with the Standards for Soil Erosion and Sediment Control in New Jersey, incorporated herein by reference, as amended and supplemented.

1.2 RELATED WORK

- A. The work under this Section shall be coordinated with that specified under the following sections, whenever applicable:
 - 1. Section 31225 Excavation, Backfilling, and Grading
 - 2. Section 32920 Turf and Grasses

1.3 REFERENCES

- A. The publications listed below form a part of this Specification to the extent referenced.
 - 1. Soil Conservation District Permit Requirements.
 - 2. Standards for Soil Erosion and Sediment Control in New Jersey, 2014, incorporated herein by reference, as amended and supplemented.
 - 3. NJDOT Standard Specification Section 158, Soil Erosion and Sediment Control and Water Quality Control.

PART 2 – PRODUCTS

- 2.1 GENERAL
 - A. Materials shall conform to the following:
 - 1. Seed: Seed mixtures as indicated on the Plans.
 - 2. Mulch: Hay or straw as indicated on the Plans.
 - 3. Haybales: NJDOT Standard Specification Section 919.03, Hay and Straw.
 - 4. Silt Barrier Fence: 24-inch height above ground, installed, as per the Plans.
 - a. Geotextile fabric section shall have a width of at least three feet (3'). The total exposed silt fence height shall be two feet (2') high after one foot (1') of fabric is buried in the existing soil.

- b. Join geotextile sections in such a manner that, when in operation, the sections work effectively as a continuous fence. Install fence posts at a slight angle toward the anticipated runoff source.
- 5. Inlet Filters
 - a. Install inlet filters, consisting of geotextile fabric, to control sedimentation at inlet drainage structures.
 - b. For existing inlet structures, place geotextile fabric under the grates, over the curb and extend beyond a minimum of six inches (6"). Place coarse aggregate size No. 8 shall behind each curb piece and on the geotextile fabric to secure the fabric in place.
- B. Any other materials required shall conform to the Standards for Soil Erosion and Sediment Control in New Jersey.

PART 3 – EXECUTION

- 3.1 INSTALLATION
 - A. Install soil erosion and sediment control devices in accordance with the sequence of construction shown on the Soil Erosion and Sediment Control Plan.
 - B. Install soil erosion and sediment control devices in accordance with the Standards for Soil Erosion and Sediment Control in New Jersey.

3.2 DUST CONTROL

- A. Employ construction methods and means that keep flying dust to the minimum.
- B. The use of calcium chloride or petroleum products or other chemicals for dust control is prohibited.
- C. Wet sweep the public streets adjacent to the site as needed to maintain dust control and in order to eliminate obstructions to street drainage.

3.3 DIRT CONTROL

- A. Provide for prompt removal from existing roadways of all dirt and other materials that have been spilled, washed, tracked or otherwise deposited thereon. Haul off-site or use any other methods to dispose of whenever the accumulation is sufficient to cause the formation of mud, interfere with drainage, damage pavements or create a traffic hazard.
- B. In order to minimize tracing of dirt and other materials onto roadways, construct a construction driveway at locations where vehicles exit a work site, as shown on the Plans. Maintain the driveways by top dressing with additional stone as directed.

3.4 DEWATERING

A. Perform dewatering operations in accordance with the Standards for Soil Erosion and Sediment Control in New Jersey.

- B. When dewatering will occur and a dewatering permit is not required, monitor for adverse effects to structures or wells due to dewatering and remedy the same to the satisfaction of the Engineer. Discharges from dewatering activities which contain silt are subject to the following controls:
 - 1. All discharges from dewatering activities to surface waters, wetlands, vernal habitats, or storm sewers shall be free of sediment. Exercise care to not damage or kill vegetation by excessive watering or by damaging silt accumulation in the discharge area. If discharges are sediment laden, employ techniques to remove sediment prior to discharge. A sedimentation basin shall be constructed and used where necessary to protect vegetation and to achieve environmental objectives.

3.5 PROHIBITED CONSTRUCTION PROCEDURES

- A. Prohibited construction procedures include, but are not limited to, the following:
 - 1. Dumping of spoil material into any stream corridor, any wetlands, any vernal habitats, any surface waters, any sites listed or eligible for listing on the New Jersey or National Registers of Historic Places, or at unspecified locations;
 - 2. Indiscriminate, arbitrary or capricious operation of equipment in any stream corridors, wetlands, vernal habitats or surface waters;
 - 3. Pumping of silt laden water from trenches or other excavations into any surface waters, stream corridors, wetlands, or vernal habitats;
 - 4. Damaging vegetation adjacent to or outside of the limit of disturbance;
 - 5. Disposal of trees, brush and other debris in any stream corridors, wetlands, vernal habitats, surface waters, or at unspecified locations;
 - 6. Permanent or unspecified alteration of the flow line of any drainage feature;
 - 7. Open burning of project debris;
 - 8. Use of calcium chloride, petroleum products or other chemicals for dust control;
 - 9. Use of asphaltic mulch binders; and
 - 10. Any unpermitted discharge of sewage.

3.6 SOIL EROSION AND SEDIMENT CONTROL MAINTENANCE

- A. Maintain soil erosion and sediment control measures throughout the life of the project to ensure that the measures function properly. Inspect soil erosion and sediment controls immediately after each rain and perform any corrective work immediately to return the soil erosion and sediment control measures to proper function, as directed. Riprap stones, coarse aggregate, silt fence, or hay bales damaged due to washouts or siltation shall be replaced as directed. When directed, remove and replace measures not functioning, due to clogging, damage, or deterioration.
- B. Remove sediment form silt fences, stone outlet structures, inlet filter, dams, and haybales when the sediment reaches fifty percent (50%) of the height of the soil erosion and sediment control measure.

END OF SECTION

SECTION 329200

TURF AND GRASSES

PART 1 – GENERAL

1.1 SUMMARY

- A. This Section includes the following:
 - 1. Topsoil
 - 2. Soil conditioning
 - 3. Seeding
 - 4. Mulch and Mulch Stabilization

1.2 RELATED WORK

- A. The work under this Section shall be coordinated with that specified under the following sections, whenever applicable:
 - 1. Section 312500 Erosion and Sedimentation Controls

1.2 REFERENCES

- A. The publications listed below form a part of this Specification to the extent referenced.
 - 1. U.S. Department of Agriculture (DOA)
 - DOA FSA: Federal Seed Act Rules and regulations of the Secretary of Agriculture (latest edition)
 - 2. New Jersey Department of Transportation (NJDOT) 2007 Standard Specifications for Road and Bridge Construction
 - 3. New Jersey Standards for Soil Erosion and Sediment Control, latest edition.
- 1.3 PLANTING DATES
 - A. Refer to the dates in the Master Soil Erosion and Sediment Control Notes and Details Plan for temporary and permanent planting dates. If the season prevents establishment of temporary or permanent cover, treat disturbed areas by mulching as specified on the Plans.

PART 2 – PRODUCTS

2.1 SEED

- A. State certified of the latest season's crop delivered in original sealed packages, bearing producer's guaranteed analysis for percentages of mixtures, purity, germination, weed seed content, and inert material. Label in conformance with DOA FSA. Seed which has become wet, moldy, or otherwise damaged in transit or storage will not be accepted. Refer to the Plans for the required seed mixtures.
- 2.2 TOPSOIL
 - A. Reusable surface soil stripped and stockpiled on site may be used if in compliance with the Specifications for composition.

- B. Off-site topsoil shall conform to the Specifications for composition.
- C. Composition:
 - 1. Topsoil shall be obtained from naturally drained areas and shall be fertile, friable loam suitable for plant growth. Topsoil shall be subject to inspection and approval at the source of supply and upon delivery.
 - 2. The topsoil shall be of uniform quality, free from subsoil stiff or lump clay, hard clods, hardpan, rocks, disintegrated debris, plants, roots, seeds, and any other materials that would be toxic or harmful to plant growth. Topsoil shall contain no noxious weeds or noxious weed seeds.
 - 3. The topsoil shall contain at least 2.75 percent organic matter as determined by loss of weight after ignition of dried (moisture-free) samples in accordance with current methods of the Association of Official Agricultural Chemists.
 - 4. The acidity range of the topsoil shall be pH 5.5 to 7.5. The salinity level shall be less than 1 millimhos/cm.

2.3 pH ADJUSTERS

- A. The following shall be used to adjust soil pH properties:
 - 1. Raw ground limestone conforming to NJDOT Standard Specifications Section 917.04, Pulverized Limestone.

2.4 FERTILIZER

A. Fertilizer must meet the requirements of NJDOT Standard Specification Section 806, Fertilizing and Seeding and the requirements included on the Plans.

2.5 MULCHES

- A. Mulches for seeded areas meet the requirements of NJDOT Standard Specification Section 917.06, Mulch, and shall be one, or a combination of, the following:
 - 1. Wood Chips: Ground redwood or fir tree bark, 3/16-inch maximum particle size.
 - 2. Straw: Stalks from oats, wheat, rye, barley, or rice. Furnish in air-dry condition and of proper consistency for placing with commercial mulch blowing equipment.
 - 3. Hay: Air-dry condition and of proper consistency for placing with commercial mulch blowing equipment. Provide only marsh hay for lawn areas.
 - 4. Wood Cellulose Fiber: Processed to contain no growth or germination-inhibiting substances and dyed an appropriate color to facilitate visual metering of materials application. Composition on air-dry weight basis: 9 to 15 percent moisture, pH range from 3.5 to 5.0. Use with hydraulic application of grass seed and fertilizer.

PART 3 – EXECUTION

- 3.1 PREPARATION OF SUBGRADE
 - A. "Hard pan" or heavy shale:
 - 1. Plow to a minimum depth of 6".
 - 2. Loosen and grade by harrowing, discing, or dragging.
 - 3. Hand rake subgrade. Remove stones over 2" in diameter and other debris.

- B. Loose loam, sandy loam, or light clay:
 - 1. Loosen and grade by harrowing, discing, or dragging.
 - 2. Hand rake subgrade. Remove rocks over 2" in diameter and other debris.

3.2 PLACING TOPSOIL

- A. Strip and stockpile topsoil from areas of disturbance for reuse.
- B. After demolition and filling operations are complete, spread stockpiled topsoil and add additional topsoil from offsite sources to establish minimum depth.
- C. Place topsoil and spread over the prepared subgrade to obtain the required depth and grade elevation. Final compacted thickness of topsoil not less than 4".
- D. Hand rake topsoil and remove all materials unsuitable or harmful to plant growth.
- E. Do not place topsoil when the subgrade is frozen, excessively wet, or extremely dry.
- F. Do not handle topsoil when frozen or muddy.

3.3 TILLAGE

- A. After seed bed areas have been brought to proper compacted elevation, thoroughly loosen to a minimum depth 5" by discing, harrowing, or other approved methods. Do not work topsoiled areas when frozen or excessively wet.
 - 1. Incorporate liming and fertilizer as part of tillage operation at the rates indicated on the plans.

3.4 MULCHING

- A. Mulch within 48 hours of seeding.
- B. Place straw mulch in a continuous blanket at a minimum rate as indicated on the Plans and secure as indicated on the Plans.
- C. Apply wood cellulose fiber hydraulically at the rates indicated on the Plans.
 - 1. Incorporate as an integral part of the slurry after seed and soil supplements have been thoroughly mixed.
- D. When mulch is applied to grass areas by blowing equipment, the use of cutters in the equipment will be permitted to the extent that a minimum of 95% of the mulch is 6" or more in length. For cut mulches applied by the blowing method, achieve a loose depth in place of not less than 2".

END OF SECTION



REPORT

Asbestos Assessment New Jersey Department of Environmental Protection Blue Acres Program 30 Charles Street, 54 Charles Street, 65 Williams Street, 64 MacArthur Avenue, 78 Weber Avenue, and

81 Weber Avenue Sayreville, New Jersey

Prepared For:

LAN Associates 445 Godwin Avenue Midland Park, NJ 7432

Prepared By:

Environmental Connection, Inc. 120 North Warren Street Trenton, New Jersey 08608

June 20, 2014

EC Project #: 14148-01A

NJ DPMC # P1103-00 Work Order #05

120 North Warren Street • Trenton, New Jersey 08608 • tel: 609-392-4200 • fax: 609-392-1216 11 Broadway, Suite 454 • New York, New York 10004• tel: 212-952-7300 • fax: 609-392-1216



TABLE OF CONTENTS

SECTION 1.0	EXECUTIVE SUMMARY	2
	ASSESSMENT FOR ASBESTOS CONTAINING MATERIALS	

- APPENDIX I ASBESTOS CONTAINING MATERIALS INSPECTION DATA
- APPENDIX II CERTIFICATIONS/ACCREDITATIONS



SECTION 1.0 EXECUTIVE SUMMARY

Environmental Connection, Inc., (EC) was contracted by LAN Associates to conduct an Assessment for Asbestos Containing Materials (ACM) at six (6) residential properties located in Sayreville, New Jersey, which were acquired by the State of New Jersey under the New Jersey Department of Environmental Protection's Blue Acres Program. The properties are located at 30 Charles Street, 54 Charles Street, 65 Williams Street, 64 MacArthur Avenue, 78 Weber Avenue, and 81 Weber Avenue, Sayreville, New Jersey. The properties are scheduled to be demolished.

The assessment included interior and exterior portions of the structures. Mr. Ryan Broadwater and Mr. Dominick Dercole, both of whom are accredited AHERA asbestos building inspectors, performed the assessment inspections and bulk material sampling of suspect ACM's. Mr. Steven Fairess, Certified Industrial Hygienist and Certified Safety Professional, assisted in the field assessment. EC's inspections were conducted from June 4, 2014 to June 6, 2014.

EC identified suspect ACMs, catalogued their locations, and collected bulk samples in adequate quantities to perform analysis via Polarized Light Microscopy (PLM) or Transmission Electron Microscopy (TEM) to determine the presence or absence of asbestos (greater than 1% by weight).

Summary of Asbestos Containing Materials			
Property	Material	Estimated Quantity	
30 Charles Street	Gypsum Paper Drywall and Associated Joint Compound	3,100 SF	
	Roof Shingles	2,000 SF	
	Red Brick Vinyl Tile and Mastic	250 SF	
65 Williams Street	9"x9" Grey Pattern Floor Tile (Double Layer)	40 SF	
78 Weber Avenue	Gypsum Paper Drywall and Associated Joint Compound	2,000 SF	
	Mastic Associated with Wallboard Paneling	100 SF	
	Black Tar Chimney Flashing	12 SF	

The following Table is a summary of ACM identified at the properties assessed:

EC did not identify ACM through its inspections and sampling performed at 54 Charles Street, 71 Weber or 81 Weber Avenue, Sayreville, New Jersey.

EC excavated test areas of subterranean basements in an attempt to locate hidden ACM in the form of waterproofing. EC observed this suspect ACM at 71 Weber Avenue and 78 Weber Avenue. Multiple samples collected from each property did not contain asbestos. Sample results are listed in this assessment.

*Note: EC Excavated test areas of subterranean basements in an attempt to locate hidden ACM in the form of waterproofing. EC however, does not claim that hidden materials may not be still present and inaccessible on, within, or beneath foundations components. Any materials discovered during the demolition/site restoration process that could not be accessed during inspection should be bulk sampled and analyzed according to applicable Federal and State regulations.



The proceeding sections detail our assessment activities for each environmental issue identified. Appendix I contains our Inspection for Asbestos Containing Materials, including corresponding field documentation, and sampling and analytical data reflected on the Bulk Sample Data Collection Sheets/Chains of Custody. Appropriate licenses and Accreditations are contained in Appendix II.

SECTION 2.0 ASSESSMENT FOR ASBESTOS CONTAINING MATERIALS

The ACM assessment was performed in accordance with 40 CFR, Part 763, AHERA/ASHARA, and encompassed interior and exterior components which could potentially be impacted during scheduled demolition activities at the subject sites. A room by room inventory of types and quantities of suspect ACBM (Asbestos Containing Building Materials) was compiled to identify the locations and estimated quantities of suspect ACBM and for use in remediation design, as necessary for each of the property structures. Inspections incorporated obtaining access through destructive inspection at locations where mechanical systems (i.e. plumbing) were suspected to be present that were otherwise not accessible.

Samples of suspect ACM were collected in accordance with the protocols set forth under 40 CFR, Part 763, AHERA/ASHARA, and were submitted to EMSL Analytical, Inc., located in Cinnaminson, New Jersey. EMSL Analytical, Inc., is accredited by the American Industrial Hygiene Association (AIHA) and participates in the National Voluntary Laboratory Accreditation Program (NVLAP).

Analysis was performed utilizing Polarized Light Microscopy (PLM) and or Transmission Electron Microscopy (TEM). Fibers from the specimen are differentiated and percentages by weight of the specimen represent the material concentration. As per Emergency Amendments to New Jersey's Administrative Code (N.J.A.C.) 8:60/12:120, those suspect non-friable organically bound asbestos containing materials (NOBs) determined to be None Detected, or less than 1% by weight, by PLM are to be analyzed by Transmission Electron Microscopy (TEM), utilizing USEPA Method 600-R, 93/116, Section 2.5.5.1. TEM analysis can differentiate between asbestos and non-asbestos containing fibers at a higher magnification using electron imaging, where smaller fibers cannot be viewed by PLM analysis. Results are reported in percentage by weight by both PLM and TEM.

Asbestos is a naturally occurring mineral, which exists in two (2) groups, Serpentine and Amphibole, utilized in more than 3,600 products for its fire resistant, tensile strength, inertness, and chemical binding properties. The Serpentine group is comprised of Chrysotile asbestos, while the Amphibole group consists of Amosite, Crocidolite, Tremolite, Anthophyllite, and other forms of asbestos. According to the USEPA, materials that are greater than 1% asbestos by weight are classified as asbestos containing materials. The following tables are summary of the analytical results and ACM quantities by property.

	30 Charles Street			
ID #	Material	Analytical Results	Estimated Quantity	
			To Be Abated	
01	Gypsum Paper Drywall and Associated Joint Compound	2 % Chrysotile	3,100 Square Feet	
02	Vapor Barrier Underneath Wood	None Detected	NA	
03	1'x1' Marble White Vinyl AsbestosTile	None Detected	NA	
04	Roof Shingles - House	2% Chrysotile	2,000 Square Feet	
05	Roof Vapor Barrier - House	None Detected	NA	
06	Roof Shingles - Garage	None Detected	NA	
07	Red Brick Vinyl Asbestos Tile	2% Chrysotile	250 Square Feet	
08	Green 9"x9" Vinyl Asbestos Tile	None Detected	NA	

120 North Warren Street • Trenton, New Jersey 08608 • tel: 609-392-4200 • fax: 609-392-1216 11 Broadway, Suite 454 • New York, New York 10004• tel: 212-952-7300 • fax: 609-392-1216



	54 Charles Street			
ID #	Material	Analytical Results	Estimated Quantity To Be Abated	
01	Gypsum Paper Drywall and Associated Joint Compound	None Detected	NA	
02	Vapor Barrier Underneath Siding	None Detected	NA	
03	Roof Shingles	None Detected	NA	
04	Roof Vapor Barrier	None Detected	NA	

	65 Williams St			
ID #	Material	Analytical Results	Estimated Quantity To Be Abated	
01	Gypsum Paper Drywall and Associated Joint Compound	None Detected	NA	
02	9"x9" Grey Floor Tile and Mastic (Double Layer)	2 % Chrysotile	40 Square Feet	
03	1'x1' Tan Speckled Floor Tile and Mastic (Double Layer)	None Detected	NA	
04	1'x1' White Floor Tile and Mastic (Double Layer)	None Detected	NA	
05	1'x1' Black Floor Tile and Mastic (Double Layer)	None Detected	NA	
06	Roof Shingle	None Detected	NA	
07	Roof Vapor Barrier	None Detected	NA	
08	Brick Pattern Sheet Vinyl Under Siding	None Detected	NA	

	64 MacArthur Street			
ID #	Material	Analytical Results	Estimated Quantity	
			To Be Abated	
01	Gypsum Paper Drywall and Associated Joint Compound	None Detected	NA	
02	Vapor Barrier Underneath Siding	None Detected	NA	
03	Roof Shingles	None Detected	NA	
04	Roof Vapor Barrier	None Detected	NA	
05	Vapor Barrier Underneath Siding	15% Chrysotile	2,200 Square Feet	
06	Vapor Barrier on Foundation	None Detected	NA	
07	Cement Board Shingles (Garage)	10% Chrysotile	800 Square Feet	
08	Window Glazing (Garage)	15% Chrysotile	84 Linear Feet	
09	Roof Shingles (Garage)	None Detected	NA	

	78 Weber Avenue			
ID #	Material	Analytical Results	Estimated Quantity To Be Abated	
01	Gypsum Paper Drywall and Associated Joint Compound	2% Chrysotile	2,000 Square Feet	
02	Grey Roof Shingle	None Detected	NA	
03	Black Roof Shingle	None Detected	NA	
04	Vapor Barrier - House	None Detected	NA	
05	Mastic Associated with Wall Paneling	5% Chrysotile	100 Square Feet	
06	Window Glazing on Original Wood Windows	None Detected	NA	
07	White Window Caulk on Vinyl Windows	None Detected	NA	
08	Joint Caulk at Seams on Vinyl Siding	None Detected	NA	
09	White Skimcoat on Stucco Foundation	None Detected	NA	
10	Black Tar Chimney Flashing	2% Chrysotile	12 Square Feet	
11	Vapor Barrier on Foundation	None Detected	NA	



ENVIRONMENTAL CONNECTION INC

	81 Weber Avenue			
ID #	Material	Analytical Results	Estimated Quantity	
			To Be Abated	
01	Gypsum Paper Drywall and Joint Compound	None Detected	NA	
02	Black Roof Shingle	None Detected	NA	
03	Roof Vapor Barrier	None Detected	NA	

All ACM field inspection data, bulk sample Chains of Custody, and laboratory analysis results are attached in Appendix I of this report.

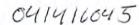
All Asbestos Containing Materials identified must be removed by a State of New Jersey, Department of Labor and Workforce Development, licensed abatement contractor prior to demolition of the structures. Asbestos containing waste materials must be properly packaged, labeled, and disposed of in accordance with applicable United State Environmental Protection Agency and State of New Jersey, Department of Environmental Protection waste stream requirements.

APPENDIX I

ASBESTOS CONTAINING MATERIALS INSPECTION DATA

1

BASEMENT - 150SF DS S 0 -HABI NA A Vertical Technologies Corporation 260 2000 Building: 30 9240 DOON 1 not **Material Description** GARAG Kidoka-Sten ANDER PANER MABBLE WATTE SHINCLES Survey Form 01 S. SHINCHES 44 tag 3 BABABUER DB-INAU 5 BBICH Client: NJ DEP Sayreville - Blue Acres - LAN Associates VI3" BOOF BOOP Pool VBPOR FREN ind in Cer VAPOR BADAUN Material Type PLOOP ROOD 110/m/reft POOP BOOF FLOOR ROOF Code LD. 20 K 5 g 50 10 0



ENVIRONMENTAL CONNECTION INC A Vertical Technologies Corporation

AHERA Survey Form 04

CLIENT
PROJECT
BUILDING

: LAN Associates : Environmental Survey

: NJ DEP Blue Acres - Sayreville - 30 CHARLES ST

date :<u>6/</u> technician : PRANK PROJECT #: 14148-01

ASBESTOS ANALYSIS OF BULK MATERIALS

SAMPLE	HOMO. AREA ID	ROOM NUMBER	NOB (Y or N)
10 DD06061U	01	THARShort	N
11 (\dot{o}		N
12.	02	UNDER Wood SIDE	Y
13 .	62		V
14.	03	BASEMENT	Y
15	03	L	Y
16	04	House DOOF	Ý
7	04		Y
18	05	House Dont	Ý
19	OT	V	Y
30 .	06	CADAGE ADOR	Y
PI ·	06		У
93 .	07	Fitcher FLOOD	У
P3	07		Y
24.	P8	FC-1, CLOSOF	У
25.1	08	L	
	CHECK EACH E	BOX THAT APPLIES	
Point Count Sample if <10 Asbestos by Weight	NOB's - EPA TEM- Sample(s) are None I or <1% via PLM 7	Detected	e Homo. Area ID Code
6 hr. TAT	24 hr. TAT	5 Day TAT	Other
	CHAIN OF CUST	ODY RECORD (CCR)	
RELINQUISHED BY	DATE TIME RECE	IVED BY DATE TIM	E REASON FOR CCR
Unh!	Gally Pr	5k 4/7/10 3:	490.
OMMENTS:	· 11111 11110	prap	
Templates ACM Form - AF	IERA Survey Form 04		
120 North Marrow Ch	root Tranton Naw Java	ey 08608 · tel: 609-392-420	

	SL	EMSL Analyti				1.5	MSL Order ID: ustomer ID:	041416045 ENVI65
	-	200 Route 130 North Phone/Fax: (800) 220 http://www.EMSL.con	-3675 / (856) 786	6-5974			ustomer PO: roject ID:	
Attn:	Dominic	< Dercole			Phone:	(609) 39	2-4200	
		nental Connection, Inc.			Fax:			
		h Warren Street			Collect	7.57		
	Trenton,	NJ 08608			Receive Analyze	792 2122 2122	5 KW	
Proj:	14148-0	1 / LAN Associates / En	vironmental Sun	www./NIDen		2	5 (C)	
<u> </u>		Immary Test Repo					1.1.1.	12.120
		initially restriction	It for Asbeste		600/R-93/11		A.C. 0:60 and	12:120
lient Samp		10DD060614-Drywall					Lab Sample ID:	041416045-0001
Sample Des	scription:	Throughout						
		Analyzed		Non-/	Asbestos			
TEST		Date	Color		Non-Fibrous	Asbestos	Comment	
PLM		6/07/2014	Brown/White	10%	90%	None Detected		
Client Samp	ple ID:	10DD060614-Joint Compou	ind				Lab Sample ID:	041416045-0001A
ample Des	scription:	Throughout						
		Analyzed		Non	sbestos			
TEST		Date	Color	and the second se	Non-Fibrous	Asbestos	Comment	
LM		6/07/2014	Tan	0%	98%	2% Chrysotile		
lient Samp	ole ID:	11DD060614-Drywall					Lab Sample ID:	041416045-0002
Sample Des	scription:	Throughout						
				(Sheet)	1.1.1			
TEST		Analyzed Date	Color		sbestos Non-Fibrous	Asbestos	Comment	
LM		6/09/2014	Brown/White	20%	80%	None Detected	Comment	
lient Samp	ole ID:	11DD060614-Joint Compou	nd				Lab Sample ID:	041416045-0002A
ample Des	cription:	Throughout					and campic id.	041410040-0002A
TEST		Analyzed			sbestos	ana ar a		
LM	-	Date 6/07/2014	Color	Fibrous 1	Non-Fibrous	Asbestos	Comment	
lient Samp	le ID:	12DD060614			Stop Pt	sitive (Not Analyzed)	1.1.0	
ample Des		Under Wood Siding					Lab Sample ID:	041416045-0003
and a start of the	0.00	onder wood olding						
		Analyzed		Non-A	sbestos			
TEST		Date	Color	(Non-Fibrous	Asbestos	Comment	
LM EM Grav. R	Reduction	6/07/2014 6/11/2014	Various/Black Black	8% 0.0%	92% 100%	None Detected None Detected		
lient Samp	11/15	13DD060614	Diadat	0.070	10070	None Detected	I ab Camala ID.	044440045 0004
ample Des		Under Wood Siding					Lab Sample ID:	041416045-0004
		Analyzed			sbestos			
TEST	-	6/09/2014	Color		Ion-Fibrous	Asbestos	Comment	
EM Grav. R	Reduction	6/11/2014	Black Black	20% 0.0%	80% 100%	None Detected None Detected		
lient Sampl	le ID:	14DD060614				A THE PARTY A	Lab Sample ID:	041416045-0005
ample Desc		Basement					oumple ib.	
TPAT		Analyzed	201		sbestos	in the second	2 2	
TEST		6/07/2014	Color		Ion-Fibrous	Asbestos	Comment	
		0/0//2014	Black	60%	40%	None Detected		



200 Route 130 North Cinnaminson, NJ 08077 Phone/Fax: (800) 220-3675 / (856) 786-5974 http://www.EMSL.com / cinnasblab@EMSL.com EMSL Order ID: 04 Customer ID: EN Customer PO: Project ID:

041416045 ENVI65

Client Sample ID:	15DD060614					Lab Sample ID:	041416045-0006
Sample Description:	Basement						
	Analyzed		Non	-Asbestos			
TEST	Date	Color	Fibrous	Non-Fibrous	Asbestos	Comment	
PLM	6/09/2014	Black	60%	40%	None Detected	7	
TEM Grav. Reduction	6/11/2014	Black	0.0%	100%	None Detected	*****************	***************
Client Sample ID:	16DD060614-Floor Tile				a second second second	Lab Sample ID:	041416045-0007
Sample Description:	House Roof						
	Analyzed		Non	Asbestos			
TEST	Date	Color	Fibrous	Non-Fibrous	Asbestos	Comment	
PLM	6/07/2014	Tan	0%	98%	2% Chrysotile		
Client Sample ID:	16DD060614-Mastic				1011 C 101	Lab Sample ID:	041416045-0007A
Sample Description:	House Roof						
	Analyzed		Non	Asbestos			
TEST	Date	Color	Fibrous		Asbestos	Comment	
PLM	6/07/2014	Tan	0%	100%	None Detected		CONTRACTOR CONTRACTOR
TEM Grav. Reduction	6/11/2014		*******		Insufficient Material	****	•••••
Client Sample ID:	17DD060614-Floor Tile					Lab Sample ID:	041416045-0008
Sample Description:	House Roof						
	Analyzed	de la composición de		Asbestos			
TEST	Date 6/07/2014	Color	Fibrous	Non-Fibrous	Asbestos	Comment	
				Stop	Positive (Not Analyzed)	a transmission of the	
Client Sample ID:	17DD060614-Mastic					Lab Sample ID:	041416045-0008A
Sample Description:	House Roof						
	Analyzed		Non-	Asbestos			
TEST	Date	Color		Non-Fibrous	Asbestos	Comment	
PLM	6/09/2014	Tan	0%	100%	None Detected		
EM Grav. Reduction	6/11/2014			**********	Insufficient Material	************	*********************
Client Sample ID:	18DD060614					Lab Sample ID:	041416045-0009
Sample Description:	House Roof						
	Analyzed		Non-	Asbestos			
TEST	Date	Color		Non-Fibrous	Asbestos	Comment	
PLM FEM Grav. Reduction	6/07/2014 6/11/2014	Black Black	60% 0.0%	40% 100%	None Detected None Detected		
Client Sample ID:	19DD060614					Lab Sample ID:	041416045-0010
ample Description:	House Roof					Alian - Children - Chi	1999 1997 T. 97-27 77
	Analyzed		Non-	Asbestos			
TEST	Date	Color		Non-Fibrous	Asbestos	Comment	
LM	6/09/2014	Black	60%	40%	None Detected		



200 Route 130 North Cinnaminson, NJ 08077 Phone/Fax: (800) 220-3675 / (856) 786-5974 http://www.EMSL.com / cinnasblab@EMSL.com EMSL Order ID: Customer ID: Customer PO: Project ID:

041416045 ENVI65

Client Sample ID:	20DD060614-Shingle					Lab Sample ID:	041416045-0011
Sample Description:	Garage Roof						
	Analyzed		Non	-Asbestos			
TEST	Date	Color		Non-Fibrous	Asbestos	Comment	
PLM	6/07/2014	Various/Black	8%	92%	None Detected		
TEM Grav. Reduction	6/11/2014	Black	0.0%	100%	None Detected	*******	************************
Client Sample ID:	20DD060614-Tar					Lab Sample ID:	041416045-0011A
Sample Description:	Garage Roof						
	Analyzed		Non	-Asbestos			
TEST	Date	Color	Fibrous	Non-Fibrous	Asbestos	Comment	
PLM	6/07/2014	Black	0%	100%	None Detected	ADALAS ANALY	A CONTRACTOR OF A CONTRACTOR O
TEM Grav. Reduction	6/11/2014				Insufficient Material		
Client Sample ID:	21DD060614					Lab Sample ID:	041416045-0012
Sample Description:	Garage Roof						
	Analyzed		Non	Asbestos			
TEST	Date	Color	Fibrous		Asbestos	Comment	
PLM	6/09/2014	Red/Black	20%	80%	None Detected		
TEM Grav. Reduction	6/11/2014	Red /Black	0.0%	100%	None Detected		**********************
Client Sample ID:	22DD060614-Floor Tile					Lab Sample ID:	041416045-0013
Sample Description:	Kitchen Floor						
	Analyzed						
TEST	Analyzed Date	Color	Fibrous	Asbestos Non-Fibrous	Asbestos	Comment	
PLM	6/07/2014	Brown/Gray	0%	100%	None Detected	comment	
TEM Grav. Reduction	6/11/2014	Brown /Gray	0.0%	99.6%	0.38% Chrysotile	••••••	*****
Client Sample ID:	22DD060614-Mastic		-			Lab Sample ID:	041416045-0013A
Sample Description:	Kitchen Floor						Conference and a second
	Analyzed	Sec.		Asbestos			
TEST	Date	Color	Fibrous	Non-Fibrous	Asbestos	Comment	
	6/07/2014	Brown	0%	98%	2% Chrysotile		
Client Sample ID:	23DD060614-Floor Tile					Lab Sample ID:	041416045-0014
Sample Description:	Kitchen Floor						
	Analyzed		Non-	Asbestos			
TEST	Date	Color	Fibrous	Non-Fibrous	Asbestos	Comment	
PLM TEM Grav. Reduction	6/09/2014 6/11/2014	Gray/Red Gray /Red	0% 0.0%	100% 99.7%	None Detected 0.33% Chrysotile	*******	
Client Sample ID:	23DD060614-Mastic					Lab Sample ID:	041416045-0014A
Sample Description:	Kitchen Floor					and the solution of the second	
	Analyzed		Non	Asbestos			
	Date	Color		Non-Fibrous	Asbestos	Comment	
TEST	Date						



200 Route 130 North Cinnaminson, NJ 08077 Phone/Fax: (800) 220-3675 / (856) 786-5974 http://www.EMSL.com / cinnasblab@EMSL.com EMSL Order ID: Customer ID: Customer PO: Project ID: 041416045 ENVI65

Summary Test Report for Asbestos Analysis in Accordance with N.J.A.C. 8:60 and 12:120

Sector Sector			via EPA	600/R-93/1	16		
Client Sample ID: Sample Description:	24DD060614-Floor Tile FI-1 Closet					Lab Sample ID:	041416045-0015
TEST	Analyzed Date	Color		Asbestos Non-Fibrous	Asbestos	Comment	
PLM TEM Grav. Reduction	6/07/2014 6/11/2014	Green Green	0% 0.0%	100% 100%	None Detected <0.25% Chrysotile		
Client Sample ID: Sample Description:	24DD060614-Mastic FI-1 Closet					Lab Sample ID:	041416045-0015A
TEST	Analyzed Date	Color		Asbestos Non-Fibrous	Asbestos	Comment	
PLM TEM Grav. Reduction	6/07/2014 6/11/2014	Brown Brown	0% 0.0%	100% 100%	None Detected None Detected		
Client Sample ID: Sample Description:	25DD060614-Floor Tile Fl-1 Closet					Lab Sample ID:	041416045-0016
TEST	Analyzed Date	Color		Asbestos Non-Fibrous	Asbestos	Comment	
PLM TEM Grav. Reduction	6/09/2014 6/11/2014	Green Green	0% 0.0%	100% 100%	None Detected None Detected		•••••
Client Sample ID: Sample Description:	25DD060614-Mastic FI-1 Closet					Lab Sample ID:	041416045-0016A
TEST	Analyzed Date	Color		Asbestos Non-Fibrous	Asbestos	Comment	
PLM TEM Grav. Reduction	6/09/2014 6/11/2014	Brown Brown	0% 0.0%	100% 100%	None Detected None Detected	******	*******

Analyst(s)

Alexis Kum PLM Debbie Little TEM Grav. Reduction Tin Nguyen PLM

(9) (14) (13)

Seepel

Stephen Siegel, CIH, Laboratory Manager or other Approved Signatory

Any questions please contact Steve Siegel.

EMSL maintains liability limited to cost of analysis. This report relates only to the samples reported above and may not be reproduced, except in full, without written approval by EMSL. This test report must not be used to claim product endorsement by NVLAP or any agency of the U.S. Government. EMSL bears no responsibility for sample collection activities or analytical method limitations. The laboratory is not responsible for the accuracy of results when requested to physically separate and analyze layered samples. PLM alone is not consistently reliable in detecting asbestos in floor coverings and similar NOBs.

Samples analyzed by EMSL Analytical, Inc. Cinnaminson, NJ NVLAP Lab Code 101048-0, AlHA-LAP, LLC-IHLAP Lab 100194, NYS ELAP 10872, NJ DEP 03036

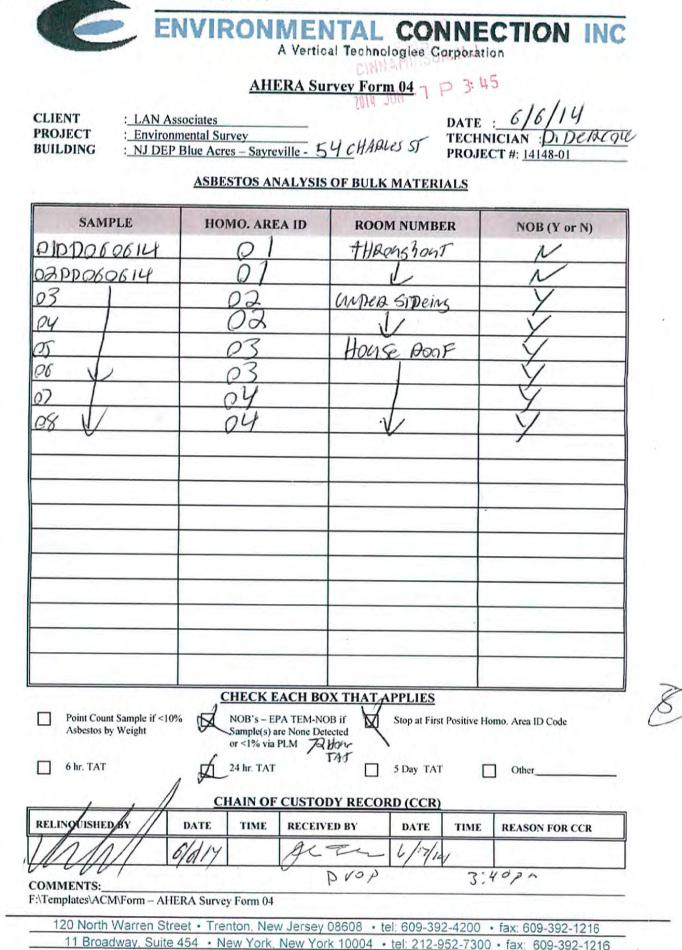
Initial report from: 06/09/201414:29:15

Test Report:EPAMultiTests-7.26.0 Printed: 6/11/2014 11:29PM

A Vertical Technologies Corporation	Survey Form 01	cres-LAN Associates Building: 54 CH/ARLOS ST	Material Description	DRYWALL SYSTEM	a grober	SHINCLES	6								
		Client: <u>NJ DEP Sayreville – Blue Acres – LAN Associates</u>	Material Type	NUAIS	12Pon BABLEN	BOOF	Boof								
		Client: <u>NJ D</u>	I.D. Code	01	EO	03	10								

1000





Page 1 Of 1

15.00					-		
	EMSL Analytica					MSL Order ID: ustomer ID:	041416046 ENVI65
EMSL	200 Route 130 North C Phone/Fax: (800) 220-3	675 / (856) 786	5-5974		1.27	ustomer PO: roject ID:	
	http://www.EMSL.com /	cinnasplab@E	MSL.com	-	~		
	ck Dercole			Phone:	(609) 39	2-4200	
	mental Connection, Inc.			Fax:			
Trenton	rth Warren Street n. NJ 08608			Collected: Received:	6/ 6/201 6/07/201		
Tenton	, 110 00000			Analyzed:	6/11/201		
Proj: 14148-0	01 / LAN Associates / Envir	onmental Surv	ey / NJ Dep				
5	Summary Test Report	for Asbesto		s in Accordanc 600/R-93/116	e with N.J.	A.C. 8:60 and '	12:120
lient Sample ID:	01DD060614-Drywall		VIA EFA	600/R-93/116		Lab Sample ID:	041416046-0001
Sample Description	- Throughout					and the second second	
	Analyzed		Non-	Asbestos			
TEST	Date	Color	Fibrous	Non-Fibrous	Asbestos	Comment	
PLM	6/07/2014	Brown/White	10%	90%	None Detected		
Client Sample ID:	01DD060614-Joint Compound					Lab Sample ID:	041416046-0001A
Sample Description	: Throughout						
	Analyzed		Non-	Asbestos			
TEST	Date	Color	Fibrous	Non-Fibrous	Asbestos	Comment	
PLM	6/07/2014	White	0%	100%	None Detected		
Client Sample ID:	02DD060614-Drywall					Lab Sample ID:	041416046-0002
ample Description.	: Throughout						
	Analyzed		Non-	Asbestos			
TEST	Date	Color	Fibrous	Non-Fibrous	Asbestos	Comment	
LM	6/09/2014	Brown/White	45%	55%	None Detected		
lient Sample ID:	02DD060614-Joint Compound					Lab Sample ID:	041416046-0002A
ample Description.	Throughout						
	Analyzed		Non-/	Asbestos			
TEST	Date	Color	Fibrous	Non-Fibrous	Asbestos	Comment	
LM	6/09/2014	White	0%	100%	None Detected		
lient Sample ID:	03DD060614					Lab Sample ID:	041416046-0003
ample Description:	Under Siding						
	Analyzed		Non-/	Asbestos			
TEST	Date	Color	Fibrous	Non-Fibrous	Asbestos	Comment	
LM EM Grav. Reduction	6/07/2014 6/11/2014	Black Black	60% 0.0%	40% 100%	None Detected	************	
lient Sample ID:	04DD060614		-			Lab Sample ID:	041416046-0004
ample Description:	Under Siding						
	Analyzed		Non-4	Asbestos			
TEST	Date	Color		Non-Fibrous	Asbestos	Comment	
۳LM	6/09/2014	Black	65%	35%	None Detected		THE REPORT OF T
EM Grav. Reduction	6/11/2014	Black	0.0%	100%	None Detected		****************



200 Route 130 North Cinnaminson, NJ 08077 Phone/Fax: (800) 220-3675 / (856) 786-5974 http://www.EMSL.com / cinnasblab@EMSL.com EMSL Order ID: C Customer ID: E Customer PO: Project ID:

041416046 ENVI65

Summary Test Report for Asbestos Analysis in Accordance with N.J.A.C. 8:60 and 12:120 via EPA 600/R-93/116

	the second s		VIA EPA O	00/R-93/11	0		
Client Sample ID:	05DD060614		Concerned and			Lab Sample ID:	041416046-0005
Sample Description:	House Roof						
	Analyzed	N	Non-As	bestos			
TEST	Date	Color	Fibrous N	on-Fibrous	Asbestos	Comment	
PLM	6/07/2014	Black	10%	90%	None Detected	and the second sec	
TEM Grav. Reduction	6/11/2014	Gray /Black	0.0%	100%	None Detected	*************	**********************
Client Sample ID:	06DD060614			1000		Lab Sample ID:	041416046-0006
Sample Description:	House Roof						
	Analyzed		Non-As	bestos			
TEST	Date	Color		on-Fibrous	Asbestos	Comment	
PLM	6/09/2014	Gray/Black	20%	80%	None Detected		
TEM Grav. Reduction	6/11/2014	Gray /Black	0.0%	100%	None Detected		********
Client Sample ID:	07DD060614					Lab Sample ID:	041416046-0007
Sample Description:	House Roof					1.20 1.000 1.00	
	Analyzed		Non-As	bestos			
TEST	Date	Color	Fibrous No	on-Fibrous	Asbestos	Comment	
PLM	6/07/2014	Black	20%	80%	None Detected		
EM Grav. Reduction	6/11/2014	Black	0.0%	100%	None Detected	*************	******
Client Sample ID:	08DD060614					Lab Sample ID:	041416046-0008
Sample Description:	House Roof					And the state of the second	
	Analyzed		Non-As	bestos			
TEST	Date	Color	Fibrous No	n-Fibrous	Asbestos	Comment	
PLM	6/09/2014	Black	25%	75%	None Detected		
FEM Grav. Reduction	6/11/2014	Black	0.0%	100%	None Detected	***********	

Analyst(s)

Erica Valent	PLM	(5)
Jamie Marczak	PLM	(5)
Sandy Burany, Ph.D	TEM Grav. Reduction	(6)

Sient

Stephen Siegel, CIH, Laboratory Manager or other Approved Signatory

Any questions please contact Steve Siegel.

EMSL maintains liability limited to cost of analysis. This report relates only to the samples reported above and may not be reproduced, except in full, without written approval by EMSL. This test report must not be used to claim product endorsement by NVLAP or any agency of the U.S. Government. EMSL bears no responsibility for sample collection activities or analytical method limitations. The laboratory is not responsible for the accuracy of results when requested to physically separate and analyze layered samples. PLM alone is not consistently reliable in detecting asbestos in floor coverings and similar NOBs.

Samples analyzed by EMSL Analytical, Inc. Cinnaminson, NJ NVLAP Lab Code 101048-0, AIHA-LAP, LLC-IHLAP Lab 100194, NYS ELAP 10872, NJ DEP 03036

Initial report from: 06/09/201410:25:23

Test Report:EPAMultiTests-7.26.0 Printed: 6/11/2014 04:54PM

	Mr. 1 mm	
	Material Lype Material Description PBYWALL DBP WALL CFL-3 HILLIN- (505P) RCODANY 13' X 1	Material Type Material Description DBYWAUL DBA WAI) SYSTEM FLODBING 9", Kol' 9RW WAT (FBONT PORUT 3057) FLODBING 9", Kol' 9RW WAT (FL-3 Hirtur (5058) FLODBING 13' X b' MARAB WAT (FL-3 Hirtur (5058) BLACH BOOFILL BOOF TAR DAPAR BOOFILL BOOF TAR DAPAR SRINL POOF TAR DAPAR SRINL POOF TAR DAPAR
	Material Description DBYWAUL DBA WAI) SYSTEM PROBING 9", Xa" 9Rey WAT (FBOAT PORAH 3057) FLOOBING 9", Xa" 9Rey WAT (FL-3 Hitter (5058) FLOOBING 13" × b" MANTA (MAT (FL-3 Hitter (5058) BLACH BLACH BOOFILL POST TAR PARSA SRUC BBYH TAR PARSA SRUC BBYH TAR PARSA SRUC SBULL (MDCR SIDRUG)	Material Type Material Description DBYWAUL DBP WAI) S/STPM FLODBING 9", X0" 9RW WAT (FBONT PORUT 3057) FLODBING 9", X0" 9RW WAT (FL-3 HITLU- (5059) FLODBING 13" × 15" MANTA (AT (FL-3 HITLU- (5059) FLODBING 13" × 15" MANTA (AT (FL-3 HITLU- (5059) BOOTING 23" × 15" MANTA (AT (FL-3 HITLU- (5059) BOOTING 2005 × 100 MANA (AT (10000 S)) BOOTING 2005 × 100 MANA (100000 S)) SIRUS BOUG 700 PONTAAL (100000 S))
	Material Description DBYWAUL DBD WAI) SYSTEM PDBYWAUL DBD WAI) SYSTEM FLOOBING 9", X0" 9RV WAT (FBONT PORNH 305F) FLOOBING 9", X1", 7AN SPECH WAT (FL-3 HITCH- (505P) FLOOBING 13" × b" MANAR WAT (FL-3 HITCH- (505P) BLACH BOOTHUE BOOF SAINCH-S BOOTHUE BOOF TAR DATEA SPEUS BAVE TAR DATEA SPEUS BAVE TAR PATERAL (UNDER SIDEMS)	Material Type Material Description DBYWAUL DBA WAI) SYSTEM FLODBING 9", Ko" 9RW WAT (FBONT PORUT 3057) FLODBING 9", Ko" 9RW WAT (FL-3 Hirtur (5058) FLODBING 13" × b" WATT (FL-3 Hirtur (5058) PLODBING 13" × b" WATT (FL-3 Hirtur (5058) BAACH BOOTHUE BOOT TAR DAPAR BOOTHUE BOOT TAR DAPAR SPENS BOUT TAR DAPAR
	Material Type Material Description PBYWBUL DBP WIDI) SYSTPM REDBING 9"XG" JRY VAT (FROM PORUH 3057) REDBING 13"XB" TAN SPECH UAT (FL-3 HURLIN- (5058) REDBING 13"XB" MATHER WAT (FL-3 HURLIN- (5058) REDBING 13"XB" MATHER WAT (FL-3 HURLIN- (5058) BASTILL BOOF SHIMLS BORTILL POST TAR PAPER SPEULS BAVER PAPER SPEULS BAVER TAP PATERU (MNDER SIDELUS)	 Material Type Material Lype DBYWBUL DBP WIDI) SYSTEM PBYWBUL DBP WIDI) SYSTEM PROBING 9" X.G" GRY UAT (FROAT POBUT 3057) PROBING 13" X.G" TAN SPEAN UAT (FL-3 HIPLU- (5058) PROSINNE 13" X.B" MARANGE V.AT (FL-3 HIPLU- (5058) PROSINNE 13" X.B" MARANGE V.AT (FL-3 HIPLU- (5058) PROSINNE 13" X.B" MARANGE V.AT (FL-3 HIPLU- (5058) PROSINNE 13" X.B" AND RATE (TL-3 HIPLU- (5058) PROSINE 13" Y.B" AND RATE (TL-3 HIPLU- (5058) PROSINE 13" Y.B" AND RATE (TL-3 HIPLU- (5058) PROSINE 200 TAR PARANE (TNDCR SIDELUS) PROSINE 200 TAR PARANE (TNDCR SIDELUS)
	 Material type DBYWBUL DBP WIDI) SYSTEM PBYWBUL DBP WIDI) SYSTEM PBYWBUL DBP WIDI) SYSTEM PBORNA 13' X 13" TAN SPEAN UNT (FL-3. GAHADOOM (443- FLOODBING 13' X 13" X 13" TAN SPEAN UNT (FL-3. HITLIN- (505P) PLOODBING 13' X 13" MARANGE VAT (FL-3. HITLIN- (505P) PLOODBING 13' X 13" MARANGE VAT (FL-3. HITLIN- (505P) PLOODBING 13' X 13" MARANGE VAT (FL-3. HITLIN- (505P) PLOODBING 13' X 13" MARANGE VAT (FL-3. HITLIN- (505P) PLOODBING 13' X 13" MARANGE VAT (FL-3. HITLIN- (505P) PLOODBING 13' X 13" MARANGE VAT (FL-3. HITLIN- (505P) PLOODBING 13' X 13" MARANGE VAT (FL-3. HITLIN- (505P) PLOODBING 13' X 13" MARANGE VAT (FL-3. HITLIN- (505P) PLOODBING 13' X 13" MARANGE VAT (FL-3. HITLIN- (505P) PLOODBING 13' X 13" MARANGE VAT (FL-3. HITLIN- (505P) PLOODBING 13' X 13" MARANGE VAT (FL-3. HITLIN- (505P) PLOODBING 13' X 13" MARANGE VAT (FL-3. HITLIN- (505P) PLOODBING 13' X 13" MARANGE VAT (FL-3. HITLIN- (505P) PLOODFILL POOT TAR PARANGE VAT (FL-3. HITLIN- (505P) PLOODFILL POOT TAR PARANGE (UNDER SIDELUS) PLOOF TAR PARANGE (UNDER SIDELUS) 	 Material Type Material Lype DBYWAUL DBD WAII) SYSTEM PRYWAUL DBD WAII) SYSTEM PROBING 9"Xa" Apr. VAT (FRONT POBULT 3052) PROBING 13" XID" TAN SPECH UAT (FL-3 HITHUR - (5058) PROSINIC 13" XID" MATHER VAT (FL-3 HITHUR - (5058) PROSINIC 13" XID" MATHER VAT (FL-3 HITHUR - (5058) PROSINIC 13" XID" MATHER VAT (FL-3 HITHUR - (5058) PROSINIC 13" XID" MATHER VAT (FL-3 HITHUR - (5058) PROSINIC 13" XID" ADA PATER PROSINIC 20" YAII (YAT (FL-3 HITHUR - (5058))
	 Material Type DBYWAUL DBP WIDI) SYSTEM PBYWAUL DBP WIDI) SYSTEM PBYWAUL DBP WIDI) SYSTEM PROBING 9"XG" GRY VAT (FROAT POBULT 205F) PROBING 12"XB" TAN SPEAN UAT (FL-3 HITLIA - (505F) PROSING 12"XB" WATCH (FL-3 HITLIA - (505F) PROSTILL POST TAR PARA PROSTILL POST TAR PARA STRUCK BAVK TAR PARA STRUCK BAVK TAR PARA 	 Material Type Material Lype DBYWAUL DBD WAII) SYSTEM PRIMALL DBD WAII) SYSTEM PRIMALL DBD WAII) SYSTEM PRIMALL DBD WAII (PL-3 HITLIN- (50SP) PRIMALL DDAF SHALLAS BLACH DDAF SHALLAS BRUH FAB PATERU (MNDER SIDELLAS)
	 Material Type DBYWBUL DBP WIDI SYSTEM DBYWBUL DBP WIDI SYSTEM PROBING 9"Xa" 920 VAT (FRONT POBULT 3052) PROBING 13" XID" TAN SPECH UNT (FL-3 HILLIGE - GOSP) PRODENVE 13" XID" NAHAL (AL-3 HILLIGE - GOSP) PRODENVE 13" XID" NAHAL (FL-3 HILLIGE - GOSP) PRODENVE 2005 FIRE DATE NAHAL (FL-3 HILLIGE - GOSP) PRODENVE 2005 FIRE DATE NAHAL (FL-3 HILLIGE - GOSP) PROFILL POST FIRE DATE NATION (E05P) PROFILL POST FIRE DATENCE (MIDER SIDELLE) 	 Material Type DBYWAUL DBP WAIL DBYWAUL DBP WAIL DBYWAUL DBP WAIL DBYWAUL DBP WAIL DBYWAUL DBP WAIT PROBING A"XA" ARY TAN SPECH WAT (FL-2 HINTLE (SOSP) PROBING 12" X.B" MAHAR WAT (FL-3 HINTLE (SOSP) PROBING 2005 FAB DATA BORHUL POST FAB DATABUL (MIDER SIDELLS) SPEULS BRUK FAB PATABUL (MIDER SIDELLS)
	 Material Type DBYWBUL DBP WIDI) SYSTEM DBYWBUL DBP WIDI) SYSTEM PROBING 9"X0" OPN DBWH 3052) PROBING 13"X10" TAN SPECH UNT (FL-2 HINTUR (SOSP) PROMING 13"X10" HINTL (LAT (FL-2 HINTUR (SOSP) PROMING 13"X10" HINTL (AT (FL-3 HINTUR (SOSP) PROMING 13"X10" HINTLING (SOSP) PROMING 13"X10" HINTLING (HINTLING (HINTLING (SOSP)) PROMING 13"X10" HINTLING (HINTLING (HINTLING (HINTLING (SOSP)) PROMING 13"X10" HINTLING (HINTLING (HINTLING SIDELING)) 	 Material Type DBYWAUL DBP [W0]) SYSTPM DBYWAUL DBP [W0]) SYSTPM PROBING 9"X0" GRY VAT (FBOAT POBAT 3052) PROBING 13"X10" TAN SPEAH UAT (FL-3 HURLIG- (5052)) PROSINAL 13"X10" NATAL (FL-3 HURLIG- (5052)) PROSINAL DOST 5HIALHS BORAUL DOST 5HIALHS BORAUL DOST 7AD DATA (MODER SIDENS)
	 Material type DBYWAUL DBP WIDI) SYSTEM DBYWAUL DBP WIDI) SYSTEM PROBING 9"Xa" 9PW 100 CPL-2 HURL PROBING 13"X12" HAR VAT (FL-2 HURL FROMME 13"X12" HAR VAT (FL-3 HURL FROMME 13"X12" HAR PARA FROMME 14" HAR PARA FROM AND FROM (MUDER SIDELNS) 	 Material Type Material Type DBYWALL DBYWALL DBYWALL DBA WAIT DBYWALL DBA WAIT DBA WAIT DBA WAIT DBA WAIT DBA WAIT DAT TAN SPENC DAT TAN SPENC DAT TAN TAN<
	 Material Type DBYWALL DBYWALL DBYWALL DBYWALL DBAWA DBYWALL DBAWA DBAWA<td> Material Type DBYINDIL <l< td=""></l<></td>	 Material Type DBYINDIL <l< td=""></l<>
	 Material Lype DBY WALL <l< td=""><td> Material Type DBYINDIL <!--</td--></td></l<>	 Material Type DBYINDIL <!--</td-->
	 Material Lype PBYINAUL DBP FUADI S/STPM PBYINAUL DBP FUADI S/STPM PBANNA 13'X 12' AN SPECH UNT (FL-3 AUTHA- (50SP) FLOORING 12'X 12' MARAGE UNT (FL-3 AUTHA- (50SP) FLOORING 12'X 12' MARAGE UNT (FL-3 AUTHA- (50SP) FLOORING 12'X 12' MARAGE UNT (FL-3 AUTHA- (50SP) POOF TAB PARA STRUK POOF TAB PARAA STRUK SIRUK SIRUKJ) 	 Material Type PBYINALL DBYINALL DBAP (MOL) DBAP (MOL) DBAP (MOL) SYSTPM PLODANA <l< td=""></l<>
	 Material Lype PBYINALL DBYINALL DBYINALL DBP [N/0]] S/STEM PBYINALL DBP [N/0]] S/STEM PBYINALL DBP [N/0]] S/STEM PB/0A (FU-3 HUA- (50SP) PLCODAINC D3' X b'' MARANG VAT (FU-3 HUA- (50SP) PLCODAINC D3' X b'' MARANG VAT (FU-3 HUA- (50SP) PLCODAINC D3' X b'' MARANG VAT (FU-3 HUA- (50SP) PLCODAINC D3' X b'' MARANG VAT (FU-3 HUA- (50SP) PLCODAINC D3' X b'' MARANG VAT (FU-3 HUA- (50SP) PLCODAINC D3' X b'' ABA PLOCA PLOCA	 Material Type DBY WALL <l< td=""></l<>
	 Material Lype DBP (WALL 	Material type Material Description PBYINGIL DB/D [W/0]) S/STPM PBYINGIL DB/D [W/0]) S/STPM PROPING 9''X0'' 9PV PROPING 9''X0'' 9PV PROPING 12'X13'' 10N/ PROPING 12'X14''
	 Material Lype DBYINGIL DBYINGIL DBYINGIL DBN Material Description PROBING PROBI	 Material Type DBYINGIL DBYINGIL DBYINGIL DBYINGIL DBYINGIL DBYINGIL DBYINGIL DBN [N/0] S/STEM Material Description Material Description Material Description Material Description Material Description Material Topic Material Topic Material Topic Material Topic Material Topic Material Description Material Topic Material Topic
	 Material Lype DBYWAUL DBA EWD] SYSTEM DBYWAUL DBA EWD] SYSTEM PROBING 9", XIG" 91EV UAT (FEL-2) HIRLIN - (505P) FLOORING 12" X ID" NAME UAT (FL-2) HIRLIN - (505P) FLOORING 12" X ID" NAME UAT (FL-2) HIRLIN - (505P) FLOORING 12" X ID" NAME UAT (FL-3) HIRLIN - (505P) BOOTHL BOOT SHINKLS BOOTHL POOT TAD PARED (UNDER SIDEMS) 	 Material Type DBYINDIL <!--</td-->
	Material Lype Material Description PBYWAUL DBP [W0] SYSTEM PBYWAUL DBP [W0] SYSTEM PBYWAUL DBP [W0] SYSTEM PROBING 9"X6" 9PU PROBING 9"X6" 9PU PROBING 9"X6" 9PU PROBING 12"X13" 10"T PLOORING 10"T 10"T PLOORING	Material Type Material Description PPYINALI DBP (N/A) S/STPM PPYINALI DBP (N/A) S/STPM PPYINALI DBP (N/A) S/STPM PROPINA P''X/B'' PAT PROPINA P''X/B'' PAT PROPINA P''X/B'' PAT POPTINA POPTINA POPT POPTINA POPT POPT POPTINA POPT POPT POPT POPT POPT
	Material Lype Material Description PBYWALL DBP Wall DBYWALL DBP Wall PROPING M'X (M') PROPING MATR PROPING PROPING PROPING PROPING PROPING PROPING PROPING PROPING PROPING PROPING PROPING PROPING PROPING	 Material Type PBYINALL DBYINALL DBYINAL <
	 Material Lype DBYWAUL DBRWAI) SYSTEM DBYWAUL DBRWAI) SYSTEM PROPAND A'XA' DRY UNT (FADA PORALT 3057) PLODBING A'XA' DRY UNT (FL-3 HURLIN- (5058) PLODBING 13'XB' WATA (FL-3 HURLIN- (5058) PLODBING 13'XB' WATA (A'A HURLIN- (5058) PLODFING 13'XB' WATA (A'A HURLIN- (5058) PLODFING 13'XB' DATA PLODFING 2007 FAD DATA BODFINL POST FAD PATER (MUDER SIDEMS) 	Material Type Material Description Recruit IVPE DBYW/BUL DBYBW/BUL DBYBW/BU
	Material Lype Material Description PBYWALL DBP (W1) S/STPM PBYWALL DBP (W1) S/STPM PROPINING 9"Xol" 9RV PROPINING 9"Xol" 9RV PROPINING 12"XID" 12"XID" PROPINING 12"XD" 12"XID" PROPINING 12"XD" 12"XID" PROPINING 12"XD" 12"XID" PROPINING 12"XD" 12"XD" PROP	 Material Type Material User Polynull DBYNUBU DBYNUBU
	Material Lype Material Description R DBYWALL DBDWD SYSTEM P PLONBING Q''XG'' GRUN SYSTEM P PLONBING Q''XG'' GRUN SOCH P PLONBING Q''XG'' GRUN SOCH P PLONBING 12''X13'' TAM SPECH UNT P PLONBING 13''X13'' TAM SPECH UNT CFL-3 P PLONBING 13''X13'' TAM SPECH UNT CFL-3 HINCLA- P PLONT 13''X13'' TAM CFL-3 HINCLA- CSCP) P PONTUL POST TAM CHL-3 HINCLA- CSCP) P PONTUL POST TAM PONTUL-3 CSCP) CSCP) P PONTUL POST TAM PONTUL-3 CSCP) SIRUL POST TAM PONTOR SIRUL-3 SIRUL PONTUL PONTUL-13 CNDER PONTUL-3	 Material Type Material Useription DBYWALL DBYKH D
	 Material Lype Material Useription Material User	 Material Lype Material Useription Material Oscin Material Useription Material Useription Material Useription Material Distribution Material Oscin <
	Material Description Recent Type Material Description PRYNAUL DRP M.01) S/STEM PROPINAL DRP M.01) S/STEM PROPINAL DRP M.01) S/STEM PROPINAL DR/M PROM PROPINAL DR/M PROM PROM DOAF SHINLE PROM POAF PROM SIPILS BRVH PROM	 Material Type Material Description DBYWAUL DBP FUDI) S/STPM PBYWAUL DBP FUDI) S/STPM PROPANA 9", Xa" 9R-1 WAT (FBONT POPALH 3057) PLODPING 12'X b" WATT (147 (FL-3 HUTL) (5059) PLODPING 12'X b" MATHANG UAT (FL-3 HUTL) (5059) PLODPING 2'Y b" POTOLIA (MDCR SIDELLA)
	Material Lype Material Description e DRYWAU DRD MUDI S/STEM PAYWAU DRD MUDI S/STEM PLADBING 9"XG" 9RN PLADBING 9"XG" 9RN PLADBING 12"X12" 14M PLADBING 12"X12" 14"A" PLADBING 12"X12" 14"A" PLADBING 12"X12" 14"A" PLADBING 12"X10" 12"X10" PLADBING 12"X10" 12"X10" PLADBING 12"X10" 14"A" PLADBING 12"X10" 14"A" PLADBING 12"X10" 12"X10" PLADBING 12"X10" 12"X10" PLADBING 12"X10" 12"X10" PLADBING 12"X10" 12"X10" PLADBING PLADBING 10"X10" PLADBING PLADBING 10"X10" PLADBING <	 Material Type PBYWAUL DBP WIDI SYSTEM PBYWAUL DBP WIDI SYSTEM PROBING 9"X6" 9PEY WAT (FROM POBULT 305F) FLOORING 13"X10" 7PEX UNT (FL-3 HIJCLA- (505P) FLOORING 13"X10" MANTE (VAT (FL-3 HIJCLA- (505P) FLOORING 13"Y10" MANTE (VAT (FL-3 HIJCLA- (505P) FLOORING 13"Y10" MANTE (VAT (FL-3 HIJCLA- (505P) FLOORING 13"Y10" MANTE FLOORING 10" MANTE
	Material Lype Material Description PBYWALL DBPWALL PBYWALL DBPWALL PROBLAG PL/X PROMIN DAYNALL PROMIN DAYNAL PROMIN PROMIN PROMIN DAYNAL PROMIN PROMIN PROMIN PROMIN <td> Material Type DBYWAUL DBP Marin Description DBYWAUL DBP Marin Description PROPANI DBP MAR SPEAN UPT (FL-2 HIRLIA - (505P) PLOOPING 12' X b' MARINGE UPT (FL-2 HIRLIA - (505P) PLOOPING 12' X b' MARINGE UPT (FL-2 HIRLIA - (505P) PLOOPING 12' X b' MARINGE UPT (FL-2 HIRLIA - (505P) PLOOPING 12' X b' MARINGE UPT (FL-2 HIRLIA - (505P) PLOOPING 12' X b' MARINGE UPT (FL-2 HIRLIA - (505P) PLOOPING 2' X b' MARINGE UPT (FL-2 HIRLIA - (505P) PLOOPING 2' X b' MARINGE UPT (FL-2 HIRLIA - (505P) PLOOPING 2' X b' MARINGE UPT (FL-2 HIRLIA - (505P) PLOOPING 2' X b' MARINGE UPT (FL-2 HIRLIA - (505P) PLOOPING 2' X b' MARINGE UPT (FL-2 HIRLIA - (505P) PLOOPING 2' X b' MARINGE UPT (FL-2 HIRLIA - (505P) PLOOPING 2' X b' MARINGE UPT (FL-2 HIRLIA - (505P) PLOOPING 2' X b' MARINGE UPT (FL-2 HIRLIA - (505P) PLOOPING 2' X b' Y AB PARANA (WUDCR SIDELLA) </td>	 Material Type DBYWAUL DBP Marin Description DBYWAUL DBP Marin Description PROPANI DBP MAR SPEAN UPT (FL-2 HIRLIA - (505P) PLOOPING 12' X b' MARINGE UPT (FL-2 HIRLIA - (505P) PLOOPING 12' X b' MARINGE UPT (FL-2 HIRLIA - (505P) PLOOPING 12' X b' MARINGE UPT (FL-2 HIRLIA - (505P) PLOOPING 12' X b' MARINGE UPT (FL-2 HIRLIA - (505P) PLOOPING 12' X b' MARINGE UPT (FL-2 HIRLIA - (505P) PLOOPING 2' X b' MARINGE UPT (FL-2 HIRLIA - (505P) PLOOPING 2' X b' MARINGE UPT (FL-2 HIRLIA - (505P) PLOOPING 2' X b' MARINGE UPT (FL-2 HIRLIA - (505P) PLOOPING 2' X b' MARINGE UPT (FL-2 HIRLIA - (505P) PLOOPING 2' X b' MARINGE UPT (FL-2 HIRLIA - (505P) PLOOPING 2' X b' MARINGE UPT (FL-2 HIRLIA - (505P) PLOOPING 2' X b' MARINGE UPT (FL-2 HIRLIA - (505P) PLOOPING 2' X b' MARINGE UPT (FL-2 HIRLIA - (505P) PLOOPING 2' X b' Y AB PARANA (WUDCR SIDELLA)
	Material Lype Material Description Rephynall DRYWAUL PRYWAUL DRP [WA]) Standard A''Xa'' PROPARA A''Xa'' Property DAY	 Material Type Material Description DBYWAUL DBA [WA]) S/STPM PRODAMA PROMA PRODAMA PRODAMA PROMA PRODAMA PRODAMA PROMA PROF TAR PAPPAL PROMA PROF TAR PAPPAL PROMA PRO
	 Material Lype DBYWAUL DBA [WA]) S/STPM DBYWAUL DBA [WA]) S/STPM PROBING 9"XG" GRY WAT (FBONT POINT 305F) FLOORING 9"XG" GRY WAT (FL-3 HITLIN- (505F) FLOORING 13"XB" MARKEN (AT (FL-3 HITLIN- (505F)) FLOORING 13"YB (1000 (1	 Material Type Material Description DBYWAUL DBA FWAD System PROBING 9"Xa" 9Ry WAT (FBOAT POBAT 305F) Randown 13"Xa" 9Ry WAT (FL-3 HITLIG (505F) Randown 13"Xa" MANNE WAT (FL-3 HITLIG (505F) Randown 13"Xa" WAT (70-3 HITLIG (505F) Randown 13"XB" MANNE WAT (70-3 HITLIG (505F) Randown 13"XB" (70-3 HITLIG (70-3 HITLIG (505F) Random 13"YB" (70-3 HITLIG (70-3 HITLIG (70-3 HITLIG (505F) Random 13"YB" (70-3 HITLIG (70-3 HITLIG (70-3 HITLIG (70-5 HITLIG (70-3 HITLIG (70-3 HITLIG (70-5 HITL
	 Material Lype DBYWALL DBA WADI) S/STEM DBYWALL DBA WADI) S/STEM PROBLAG 9"XG" GRAY UAT (FROAT PORALT 305F) FROADING 9"XG" GRAY UAT (FL-3 HITLUL (505P) FROADING 13" X b" MATTA (AAT (FL-3 HITLUL (505P) FROADING 13" X b" MATTA (AAT (FL-3 HITLUL (505P) PROADING 13" X b" MATTA (AAT (FL-3 HITLUL (505P) PROADING 13" X b" MATTA (AAT (FL-3 HITLUL (505P) PROADING 13" X b" MATTA (AAT (FL-3 HITLUL (505P) PROADING 13" X b" MATTA (AAT (FL-3 HITLUL (505P) PROADING 13" X b" MATTA (AAT (FL-3 HITLUL (505P) PROADING 13" X b" MATTA (AAT (FL-3 HITLUL (505P) PROADING 13" X b" MATTA (AAT (7000 (505P) PROADING 13" X b" MATTA (7000 (505P) PROADING 13" X b" MATTA (7000 (7	 Material Lype Material Description DBYWAUL DBA WADI) S/STRM PRANDUL DBA WADI) S/STRM PRANDUL DBA WADI) S/STRM PRANDUM PRANDUM PLAN SPEAN UAT (FL-3 HUrlun - (50SP) PLANDUM PL
	 Material Lype DBYWALL DBYWALL DBYWALL DBAWALL DBAWALL<	 Material Type PBYWBIL DBPWBIL DBPWBIL DBPWBIL DBPWBL DBPWBL
	 Material Type PBYWNUL DBRWN) SYSTEM PBYWNUL DBRWN) SYSTEM PLONDING 9"XG" 9Pey UAT (FD-A BAHBOON WYS FLONDING 13"X 10" AMA SPECH UNT (FL-A BAHBOON WYS FLONDING 13"X 10" MAINE UAT (FL-A HINTUR - (GOSP) PLONDING 13"X 10" BUNCH BOOTH BOOF SHINGLS STRUL POOF AND PATERU (MOCR SIDELNG) 	 Material Type Material US PBYWALL DBAMAIL DBAMA SIRUL BANG MATA <l< td=""></l<>
	 Material Lype Material Lescription DBYWNUL DBRWD) S/STBM PLONING 9"XG1" GRUN VAT (FRONT PORUT 305F) FLONDING 9"XG1" GRUN SPECH WAT (FL-3 HURLIN- (505F) FLONDING 13"X13" MAHTRE (VAT (FL-3 HURLIN- (505F) FLONDING 30"FLA POOF FAD PAREN STRUL POOF FAD PAREN STRUL POOF FAD PAREN STRUL POOF FAD PAREN 	 Material Type Material US PBYWBUL DBR WAD PRYWBUL DBR WAD SSTEPA MART (FBOAT POBALT 305F) FLOORING PLOORING PLO
	 Material Lype PBYWALL DBYWALL DBYWALL DBYWALL DBAMDI DBYWALL DBAMDI DBYWALL DBAMDI DBYWALL DBAMDI SPELLE BANDI Material Description 	 Material Type Material Lype DBYWAUL DB
	 Material Lype PBYINALL DBYINALL Material Description <l< td=""><td> Material Type Material Description DBYWAUL DBD (WD1) SYSTEM PROBING 9", Xal' 9RU WAT (FBOAT POBUT 305F) FLOORING 9", Xal' 9RU WAT (FL-3 HUTLU- (505F) FLOORING 13" X 13" TBM SPEAN UNT (FL-3 HUTLU- (505F) FLOORING 13" X 13" TBM SPEAN UNT (FL-3 HUTLU- (505F) FLOORING 13" X 13" TBM SPEAN UNT (FL-3 HUTLU- (505F) POOFING 13" X 13" TBM SPEAN UNT (FL-3 HUTLU- (505F) POOFING 13" X 13" TBM SPEAN UNT (FL-3 HUTLU- (505F) POOFING 13" X 13" TBM SPEAN UNT (FL-3 HUTLU- (505F) POOFING 13" X 13" TBM SPEAN UNT (FL-3 HUTLU- (505F) SPENS 13" Y 13" TBM POPLAL (MDER SIDELUS) </td></l<>	 Material Type Material Description DBYWAUL DBD (WD1) SYSTEM PROBING 9", Xal' 9RU WAT (FBOAT POBUT 305F) FLOORING 9", Xal' 9RU WAT (FL-3 HUTLU- (505F) FLOORING 13" X 13" TBM SPEAN UNT (FL-3 HUTLU- (505F) FLOORING 13" X 13" TBM SPEAN UNT (FL-3 HUTLU- (505F) FLOORING 13" X 13" TBM SPEAN UNT (FL-3 HUTLU- (505F) POOFING 13" X 13" TBM SPEAN UNT (FL-3 HUTLU- (505F) POOFING 13" X 13" TBM SPEAN UNT (FL-3 HUTLU- (505F) POOFING 13" X 13" TBM SPEAN UNT (FL-3 HUTLU- (505F) POOFING 13" X 13" TBM SPEAN UNT (FL-3 HUTLU- (505F) SPENS 13" Y 13" TBM POPLAL (MDER SIDELUS)
	 Material Lype PBY WALL DBY WALL <l< td=""><td> Material Type Material Lype DBY WILL DBY WILL</td></l<>	 Material Type Material Lype DBY WILL DBY WILL
	Material Lype Material Description Restart Lype DBY WILL DBR WIDI) SYSTEM PRINDING Material Description Material Description PRINDING Material Description Material Description PRINDING MATCH VAT TEDONT PORAL PRINDING MATR VAT TEDONT PORAL DOST PRINDING 121'X10' TAN SPECAL UAT TEL-3 RIATUR- PRINDING 12'X10' TAN SPECAL UAT TEL-3 RIATUR- CostP PRINDING 12'X10' TAN VAT TEL-3 RIATUR- CostP PODATUR 12'X10' EUACH VAT TEL-3 RIATUR- CostP PODATUR 12'X10' EUACH VAT TEL-3 RIATUR- CostP PODATUR 12'X10' EUACH EUACH EUACH EOST EOST PODATUR PODATUR-S PODATUR-S EUACH EUACH EUACH SIRUL PODAT PODATUR CAUDAD EUACH	 Material Type Material Type DBYWALL DBRWD) SYSTEM PROBING 9", Xa", 9Rey UAT (FBOAT PORAH 305F) FLOORDING 9", Xa", 9Rey UAT (FL-3 HIPHu- (505F) FLOORDING 12", XB", WATAR UAT (FL-3 HIPHu- (505F) FLOORDING 12", XB", WATAR UAT (FL-3 HIPHu- (505F) PLOORDING 12", XB", YA" PLOORDING 200, 100000 (1000000000000000000000000000
	 Material Lype DBYWALL DBD WAI) SYSTEM DBYWALL DBD WAI) SYSTEM PROBING 9"XG" 9RU UAT (FBOAT PORALT 305F) FLOORING 9"XG" 9RU UAT (FL-2 HIPTLA- (505F) FLOORING 13"XB" WAITLE (1977 (FL-2 HIPTLA- (505F)) FLOORING 13"XB" WAITLE (1977 (FL-2 HIPTLA- (505F)) PLOORING 13"XB" WAITLE (1970 (1005F)) PLOORING 13"XB" WAITLE (1970 (1005F)) 	 Material Type Material Type DBYWBU DDD WD1) SYSTEM PROBING 9"X6" 9RV UAT (FBOAT POBALT 305F) FLOORING 9"X13" TON SPECH UAT (FL-2 HI)FLu- (505F) FLOORING 13"X13" TON SPECH UAT (FL-3 HI)FLu- (505F) FLOORING 13"X13" TON SPECH UAT (FL-3 HI)FLu- (505F) PLOORING DOOF SHINKLS POOFING DOOF TAR PARA
March 1961 March	 Material Lype Material Description PBYWAUL DBD MD1) SYSTEM PDRYMAUL DBD MD1) SYSTEM PDRYMAUL DBD MD1) SYSTEM PDRNMA 911 XG1 GRA UNT (PL-3 HITCHAL (50SP) PLODIALA BOOF JAD DACH PLODIALA BOOF JAD DACH PLODIALA POST JAD DACH 	 Material Lype Material Lype DBYWAUL DBD WADI) SYSTEM PDRYWAUL DBD WADI) SYSTEM PDRYWAUL DBD WADI) SYSTEM PDRYWAUL DBD WADI) SYSTEM PDRYWAU DBD WADI PDRYWAU DDD WADI PDRYWAU DDDF PDRYWAU DDDDF PDRYWAU DDDDF PDRYWAU DDDDF PDRYWAU DDDDDF PDRYWAU DDDDDDDDDDDDDDDDDDDDDDDDDDDDDDDDDDDD
BBVCH TAB POTTABUL (UNDER	 Material Lype Material Description DBYWAUL DBD WUDI) SYSTEM PROPAUL DBD WUDI) SYSTEM PROPAUNI D'X/D', TAN SPECH WOT (FL-2 HURLIN- (50SP) PROPAUNI D'X/D', WANTH (MAT (FL-2 HURLIN- (50SP) PROPAUNI D'X/D', WANTH (MAT (FL-2 HURLIN- (50SP) PROPAUNI D'X/D', BUACH BODFINL DOD TAN DAPRO 	 Material Type Material Description DBYWAUL DBRWDI) SYSTEM PROPAUL DBRWDI) SYSTEM PROPAUN D'X/D', TAN SPECH WOT (FL-2 HINTUR (50SF) PROPAUN 13'X/D', WHINE (197 (FL-2 HINTUR (50SF) PROPAUN 13'X/D', WANNE WIT (FL-2 HINTUR (50SF) PROPAUL BOOF SHINGE WAT (FL-2 HINTUR (50SF) BOOFINE DOOF SHINGE
BAVEN TAB POSTAQU (UNDER	Material Lype Material Description Recrait Lype DBYWAUL DBA WAI) SYSTEM PROPENDING A"Xa" GRY UAT TBOAT DOBAT PROPENDING A"Xa" GRY UAT TBOAT DOBAT DOST PROPENDING A"Xa" GRY UAT TBOAT DOST DOST PROPENDING A"Xa" TAN SPECH UAT TAN DOST PROPENDING 13" X 13" TAN SPECH UAT TAN TAN PROPENDING 13" X 13" TAN SPECH UAT TAN TAN PROPENDING 13" X 13" TAN SPECH UAT TAN TAN PROPENDING 13" X 13" TAN TAN TAN TAN PROPENDING 13" X 13" TAN TAN TAN PROPENDING 13" X 13" Mathematic TAN PROPENDING 13" X 14" 14" X 14" <	Material Type Material Description Recrait Type PBYWAUL DB/D W/D1) S/STPC/M PBYWAUL DB/D W/D1) S/STPC/M PBOAT POBAL PCD/D1/Meg P'', X/D' S/PC/M PDOAT POBAL 2057 PCD/D1/Meg P'', X/D' S/PC/M PDOAT POBAL 2057 PCD/D1/Meg P'', X/D' TA/A S/PC/M PDOAT 2057 PCD/D1/Meg 12', X/D' TA/A C/PL-2 H/A/M (5057) PCD/D1/Me 12', X/D' NAMARAB V/D (A'-3 H/A/M (5057) PCD/D1/Me DOAT DOAT DOAT DOAT (2057) PDOAL DOAT DOAT DOAD DOAD
BBNCH TAB POTTAGU (MNDAR	 Material Lype Material Description DBYINAUL DBP W/D1) SYSTEM PROMINAL DBP W/D1) SYSTEM PROMINAL DBP W/D1) SYSTEM PROMINAL DBP W/D1 SPECH W/D1 (PL-2) HITLLI- (50SP) PROMINAL DDAT DDALH D0SP) PROMINAL DDALH WATCH (PL-2) HITLLI- (50SP) PROMINAL DDAT POINTER (20SP) PROMINAL DDAT POINTER (PL-2) HITLLI- (50SP) PROMINAL DDAT POINTER (PL-2) HITLLI- (50SP) PROMINAL DDAT POINTER (PL-2) HITLLI- (50SP) PROMINAL DDAT POINTER (PL-3) HITLLI- (50SP) 	 Material Type Material Type DBYINBUL DBYINBUL DBYINBUL DBAB WAII) SYSTEM PRONT POBLIT BODA PLODING PLODING
BACH TAR NATER (NNDER	Material Type Material Description Readentype DBYW/BUL DBA MADI) SYSTEM PRONDING M'XG' GRUJ VAT TBOONT DORAH PRONDING M'XG' GRUJ VAT TBOONT DORAH DOST PRONDING M'XG' GRUJ VAT TBOONT DORAH DOST PRONDING 13' X Ja'' TAM LAT (FL-2) HUTLU- (GOST) PRONDING 13' X Ja'' MANNE VAT (FL-3) HUTLU- (GOST) PRONDING 13' X Ja'' MANNE VAT (FL-3) HUTLU- (GOST) PRONDING 13' X Ja'' MANNE VAT (FL-3) HUTLU- (GOST) PRONDING 13' X Ja'' BUACH BODF SHINHS VAT (FL-3) HUTLU- (GOST) PRONDING 13' X Ja'' BUACH BODF SHINHS VAT (FL-3) (GOST)	Material Type Material Description Rectar Type DBYWAU DBP MADI) SYSTEM PROMPING PN/NDI DAPT CPL-2 PROMPING D1' X bi<
Post tale parteau (MDER	Material Lype Material Description Remaining PPYWAUL DBP MADI) S/STPM PROPANA PMADI DPYWAUL DBP MADI) S/STPM PROPANA PMADI DPA PDAL DDSF PROPANA PMADI DPA PDAL PDSF PROPANA PMADI LAT CPL-3 PMADI PROPANA PMADI LAT CPL-3 PMADIA PROPANA PMADIA LAT-3 PMADIA CPC-3 PROPANA PMADIA LAT-3 PMADIA CPC-3 PROPANA PMADIA CPC-3 PMADIA CPC-3 PROPANA PMADIA CPC-3 PMADIA <td> Material Type Material Up DBYWBU DBDWD SYSTEM PBYWBU DBDWD SYSTEM PROBING 9"XG" GRY VAT (FROM POBUL 305F) PROBING 9"XG" GRY VAT (FL-3 HURL (GSF) PRODAW 13"XB" WATAL (FL-3 HURL (GSF) PRODAW 13"XB" WATAL (FL-3 HURL (GSF) PRODAW 13"XB" WATAL (FL-3 HURL (GSF) PRODAW 2014 POST SHMULS </td>	 Material Type Material Up DBYWBU DBDWD SYSTEM PBYWBU DBDWD SYSTEM PROBING 9"XG" GRY VAT (FROM POBUL 305F) PROBING 9"XG" GRY VAT (FL-3 HURL (GSF) PRODAW 13"XB" WATAL (FL-3 HURL (GSF) PRODAW 13"XB" WATAL (FL-3 HURL (GSF) PRODAW 13"XB" WATAL (FL-3 HURL (GSF) PRODAW 2014 POST SHMULS
Post tala partea Berch tala parteau (MDER	Material Lype Material Description Rectain Lype DBYWAUL DBAWAN SVSJPM PLODBING PN'XGI' GRUN SVSJPM PLODBING P''XGI' GRUN SVSJPM PLODBING P''XGI' GRUN SPECH UNT PLODBING P''XGI' GRUN SPECH UNT GRUN PLODBING 12''XJa'' TAN SPECH UNT GLUN PLODBING 12''XJa'' TAN CPU-2 BAHBOOM WTS PLODBING 12''XJa'' TAN CPU-3 BAHBOOM WTS PLODBING 12''XB'' TAN CPU-3 HINLU- GOSP) PLODBING 12''XB'' VAT CPU-3	 Material Type Material Type PBYWBU DBYWBU DBYWBU DBYWBU DBNMD SVSJPM PLODBING PLODBI
Post tale parteau (IMDER	Recrailing Material Lescription PBYWAU DARWD) SYSTEM PROBING 9"Xa" 9rey UAT (FBOAT PORAH 305F) FLOORING 13"X13" TAN SPECH UAT (FL-3 HIJTLIA- (505P) FLOORING 13"X12" WATTAL (197- (FL-3 HIJTLIA- (505P) FLOORING 13"X12" WATTAL (197- (FL-3 HIJTLIA- (505P) PLOORING 13"X12" WATTAL (197- (FL-3 HIJTLIA- (505P) PLOORING 13"X12" WATTAL (197- (FL-3 HIJTLIA- (505P) MOLTHUL DARM	Material Type PBYWBU DBRWD) S/STPM PBYWBU DBRWD) S/STPM PROPANA 9"Xa" 9Ry VAT (FBOAT POPAL) 3057) Ranow 13"Xb" 7AN SDECH WOT (FL-3 HIJrlu- (5057) FLOOPING 13"XB" WATAR VAT (FL-3 HIJrlu- (5057) PLOOPING 13"XB" WATAR VAT (FL-3 HIJrlu- (5057) PLOOPING 13"XB" WATAR VAT (FL-3 HIJrlu- (5057) PLOOPING 13"XB" 0057)
PAPTING POST JAR PAPER SIRING BAVH JAB PATERN (INDER	e Material Lype Material Description PBYWAUL DBBWD] SYSTEM PROBING 9"X0" 9Rev UAT (FDOM POBUL 3057) PROBING 13"X13" TON SPECH WAT (FL-3 HINTIN- (5059) PLOOPING 13"X13" WATTING (71-3 HINTIN- (5059) PLOOPING 13"X13" WATTING (71-3 HINTIN- (5059) A ALLO BLACH BURGH (7057)	 Material Type Material Type DBYWAU DB WAI) SYSTEM PROBING 9" Xa" 9Rey VAT (FBONT PORAH 3057) FLOORING 9" Xa" 9Rey VAT (FBONT PORAH 3057) FLOORING 12" X 12" MAHAR VAT (FL-3 HINTUR (5058) FLOORING 12" X 12" MAHAR VAT (FL-3 HINTUR (5058) FLOORING 12" X 12" MAHAR VAT (FL-3 HINTUR (5058)
BORTING POOF SHINGLYS BORTING POOF TAR PAPER SIRING BRICH TAR PATER (MNDER	 Material Lype PBYINDIL PBONT PB	 Material Type Material Type DBYINDIL DBYINDIL
BOOFING POOF SHINGLAS BOOFING POOF TAR PAPER SIRING BANG (MUDER	 Material Type Material Description DBYWAU DBYWAU DBYWAU DBYWAU DBAWAI DBAWAI	 Material Type Material Type DBYWAU DBYWAU DBYWAU DBYWAU DBAWAD SAMPON MATERIA MATERIA<
BORTHUL BOOST SHINGLAS BORTHUL BOOST TAR PARAR SIRIUS BRUCH TAR PATTARU (UNDER	 Material Type DBYWAU DBRWDI SYSTEM PROPINAL DBRWDI SYSTEM PROPAN D'X SIEN 	 Material Type Material Description DBYWBU DBRWD SYSTEM PROPENDING 9", XG1 GPU VAT (PDONT PORCH 305F) PROPENDING 9", XG1 GPU VAT (PDONT PORCH 305F) PROPENDING 13", XD1 TAN SPECH WAT (PL-3 HINTUR (S05F)) PROPENDING 13", XD1 MANDE VAT (PL-3 HINTUR (S05F))
BORTING BOOF SHINGLIS BORTING BOOF TAR PARA SIRING BRUH TAR PARA SIRING BRUH TAR PARA	 Material Lype DBYWAUL DBRWAI) SYSTEM PBYWAUL DBRWAI) SYSTEM PROPANAL DBRWAI) SYSTEM PROPANAL DBRWAI) SYSTEM PROPANAL DBRWAI OBLIT 305F) PROPANAL JA'XIA' TAN SPECH WAT (PL-2 HIDROM (445) PROPANAL JA'XIA' DAT (FL-3 HIDROM (445) PROPANAL JA'XB' WAT (FL-3 HIDROM (455F) 	 Material Type Material Type DBYWAUL DBWWAUL DBYWAUL DBWWAUL DBWWA
BOOTH BOOF SHINGLS BOOTH BOOF TAR PAPER SIRING BAVE TAR PAPER SIRING BAVE TAR PAPER BAVE TAR PAPER	 Material type Material Description DBYINDL <l< td=""><td> Material Type Material User DBYINDL DBYIN</td></l<>	 Material Type Material User DBYINDL DBYIN
BOORNUL BOOST SHINULS BORRNUL BOOST JAR PAREA SIRINS BANKH TAR PAREAR (INDER SIDEINS)	 Material Lype Material Lype DBYWAU DBYWAU DBYWAU DBNM DBNM SVSJPM TRONAND A"Xa" SNSJPM TAN SPECH TAN TAN	 Material Type Material Lype DBYWAU DBYWAU DBYWAU DBYWAU DBAWAN SPECH MARCHAN SPECH MARCHAN SPECH MARCHAN SPECH
BODATINE BODE SHINKLS BODATINE BODE SHINKLS BODATINE POST TAR PARAR SPEUS BAVIN TAR PARAR (INDER SIDELINS)	Le Material Lype Material Description PAYWAUL DRP (MD) SYSTPM PLODBING 9"XG" 9Rev UAT (FBONT PORVH 3057) PLODBING 9"XG" 9Rev UAT (FL-2 Right 3057) PLODBING 13"XB" WHAT (MT (FL-3 Right- (5059)) CLOBING 13"XB" MATA (77 (FL-3 Right- (5059))	 Material Type Material Description DBYWBU DBYWBU DBRWD DBRWD SYSTEM PLODBING PLOD
DOORNE DOOF SHINER UNI (H. 2 MIRHOU (DOORNE DOOF SHINERS DOORNE DOOF TAR PARA SPENS BAVER TAR PARA SPENS BAVER TAR PARA SPENS BAVER TAR PARAA (UNDER SIDELNS)	 Material Lype Material Lype DBYWAU DBYWAU DBYWAU DBYWAU DBYWAU DBAWAU DBAWAU DBAWAU DBAWAU DBAWAU DBAWAU DBYWAU <li< td=""><td> Material Type Material Description DBYWAU DBYWAU DBYWAU DBAWAI DBAWAI SYSTEM APAMA APAMA</td></li<>	 Material Type Material Description DBYWAU DBYWAU DBYWAU DBAWAI DBAWAI SYSTEM APAMA APAMA
PLODAINY 13' 4 b' MARANDE VAT (R2 HITCHAN (2) BOOTING BOOSF SHINCLAS BANKL POOSF TAR PAPERA SIRILS BANK TAR PAPERA (UNDER SIDELING)	· Material Lype Material Description PAYWAUL DRP [WD]) SYSJPM PROPANAJ 9"Xa" GRY VAT (FBONT POPAL) 305F) PROPANA 12"X12" TAN SPEAN WAT (FL-2 RIMBOON (45 FLOOPANG 12"X12" WATT (71- (71-3 RIMBOON (45)	- Material Type Material Description PBYWBUL DBP W01) SYSTEM - PLODBING 9"XG" GREY VAT (FBONT POBLIT 305F) - PLODBING 12"X12" TAN SPECH WAT (FL-2 HIDDEN (45 FLOOPBING 12"X12" WATTE (127 (FL-2 HIDDEN (45)
Frannin IJ' X b' Manue VAT (R.3 HITCHIN (A BOOTING POST SHINCHS PORTILL POST TAR PAPER SIRING BOUT TAR PAPER SIRING BOUT TAR PAPER BOUT TAR PAPER BOUT TAR PAPER BOUT TAR PAPER BOUT TAR PAPER BOUT TAR SIDELLING INDER SIDELLING	Reprind type Material Description PPYWAUL DRP [WD]) SYSTEM PROPANA 9"Xal GRY VAT (TODANT 2032) Reprind 13"X13" TAN SPECH WAT (T-3 12) FLOODANG 13" XD" IN ALM LAT (C) 12" 301/1000 (43)	 Material Type Material Upper DBYWBU <!--</td-->
Flammer 12' 2 b' Manue VAT (R. 3 HERLIN (BOORING BOOST SHING) (R. 3 HERLIN (BOOST SHING) BOORING POST SHINGLS BORKIL POST TAR DAPPER SIRVIL POST TAR DAPPER (UNDER SIDELNS)	in Material Lype Material Description PAYWAUL DBP WAI) SYSTEM PROPANA 9"Xa" 9Per VAT (TODACH 305F) PROPANA 13"X13" TAN SPECH WAT (TL-2) BAHBOON (45)	 Material Type Material Type DBYWAU DBYWAU DBYWAU DBAWAI DBAWAI SYSTEM Annolves Annonves
PLAJANIE VIATILE VIATIL (TU-3 HIMUL) PLAJANIE 12' X b' MARTAN VAT (PL-3 HIMUL) PAOFINE POST SHINULS PAOFINE POST TAR PARA SIRING BAVE TAR PARAR SIRING BAVE TAR PARAR SIRING BAVE TAR PARAR SIRING BAVE TAR PARAR	PBYWBUL DBBWBI) SYSTEM PROBINE OBBWBI) SYSTEM RODBINE 9"Xa" GRY VAT (TBOAT PORCH 3052) RODBINE 13"X12" TAN SPECH UPT (TL-2) BATHBOON (435	Raterial Type Material Description PPYWBUL DBPWDI) SYSTEM PLODBING 9"Xal' GRY VAT (PDONT PODALT 3057) RODBING 13'X12" TAN SPECH UPT (PL-2) BAHBOON (435
FLOORING 13' X B" WATTL (197 (FL-2 HINTIN- (PLOORING 13' X B" BUNG VAT (FL-2 HINTIN- (BOORING POOF SHINGLAS BORING POOF TAR PARA SIRVIS BAVK TAR PARAD (INDER SIDELNS) SIRVIS BAVK TAR PARAD (INDER SIDELNS)	· Material Lype Material Description PAYWAUL DBP WAI) SYSTEM PLODAINA 9"Xa" 9Per VAT (TODAI) 305F) RODAIN 13"X13" TAN SPECH WAT (TI-2 RODAI) 445	- Material Type Material Description PAYWAUL DBP WOI) SYSTEM PLODAINA 9"X0" 9Per VAT (FOONT POPUL 3052) RODAIN 12"X13" TAN SPECH WAT (FL-2 ROTHBOOM WAS
Flazierung 12' × 12' Martine (197- (FL-3 Hintur- (5058)) Flazierung 12' × 13' × 13' Martine (12' × 13) Baofine Bast Shineus Barker Past Ana Martin Sierus Barch Fals Parteau (UNDER SIDErus)	· Material Type Material Description PBYWBUL DBBWBI) SYSTEM - PLODBING 9"XG" 9Per VAT (FBONT POPALIT 303F) RODBING 13"X13" TAN SDOLM (AT CED 2014 0000 /14)	- Material Type Material Description PBYWBUL DBBWBI) SYSTEM - PLODBING 9"XG" GRY UNT (FBONT PODALT 303F) RODBING 13"X13" TAN SDOLM (NOT COD 20110000 /114)
Flazierus 12' × 12'' MARTE (1977 (FL-3 Hirtur (5058)) Plazierus 12' × 12' Martinger (112 - Hirtur (5058)) Boortus Poost Shinchs Borkus Poost tala partiau (UNDER SMRIMS) Sileius Berch Fall Partiau (UNDER SMRIMS)	E Material Type Material Description PAYWAUL DAP [WD]) SYSTPM PROPING 9"XG" GRY UAT (FDONT TRODAND 12121212 + 42, 50, 102 02	- Material Type Material Description PAYWAUL DBB WAN SYSTEM - PLODBING 9" XG" 9Per VAT (PBONT PLODBING 121211 + 121 - 201 - 22 - 22
FLOORING 13' X B' MANTE (MATE (MATE (FL-3 HIPPED (MATE) FLOORING 13' X B' MANTE (MAT (FL-3 HIPPED (EOSE) RUCORING 13' X B' MARTER (AT (FL-3 HIPPED (EOSE) BOOFING POOF TAR PARA BOOFING POOF TAR PARAR SPRILE POOF TAR PARAR SPRILE BOUCH TAR PARAR	E Material Type Material Description PBYWBUL DBBWBI) SYSTEM PLADBING 9"XG" GRY UBT (70007	- Material Type Material Description PBYWBUL DBBWBI) SYSTEM - PLODBING 9"XG" GRY UBT (PBONT
The Alor TAN Spech UNT (FL-2 BAHBORN (475 FLOORING 10" × 10" (AAT (FL-3 HITHIN- (5058)) FLOORING 12" × 10" MANTIR (1997 (FL-3 HITHIN- (5058)) BOORING 12" × 10" MANTIR (AAT (FL-3 HITHIN- (5058)) BOORING DOSF SHINKLS POORING DOSF SHINKLS SPRING DOSF TAR PAPERA (100000 SINDING))	- Material Type Material Description PAYNAUL DAP (WA)) SYSTEM - PLODAND 9"X0" GRY UAT (PDONT	- Material Type Material Description PBYWAUL DBBWAN SYSTEM - PLODBING 9"XG" GRY UNT (PDONT
 Kaonen J. X Ja" TAN Spech UAT (FL-2 BAHDOOM (445) Flazialing Ja" X Ja" WAITL (VAT (FL-3 Hildua (5058)) Flazialing Ja" X Ja" WAITL (VAT (FL-3 Hildua (5058)) Plazialing Ja" X Ja" WAITL (VAT (FL-3 Hildua (5058)) Banki Poost The Paltera Sileius Banki Tale Paltera Sileius Banki Tale Paltera Indone Sileius) 	E Material Type Material Description PAYWAUL DRP [WD]) SYSTPM PLODBING 9"X0" GPUI UAT TADAT	- Material Type Material Description PPANAUL DRP [WD]) SYSTPM - PLODBING 9", XG" GPU, UAT (PRONT
 Reconstrict 121'X 121' X 131' X 131	- Material Type Material Description PROPINAL DRP [W/0]) SYSTPM PROPINAL 9"X0" 9PUI 1/47 (TDDAR	- Material Type Material Description PAYWAUL DAP [W/D]) SYSTPM - PLODBING O'' XG' GAVI 1/AT (TDDAF
 Randry 13''X13'' TAN Spech UNT (PL-3 RINDOM (WS) FLADIALUG 13''X12'' WATTLE (MAT (FL-3 RINDUM (WS) RUDDALUG 13''X12'' MATTLE (MAT (FL-3 RINDUM (ROSE) RODALUG 13''X12'' BURCH RODALUG 13''X12'' RUDAL RUDAR RUDAL RUDAR RUDAL RUDAR RUDAL RUDAR RUDAR RUDAR RUDAR RUDAR RUDAR RUDAR<td>E Material Type Material Description PAYWAUL DB P WAT STEM PLODAN ON XAT OD 1 AND AND AND AND AND AND AND AND AND AND</td><td>Raterial Type Material Description PAYWAU DAP WAT STOM</td>	E Material Type Material Description PAYWAUL DB P WAT STEM PLODAN ON XAT OD 1 AND	Raterial Type Material Description PAYWAU DAP WAT STOM
 Ramani 12' X 12' A 12' X 12' A 12' X 12' A 12' X 12	in Material Type Material Description PBYWBUL DBB WBI) SYSTEM FD20124 Bit 201 BC	in Material Type Material Description PBYWBUL DBB WD1) SVSTPM DDAWBUL DBB WD1) SVSTPM
Reconstruction of the Specific POM POPALIT 2057) Reconstruct 12' × 12" MATTIC (197 (FL-3 HIRTING (475) Reconstruct 12' × 12" Mathing VAT (FL-3 HIRTING (2058) BOOFING 2037 SHILLIS BOOFING 2037 SHILLIS BOOFING 2005 AND PAPER STRUCT 2005 AND 201900 (100000 SIDRING) STRUCT 2005 AND 201900 (100000 SIDRING)	ie Material Type PBYWAUL DBB WAN SY	· Material Type le DAYWAUL DAR WAN SY
 RUDBING MARING MARING MARING AND AND AND AND AND AND AND AND AND AND	ie Material Type DBYWAUL DBB WAN SV	· Material Type le DAYWAUL DAP Wall SY
 Harriand G'' Al' Gray ' UAT (FBOAT POBAT) 3057) Flasmanni 12' X 13'' TAN Spean UAT (FL-3 Hickin - (5058)) Flasmanni 12' X 13'' WAHAR (MAT (FL-3 Hickin - (5058)) Paophine 12' X 13'' Mallingue UAT (FL-3 Hickin - (5058)) Boothine Boat Shinchs Boothine Boat Jan (100000 (100000 (100000)) 	PRYMALL DRAWD1) SV	PBYWALL DBBWN1) SV
 PLOBING 9"X, Xa", 9Ry WAT (FRONT POBLIT 3057) FLOORING 13" X 13" TAN SPECH UAT (FL-2) HUTU- (5058) FLOORING 13" X 13" MATTIC (XAT (FL-3) HUTU- (5058) FLOORING 13" X 13" MATTIC (XAT (FL-3) HUTU- (5058) BOOFILL BOOF SHINKE VAT (FL-3) HUTU- (5058) BOOFILL BOOF SHINKE VAT (FL-3) HUTU- (5058) SPENS BOUH TAR PAPER SPENS BOUH TAR PAPER SPENS BOUH TAR PAPER 	DBYWALL DBB BADT SV	DBYWALL DBB BADT SV
 PICABING 911/501 (1921 (1977 (FBONT PORUT 3057)) PLEABING 131 X 131, TON SPECIA UPT (FL-2 HIJHLIG (SCSP)) PLEABING 131 X 131, TON SPECIA UPT (FL-2 HIJHLIG (SCSP)) PLEADBING 131 X 131, X 131,	DRVINAL DRVINAL DRD FAMI	DRVINAL DAVAIL DAVI DAVIN
 Planeline 9", Xai "An" (Per VAT (FROM PORUH 3057) Flanenini 13", X13", TAN Spech UAT (FL-3 Hirtur- (5058) Flanenini 13", X13", MHM. UAT (FL-3 Hirtur- (5058) Plannini 13", X13", MAMANG UAT (FL-3 Hirtur- (5058) Bank Post Shinchs Sieus Bank Tala Paltera (MOCR SIDELLS) 		Material Type
 Reprind The Viel Jey VAT (FROM PORUH 3052) Ramoni 13' X 13' TAN Spech UNT (FL-3 Histon 145) Russing 13' X 13' Manue VAI (FL-3 Histon 145) Russing 13' X 13' Manue VAI (FL-3 Histon (6050) Russing Bark The Patron (10000 Species) Species Bark The Patron (10000 Species) 		Material Type
VERMAN VERMUN JAR (FROM PORT 2057) Randing 9"Xa" Jey VAT (FROM PORT 2057) Ranni 13"X13" TAN Spech VAT (FL-3 Hirtur (5057) Ranni 13"X13" WATT (MT (FL-3 Hirtur (5057) Ranni 13"X13" WATT (MT (FL-3 Hirtur (5057) BOOTH BOOT AN PORT (MDER SIDENS) BOOTH POST TAR PAPER SPENS BOVE TAR PAPER SPENS BOVE TAR PAPER	Material Lype	Material Type
VEYMAUL VEREWOID SYSTEM Renaminal 9"Xa" Grey VAT (FROM PORNH 2057) Renaminal 12"X13" TAN Spech UAT (FL-2 Histur- (5058) Floorence 12"X13" MATTIN (127 (FL-2 Histur- (5058) Ploorence 12"X13" MATTIN (127 (FL-2 Histur- (5058) Booth 2005 SHINGLS BOOTH BOOF SHINGLS SPENS BOUGH TAB POTOOL (MUDER SIDELNG)	Material Lype	Material Type
PBYWALL DRP WAIL DRP WAT (FROM PORCH 2052) FLOORING 9"XG" GRY VAT (FL-3 HUT- (5052) FLOORING 12"XD" NAMAR VAT (FL-3 HUT- (5052) FLOORING 12"XD" NAMAR VAT (FL-3 HUT- (5052) POOFT W BOOFT YAD PARAA BANK POOFT AN PARAA SIRVE POOFT AN PARAA SIRVE POOFT AN PARAA SIRVE POOFT AN PARAA SIRVE POOFT AN PARAA	Material Lype	Material Type
PBYINGIL DBP (NO)) SYSTPM PROPING 91:XA! JPN (FROM PORIT JOST) PLASANNI 121:XA: JAN SPECH (NAT (FL-2 HIZHA- (50SP) FLASHUG 121:XB' MANTE (1977. (FL-2 HIZHA- (50SP) PLASHUG 121:XB' MANTE (1977. (FL-2 HIZHA- (50SP) BANK POST SHIMLS BANK POST TAR PARA SIRVIL POST TAR PARA SIRVIL POST TAR PARAA SIRVIL POST TAR PARAA	Material Lype	Material Type
DBYWALL DBD [Wall DBD [Wall DBD [Wall DBD [Wall DBD [Wall Planenne Planenne Planenne Planenne Planenne Planenne Planenne Planenne Planenne Planenne Planenne Planenne Planenne Planenne Planenne Planenne Planenne Planenne Planenne Planene Planene Planene Planene Planene Planene Planene Planene Planene Planene Planene Planene Plane	Material Lype	Material Type
DBYWALL DBP WAIL DBP WAIL DBP WAIL DBP WAIL DBP WAIL I ROBING A"Xa" And NAT (FL-3 HILL 303ABBOAN (445) I RODBING 13" X 13" AMAT (FL-3 HILL 303ABBOAN (455) I RODBING 13" X 13" AMAT (FL-3 HILL 303ABBOAN (455) I RODBING 13" X 13" MATA (MAT (FL-3 HILL (505) I RODBING 13" X 13" MATA (FL-3 HILL (505) I RODBING 13" X 13" MATA (FL-3 HILL (505) I RODFILL BOOF 131" BACH (ADOR SIDEN) (505) I RODFILL POOF 1312 PARCH (ADOR SIDEN) (505) I RODFILL POOF 1312 PARCH (ADOR SIDEN) (505) I RODFILL POOF 1312 PARCH (MOOR SIDEN) (505)	Material Lype	Material Type
PBYWALL DBP WAIL DDP WA	Material Lype	Material Type
DBYWALL DBP WALL DBP WALL DBP WALL DBP WALL Planeway 9"Xa" 9"Xa" 9"Xa" Planeway 12"X12" VAT (FROAR PORch 2031) Planeway 12"X12" VAT (FL-3 HUAL 2052) Planeway 12"X12" Planeway VAT Planeway 12"X12" Planeway (FL-3 HUAL 2052) Planeway 12"X12" Planeway (FL-3 HUAL 2052) Planeway Planeway VAT (FL-3 HUAL 2052) Planeway Planeway Planeway Planeway	Material Type	Material Type
 DBYINGIL DBD (NO1) S/STEM DBYINGIL DBD (NO1) S/STEM PLODRING 91:XG1 (DEV) UAT (FROM PORUL 305F) PLODRING 121:X121 UAT (FL-3 HURLING (BSF) PLODRING 121:X121 (FL-3 HURLING (BSF) 	Ivlaterial Lype	Material Type
 DAYWALL DAD (WOI) SYSTEM DAYWALL DAD (WOI) SYSTEM Planeing 9"Xa" (Pry WAT (FROM POTAL) 3052) Planeing 12"Xa" (MAT (PL-3 HIJLA- (5059)) Planeing 12"Xb" (MAT (PL-3 HIJLA- (5059)) PLODRING 12"Xb" (PL-3 HIJLA- (5059)) 	Material Type	Material Type
 PBYINGIL DBD MOT SYSTEM PBYINGIL DBD MOT SYSTEM PLORGING 9"X, Ka' PRU UAT (FL-2 HIJHA- (FL-2 HIJHA- (FC-3 FIJHA- (FL-3 HIJHA- (FC-3 FIJHA- (FC-3 FI	Material Lype	Material Type
 PBYWALL DAB WAIL SYSTEM PBYWALL DAB WAIL SYSTEM PLOORING 9", Ka' 9Rey VAT (FROM PORAH 2052) PLOORING 12' × 12" ANN SPECH WAT (FL-3 HURLIGE (5058) PLOORING 12' × 13" ANN SPECH WAT (FL-3 HURLIGE (5058) PLOORING 12' × 13" ANN SPECH WAT (FL-3 HURLige (5058) PLOORING 12' × 13" ANN SPECH WAT (FL-3 HURLige (5058) PLOORING 12' × 13" ANN SPECH WAT (FL-3 HURLige (5058) PLOORING 12' × 13" ANN SPECH WAT (FL-3 HURLige (5058) PLOORING 12' × 13" ANN SPECH WAT (FL-3 HURLige (5058) PLOORING 12' × 13" ANN SPECH WAT (FL-3 HURLige (5058) PLOORING 12' × 13" ANN SPECH WAT (FL-3 HURLige (5058) PLOORING 12' × 13" ANN SPECH WAT (FL-3 HURLige (5058) PLOORING 12' × 13" ANN SPECH WAT (FL-3 HURLige (5058) PLOORING 12' × 13" ANN SPECH WAT (FL-3 HURLige (5058) PLOORING 12' × 13" ANN SPECH WAT (FL-3 HURLige (5058) PLOORING 12' × 13" ANN SPECH WAT (FL-3 HURLige (5058) PLOORING 12' × 13" ANN SPECH WAT (70000 (10000 (10000) PLOORING 12' × 13" ANN SPECH WAT (70000) PLOORING 12' × 13" ANN SPECH WAT (70000 (10000) PLOORING 12' × 13" ANN SPECH WAT (70000) PLOORING 12' × 13" ANN SPECH 10' × 13" PLOORING 12' × 13" ANN SPECH 10' × 13" PLOORING 12' × 13" ANN SPECH 10' × 13" PLOORING 12' × 13" ANN SPECH 10' × 13" PLOORING 12' × 13" ANN SPECH 10' × 13" PLOORING 12' × 13" ANN SPECH 10' × 13" PLOORING 12' × 13" ANN SPEC	Material Lybe	Material Type
 PBYINALL DAP (M.O.1) S/STEM PROPINALL DAP (M.O.1) S/STEM PROPINAL 	Vigteria vne	Material Vine
 PBYWALL DBP [N0]) SYSTEPA PBYWALL DBP [N0]) SYSTEPA PROBING 9"X6" GPU VAT (FBOAT PORAT 305-) FLOORING 9"X6" GPU VAT (FU-3 HIPPLA- (505P) FLOORING 13"X13" TAN SPEAN UAT (FU-3 HIPPLA- (505P) FLOORING 13"X13" TAN SPEAN (1000R SIDELLA FLOORING 13"X13" TAN SPEAN (1000R SIDELLA) FLOORING 14" POOT TAN PARAN (1000R SIDELLA) 	VIDTOWID VID	Matowio Trino
e DBYWALL DBD MUN) SYSTEM DBYWALL DBD MUN) SYSTEM Randing 9".X6" 9Pey WAT (FEDAT POBUT 3057) Randing 9".X6" 9Pey WAT (FL-3 HUPU- (5059) Randing 13" X13" TAN Spech WAT (FL-3 HUPU- (5059) Randing 13" X13" TAN Spech WAT (FL-3 HUPU- (5059) Bantuk BOST VAT (FL-3 HUPU- (5059) Speck TAB PARA Speck TAB PARA		A statistic for the state of th
 DBYWALL DBD WIT) SYSTEM DBYWALL DBD WIT) SYSTEM PROBING 9"X0" TAN SPEAN WIT (FL-2 HINTUR- (505P) FLOORING 12"X12" MATTLE (FL-3 HINTUR- (505P) BOOFT HA BOOFT AND NATHLES BOOFT HA BOOFT AND NATHLES STRUK BOOFT AND PARALL (MUDER SIDELLY) 		
 Material Description PBYWALL DRP WALL PBYWALL DRP WALL PBYWALL DRP WALL PROBLAG PLOBLAG PLOBLAG PLOBLAG PLOBLAG PLOSTING PLOSTING		
 Material Description DBYWBUL DBP WIDI SYSTEM DBYWBUL DBP WIDI SYSTEM PBYWBUL DBP WIDI SYSTEM PBYWBUL DBP WIDI SYSTEM PBORMA DA'XDA' GRAY DBAH D05F) PLODBING DA'XDA' GRAY DDA' D05F) PLODBING DA'XDA' GRAY DATA (FL-3 HINTUR (505F)) PLODBING DA'XDA' (FL-3 HINTUR (505F)) PLODBING DAY SHINCH (100FR SIDENS) PLODBING DAY DATA (100FR SIDENS) 		
 Material Type DBYWAUL DBP WAII SYSTEM DBYWAUL DBP WAII SYSTEM PROBING 9"Xa" APN SPEAN UAT (FRONT PORAH 3052) PROBING 13"X13" TAN SPEAN UAT (FL-3 HURUL 'SOSP) PROSINNE 13"Y13" TAN SPEAN UAT (FL-3 HURUL 'SOSP) PROSINNE 13"Y13" TAN SPEAN UAT (FL-3 HURUL 'SOSP) PROSINNE 13" TAN PARA SHINALLA'S PROFILL POST TAR PARA (UNDER SIDENS) SPEULS BRUK TAR PORTARA (UNDER SIDENS) 		
 Material Type Material Type DBYWAUL DBYWAUL DBYWAUL DBYWAUL DBYWAUL DBAFWU DBYWAUL DBAFWU DBAFWU TAN SPEN TAN SPEN TAN SPEN TAN TAN<!--</th--><td></td><td></td>		
 Material Type Material Type DBYIMBUL DBYIMBUL<td></td><td></td>		
 Material Type Material Type DBYWAUL DBYWAUL DBYWAUL DBYWAUL DBYWAU DBWAU DBYWAU DBYWAU DBYWAU DBWAU DBYWAU DBWAU DBYWAU DBYWAU DBWAU DBWAU<!--</th--><td></td><td></td>		
 Material Type Material Type DBYWAUL DBP WUN SYSTEM DBYWAUL DBP WUN SYSTEM PROBING 9"X6" 9PW WAT (FBOAT POBUL 3057) PROBING 9"X6" 9PW WAT (FL-2 HUPU- (5057) PROMING 12"X12" NAMA SPECH UN (FL-3 HUPU- (5057) PROMING 25" SHULL PROMING 25" SHULL PROMING 25" SHULL SPRUL PROF TAR PARA UNDER SIDEURS) 		
 Material Type Material Type DBYINDIL DBYINDIL<td></td><td></td>		
Material Type Material Description Recrial Type DBY WARL DBA WAN) SYSTEM PRYWARL DBA WAN) SYSTEM PORAT 2057 PROBING 9"XAN" ORV WAT PORAT 2057 PROBING 9"XAN" ORV WAT PORAT 2057 PROBING 9"XAN" 12"XID" PAN PORAT 2057 PROBING 12"XD" MATA PAN PORAT 2057 PROBING 12"XD" PAN PAN PORAT 2057 PROBING 12"XD" PAN PAN PORAT 2057 PROSTING POST PAN PAN POST 20510 PROSTING POST PAN PAN POST 20510 PROSTING POST PAN PAN POST 2057 PROSTING POST PAN PAN POST 2050 PROSTING POST PAN POST 2000 <		
Material Type Material Description Recrial Type DBY WARL DBA WAN) SYSTEM PRYWARL DBA WAN) SYSTEM PORAT 2057 PROBING 9"XAN" ORV WAT PORAT 2057 PROBING 9"XAN" ORV WAT PORAT 2057 PROBING 9"XAN" 12"XID" PAN PORAT 2057 PROBING 12"XD" MATA PAN PORAT 2057 PROBING 12"XD" PAN PAN PORAT 2057 PROBING 12"XD" PAN PAN PORAT 2057 PROSTING POST PAN PAN POST 20510 PROSTING POST PAN PAN POST 20510 PROSTING POST PAN PAN POST 2057 PROSTING POST PAN PAN POST 2050 PROSTING POST PAN POST 2000 <		
 Material Type Material Type DBYWAUL DBD WUI) SYSTEM DBYWAUL DBD WUI) SYSTEM PLODRING 9"X0" OPLY WAT (FBOAT POBUT 3057) PLODRING 9"X0" OPLY WAT (FL-3 HURLIG- (5057) PLODRING 12"X12" MATHRE WAT (FL-3 HURLign- (5057) PLODRING 12"X12" MATHRE WAT (FL-3 HURLign- (5057) PLOTHUE DOST TAR DATED BOAT UL DOST TAR DATED Church 2005 TAR DATED SPRUL POST TAR PATED CHURCH 2005 TAR DATED 		
 Material Type Material Type DBYWAUL DBYWAUL DBYWAUL DBYWAUL DBYWAU DBWAU DBYWAU DBYWAU DBYWAU DBWAU DBYWAU DBWAU DBYWAU DBYWAU DBWAU DBWAU<!--</th--><td></td><td></td>		
 Material Type Material Type DBYIMBUL DBYIMBUL<td></td><td></td>		
 Material Type Material Type DBYINDIL DBYINDIL<td></td><td></td>		
 Material Type Material Type DBYINDIL DBYINDIL<td></td><td></td>		
 Material Type Material Unit DBYWAUL DBYWAUL DBYWAUL DBAFWOIL DBAFWOIL		
 Material Type Material Type DBYWAUL DBP [W0]) SYSTPM DBYWAUL DBP [W0]) SYSTPM PROBING 9"X0" GRY VAT (FBOAT PORAH 3052) PROBING 13"X10" TAN SPEAH UAT (FL-3 HURLIG- (5058) PROSIMIC 13"X10" NATCH (FL-3 HURLIG- (5058) PROSIMIC 13"X10" NATCH PROSIMIC 14" NATCH		
 Material Type DBYWBUL DBP WIDI) SYSTEM DBYWBUL DBP WIDI) SYSTEM PROBING 9"X0" OPA WID SPEAN UNT (FL-2) RUMAN 12"X12" RECORDING 12"X12" WATTER (FL-2) RUMAN 12"X12" RECORDING 12"X12" WATTER (FL-2) RUMAN 12"X12" RECORDING 12"X12" WATTER (FL-3) RUMAN 12"X12" RECORDING 12"X12" WATTER VIDT (FL-3) RUMAN 12"X12" RECORDING 12"X12" WATTER (FL-3) RUMAN 12"X12" RECORDING 12"X12" WATTER (FL-3) RUMAN 12"X12" RECORDING 12"X12" WATTER (FL-3) RUMAN 14" RECORDING 12"X12" WATTER RUMAN 12" RECORDING 12"X12" (FL-3) RUMAN 14" RECORDING 12"X12" (FL-3) RUMAN 14" RECORDING 12"X12" RECORDING 12"X14" RECORDING 12"X14" RECORDING 12"X14" RECORDING 14" RECORDING 14" RECORDING 14" RECORDING 14" RECORDING 14" 	Mr. 1 mm	
 Material Description DBYWBUL DBP WIDI SYSTEM DBYWBUL DBP WIDI SYSTEM PBYWBUL DBP WIDI SYSTEM PBYWBUL DBP WIDI SYSTEM PBORMA DA'XDA' GRAY DBAH D05F) PLODBING DA'XDA' GRAY DDA' D05F) PLODBING DA'XDA' GRAY DATA (FL-3 HINTUR (505F)) PLODBING DA'XDA' (FL-3 HINTUR (505F)) PLODBING DAY SHINCH (100FR SIDENS) PLODBING DAY DATA (100FR SIDENS) 	mi · · · ·	
 Material Description DBYWBUL DBP WAIL BANNA 13' X 13" TAN SPEAN WAT (FL-3 HINTUR - (SOSP) FLOORING 13' X 13" TAN SPEAN WAT (FL-3 HINTUR - (SOSP) FLOORING 13' X 13" TAN SPEAN WAT (FL-3 HINTUR - (SOSP) FLOORING 13' X 13" TAN SPEAN WAT (FL-3 HINTUR - (SOSP) FLOORING 13' X 13" TAN SPEAN WAT (FL-3 HINTUR - (SOSP) FLOORING 13' X 13" TAN SPEAN WAT (FL-3 HINTUR - (SOSP) FLOORING 13' X 13" MARANGE VAT (FL-3 HINTUR - (SOSP) BORHUL DOST TAN BURCH BORHUL DOST TAN BARA SPEULS BRUK TAR PORTAUL (UNDER SIDENS) 	al. M	
 Material Description PBYWAUL DRP WIDIS SYSTEM PBYWAUL DRP WIDIS SYSTEM PREADAWA DA' X, B'' X, B''' X, B'' X, B''' X, B'''' X, B''' X, B'''' X, B'''' X, B'''' X, B'''' X, B''''''' X, B''''''''''	and the second sec	
 Material Description PBYWALL DRP WIDI SYSTEM PBYWALL DRP WIDI SYSTEM PRYMALL DRP WIDI SYSTEM PROMING D'XID" TAN SPEAN UNT (FL-3 HINLIA - (50SP) PROMING D'X B" VAT (FL-3 HINLIA - (50SP) 		
REAL DRP WALL DRP WALL Description PRYNALL DRP WALL DRP WAT (FROM PORNH 2057) RECORDING 9"X10" TAN SPEAN WAT (FL-2 HINLIA- (5059) RECORDING 12" X10" MATT (FL-2 HINLIA- (5059) RECORDING 12" X10" MATT (FL-2 HINLIA- (5059) BOOTHL DOOF SMINHS BOOTHL DOOF TAR DATAR SPEUL BOOF TAR DATAR SPEUL BOOF TAR DATAR SPEUL BOOF TAR DATAR SPEUL BOOF TAR DATAR		
REAL DEPUNDI PRYNAL DEPUND SYSTEM RECARING 9"X0" DEV VAT (FRONT PORNH 2057) RECARING 12"X12" TAN SPECH UAT (FL-2 HINTUR (SOSP) RECARING 12"X12" MARTIN (MT (FL-2 HINTUR (SOSP) RECARING 12"X12" MARTING (FL-2 HINTUR (SOSP) BLACH BOOTHUL POST FAR PAPER VAT (FL-2 HINTUR (SOSP) BOOTHUL POST FAR PAPER SPEUL BOOT FAR PAPER (MNDER SIDELLY) SPEUL BOUCH FAR PAPERU (MNDER SIDELLY)		
READING DARNI) SYSTEM PRYNALL DARNUN SYSTEM RECORNAG 9"X0" GRAV UNT (FRONT PORAH 2057) RECORNAG 12"X12" TAN SPEAN UNT (FL-2 HURLIG- (5059) RECORNAG 12"X12" MATTLE (MAT. (FL-2 HURLIG- (5059) RECORNAG 12"X12" MATTLE (1107 (FL-2 HURLIG- (5059) RECORNAG 12"X12" (FL-3 HURLIG- (5059) RECOR		
REAL DEP WALL DEP WALL DEPART PORAT 2057) PRYMALL DEP WALL SPEAN WAT (FROAT PORAT 2057) RECREMM 21'X13" TAN SPEAN WAT (FL-3 HINLIA" (SOSP) RECREMM 21'X13" TAN SPEAN WAT (FL-3 HINLIA" (SOSP) RECREMM 21'X13" TAN SPEAN WAT (FL-3 HINLIA" (SOSP) BLACH BOOTHUR DOOF THR DATA (FL-3 HINLIA" (SOSP) BOOTHUR DOOF THR DATA (AL-3 HINLIA" (SOSP) BOOTHUR DOOF THR DATA SPEULS BRUK TAP POTFIAL (MUDER SIDELLY)		
REAL DEP WALL DEP WALL DEPART PORAT 2057) PRYMALL DEP WALL SPEAN WAT (FROAT PORAT 2057) RECREMM 21'X13" TAN SPEAN WAT (FL-3 HINLIA" (SOSP) RECREMM 21'X13" TAN SPEAN WAT (FL-3 HINLIA" (SOSP) RECREMM 21'X13" TAN SPEAN WAT (FL-3 HINLIA" (SOSP) BLACH BOOTHUR DOOF THR DATA (FL-3 HINLIA" (SOSP) BOOTHUR DOOF THR DATA (AL-3 HINLIA" (SOSP) BOOTHUR DOOF THR DATA SPEULS BRUK TAP POTFIAL (MUDER SIDELLY)		
REAL DEP WALL DEP WALL DEPART PORAT 2057) PRYMALL DEP WALL SPEAN WAT (FROAT PORAT 2057) RECREMM 21'X13" TAN SPEAN WAT (FL-3 HINLIA" (SOSP) RECREMM 21'X13" TAN SPEAN WAT (FL-3 HINLIA" (SOSP) RECREMM 21'X13" TAN SPEAN WAT (FL-3 HINLIA" (SOSP) BLACH BOOTHUR DOOF THR DATA (FL-3 HINLIA" (SOSP) BOOTHUR DOOF THR DATA (AL-3 HINLIA" (SOSP) BOOTHUR DOOF THR DATA SPEULS BRUK TAP POTFIAL (MUDER SIDELLY)		
REAL DEP WALL DEP WALL DEPART PORAT 2057) PRYMALL DEP WALL SPEAN WAT (FROAT PORAT 2057) RECREMM 21'X13" TAN SPEAN WAT (FL-3 HINTUR (SOSF) RECREMM 21'X13" TAN SPEAN WAT (FL-3 HINTUR (SOSF) RECREMM 21'X13" TAN SPEAN WAT (FL-3 HINTUR (SOSF) BASTING 2057 TAN DAT (FL-3 HINTUR (SOSF) BOOTHUR DOOF TAR DATACH (MORA SIDELLA) SPEUL BOOT TAR DATACH (MORA SIDELLA)		
REAL DEPUNDI PRYNAL DEPUND SYSTEM RECARING 9"X0" DEV VAT (FRONT PORNH 2057) RECARING 12"X12" TAN SPECH UAT (FL-2 HINTUR (SOSP) RECARING 12"X12" MARTIN (MT (FL-2 HINTUR (SOSP) RECARING 12"X12" MARTING (FL-2 HINTUR (SOSP) BLACH BOOTHUL POST FAR PAPER VAT (FL-2 HINTUR (SOSP) BOOTHUL POST FAR PAPER SPEUL BOOT FAR PAPER (MNDER SIDELLY) SPEUL BOUCH FAR PAPERU (MNDER SIDELLY)		
REAL DRP WALL DRP WALL Description PRYNALL DRP WALL DRP WAT (FROM PORNH 2057) RECORDING 9"X10" TAN SPEAN WAT (FL-2 HINLIA- (5059) RECORDING 12" X10" MATT (FL-2 HINLIA- (5059) RECORDING 12" X10" MATT (FL-2 HINLIA- (5059) BOOTHL DOOF SMINHS BOOTHL DOOF TAR DATAR SPEUL BOOF TAR DATAR SPEUL BOOF TAR DATAR SPEUL BOOF TAR DATAR SPEUL BOOF TAR DATAR		
 Material Description PBYWALL DRP WALL PBYWALL DRP WALL PBYWALL DRP WALL PROBLAG PLOBLAG PLOBLAG PLOBLAG PLOBLAG PLOSTING PLOSTING		
 Material Description DBYWAUL DBP WAIL DBYWAUL DAT (FU-3 HILLIA- (505P) BDAM DAT (PU-3 HILLIA- (505P) DDAT (DAT (PU-3 HILLIA- (505P)) DDAT (PU-3 HILLIA- (505P)) 		
 Material Description DBYWBUL DBP WIDI SYSTEM DBYWBUL DBP WIDI SYSTEM PBYWBUL DBP WIDI SYSTEM PBYWBUL DBP WIDI SYSTEM PBORMA DA'XDA' GRAY DBAH D05F) PLODBING DA'XDA' GRAY DDA' D05F) PLODBING DA'XDA' GRAY DATA (FL-3 HINTUR (505F)) PLODBING DA'XDA' (FL-3 HINTUR (505F)) PLODBING DAY SHINCH (100FR SIDENS) PLODBING DAY DATA (100FR SIDENS) 	mi · · · ·	
 Material Lype DBYINBUL DBP [L/D]) S/STPA DBYINBUL DBP [L/D]) S/STPA DBYINBUL DBP [L/D] S/STPA PROBING A" X10" TDN SPECH UNT (FL-3 HINTUR- (50SP) FLOORING 10" X10" MATHE (197, (FL-3 HINTUR- (50SP) PLOORING 10" POORT POBLE (100 Result 10" X10" PLOORING 10" X10" MATHE (197, (FL-3 HINTUR- (50SP) PLOORING 10" X10" MATHE (197, (70 HINTUR- (50SP) PLOORING 10" X10" MATHE (100 Result 10" (50SP) PLOORING 10" Y10" (100 Result 10" (10" Result 10" (10" Result 10" (10" Result 10" Result 10" (10" Result 10" Result 10		
 Material Type Material Type DBYINDIL DBYINDIL<td></td><td></td>		
 Material Type Material Type DBYIN/BUL DBYIN/BUL		
 Material Type Material Type DBYWAUL DBYWAUL DBYWAUL DBYWAUL DBYWAU DBWAU DBYWAU DBYWAU DBYWAU DBWAU DBYWAU DBWAU DBYWAU DBYWAU DBWAU DBWAU<!--</th--><td></td><td></td>		
 Material Type Material Type DBYWAUL DBD WUI) SYSTEM DBYWAUL DBD WUI) SYSTEM PROBING 9"X6" OPLY WAT (FBOAT POBAH 3057) PROBING 9"X6" OPLY WAT (FBOAT 900AH 3057) PROBING 9"X6" OPLY WAT (FL-3 HUPULA- (5058) PROMAL DOST SHIALLS BOATUL DOST TAR DAPER SPRUL POST TAR PAPER SPRUL POST TAR PAPER SPRUL 2004 100 (WDCR SIDEMS) 		
 Material Type Material Type DBYWAUL DBD WUI) SYSTEM DBYWAUL DBD WUI) SYSTEM PROBING 9"X6" OPLY WAT (FBOAT POBAH 3057) PROBING 9"X6" OPLY WAT (FBOAT 900AH 3057) PROBING 9"X6" OPLY WAT (FL-3 HUPULA- (5058) PROMAL DOST SHIALLS BOATUL DOST TAR DAPER SPRUL POST TAR PAPER SPRUL POST TAR PAPER SPRUL 2004 100 (WDCR SIDEMS) 		
 Material Type Material Type DBYWAUL DBD WUI) SYSTEM DBYWAUL DBD WUI) SYSTEM PLODRING 9"X0" OPLY WAT (FBOAT POBUT 3057) PLODRING 9"X0" OPLY WAT (FL-3 HURLIG- (5057) PLODRING 12"X12" MATHRE WAT (FL-3 HURLign- (5057) PLODRING 12"X12" MATHRE WAT (FL-3 HURLign- (5057) PLOTHUE DOST TAR DATED BOAT UL DOST TAR DATED Church 2005 TAR DATED SPRUL POST TAR PATED CHURCH 2005 TAR DATED 		
 Material Type Material Type DBYWAUL DBP WUN SYSTEM DBYWAUL DBP WUN SYSTEM PROBING 9"X6" 9PW WAT (FBOAT POBUL 3057) PROBING 9"X6" 9PW WAT (FL-2 HUPU- (5057) PROMING 12"X12" NAMA SPECH UN (FL-3 HUPU- (5057) PROMING 25" SHULL PROMING 25" SHULL PROMING 25" SHULL SPRUL PROF TAR PARA UNDER SIDEURS) 		
 Material Type Material Type DBYWAUL DBP WUN SYSTEM DBYWAUL DBP WUN SYSTEM PROBING 9"X6" 9PW WAT (FBOAT POBUL 3057) PROBING 9"X6" 9PW WAT (FL-2 HUPU- (5057) PROMING 12"X12" NAMA SPECH UN (FL-3 HUPU- (5057) PROMING 25" SHULL PROMING 25" SHULL PROMING 25" SHULL SPRUL PROF TAR PARA UNDER SIDEURS) 		
 Material Type Material Type DBYWAUL DBYWAUL DBYWAUL DBYWAUL DBYWAU DBWWAU DBWWAU DBWWAU DBWWAU DBW		
 Material Type Material Type DBYWAUL DBP WUN SYSTEM DBYWAUL DBP WUN SYSTEM PROBING 9"X6" 9PW WAT (FBOAT POBUL 3057) PROBING 9"X6" 9PW WAT (FL-2 HUPU- (5057) PROMING 12"X12" NAMA SPECH UN (FL-3 HUPU- (5057) PROMING 25" SHULL PROMING 25" SHULL PROMING 25" SHULL SPRUL PROF TAR PARA UNDER SIDEURS) 		
 Material Type Material Type DBYWAUL DBD WUI) SYSTEM DBYWAUL DBD WUI) SYSTEM PLODRING 9"X0" OPLY WAT (FBOAT POBUT 3057) PLODRING 9"X0" OPLY WAT (FL-3 HURLIG- (5057) PLODRING 12"X12" MATHRE WAT (FL-3 HURLign- (5057) PLODRING 12"X12" MATHRE WAT (FL-3 HURLign- (5057) PLOTHUE DOST TAR DATED BOAT UL DOST TAR DATED Church 2005 TAR DATED SPRUL POST TAR PATED CHURCH 2005 TAR DATED 		
 Material Type Material Type DBYINDIL DBYINDIL<td></td><td></td>		
 Material Type Material Type DBYINDIL DBYINDIL<td></td><td></td>		
 Material Type Material Type DBYWAUL DBYWAU DBYWAUL DBYWAU DBYWAU		
 Material Type Material Type DBYWAUL DBD WUI) SYSTEM DBYWAUL DBD WUI) SYSTEM PLODRING 9"X0" OPLY WAT (FBOAT POBUT 3057) PLODRING 9"X0" OPLY WAT (FL-3 HURLIG- (5057) PLODRING 12"X12" MATHRE WAT (FL-3 HURLign- (5057) PLODRING 12"X12" MATHRE WAT (FL-3 HURLign- (5057) PLOTHUE DOST TAR DATED BOAT UL DOST TAR DATED Church 2005 TAR DATED SPRUL POST TAR PATED CHURCH 2005 TAR DATED 		
 Material Type Material Type DBYWAUL DBP WUN SYSTEM DBYWAUL DBP WUN SYSTEM PROBING 9"X6" 9PW WAT (FBOAT POBUL 3057) PROBING 9"X6" 9PW WAT (FL-2 HUPU- (5057) PROMING 12"X12" NAMA SPECH UN (FL-3 HUPU- (5057) PROMING 25" SHULL PROMING 25" SHULL PROMING 25" SHULL SPRUL PROF TAR PARA UNDER SIDEURS) 		
 Material Type Material Type DBYWAUL DBYWAUL DBYWAUL DBYWAUL DBYWAU DBWAU DBYWAU DBYW		
 Material Type Material Type DBYIMBUL DBYIMBUL<td></td><td></td>		
 Material Type Material Type DBYINDIL DBYINDIL<td></td><td></td>		
 Material Type Material Type DBYINDIL DBYINDIL<td></td><td></td>		

Cauayer

041416043



AHERA Survey Form 04

CLIENT PROJECT BUILDING LAN Associates

: Environmental Survey : NJ DEP Blue Acres - Sayreville - 65 WilliamsT

DATE : 6/6/ TECHNICIAN : DA DEPLOIR PROJECT #: 14148-01

ASBESTOS ANALYSIS OF BULK MATERIALS

SAMPLE	HOMO. AREA II	ROO	MNUMBI	ER	NOB (Y or N)	
30 DDOGOGIU	01	TUP	ousho	40	N	
31 .	01		1/		1/2	
32	D2	FRON	F PORCE	4	9	
33	02		1 Calt	(ered)	4	
34	03	FLZ	BATHRO	an	Ý	
5	03				Y	
6	04	FCZ	Hilden		Ý	
	04	V	-		Y	
38.	_05	Fl-2	Hitchn		У	
59. V	05	1			Ý.	
9	06	Part	Hanse		Y	
<u>r1</u> .	06	l			Ý	
12	07.	Doof	HOGIL		5	
3	07	l	/		Y	
4	08	Unperg	SIDIN	5	4	
10 L	08		L		4	
Point Count Sample if <10% Asbestos by Weight	Sample(s) are Not	M-NOB if		Positive Ho	mo. Area ID Code	(
6 hr. TAT	or <1% via PLM	TAT D	5 Day TAT] Other	-
- A A	CHAIN OF CUS	STODY RECO	RD (CCR)]
LINOVISHED BY		CEIVED BY	DATE	TIME	REASON FOR CCR	
11/1/1/	26/19 Ac	55 plo	2 6/7/2	3:40	14	
MMENTS:	PA Sumu Francis		/ //-/			
emplates\ACM\Form – AHE 120 North Warren Stre		1411	_			

11 Broadway, Suite 454 • New York, New York 10004 • tel: 212-952-7300 • fax: 609-392-1216

	EMSL Analytic	cal, Inc.				MSL Order ID:	041416043
EMSL	200 Route 130 North Phone/Fax: (800) 220-	3675 / (856) 786-	5974		C	Customer ID: Customer PO: Project ID:	ENVI65
	http://www.EMSL.com	/ cinnasblab@EN	ASL.com		(
	k Dercole			Phone:	(609) 3	92-4200	
	nental Connection, Inc.			Fax:			
Trenton,	th Warren Street NJ 08608			Collecter	3	S. 377	
rienton,	143 00000			Analyzed	13		
Proj: LAN Ass	ociates / Environmental	Survey / NJ Dep	Blue Acre	Contraction of the second			
	ummary Test Repor	A Defense of the second					12:120
			via EPA	600/R-93/116			11. T. C
Client Sample ID:	30DD060614-Drywall					Lab Sample ID:	041416043-0001
ample Description:	Throughout						
	A		40.0	Mar. Inc.			
TEST	Analyzed Date	Color		-Asbestos Non-Fibrous	Asbestos	Comment	
PLM	6/07/2014	srown/Gray/Variou:	5%		None Detected		
		and a logical sector in a sector for a sector of the secto	57	5570	Hone Detected	find to remain to re	041416042 00011
Client Sample ID:	30DD060614-Joint Compour	ha				Lab Sample ID:	041416043-0001A
ample Description:	Throughout						
	Analyzed		Non	-Asbestos			
TEST	Date	Color		Non-Fibrous	Asbestos	Comment	
LM	6/07/2014	White	0%	100%	None Detected		
lient Sample ID:	31DD060614-Drywall					Lab Sample ID:	041416043-0002
ample Description:	Throughout						
	moughout						
	Analyzed		Non	-Asbestos			
TEST	Date	Color	Fibrous	Non-Fibrous	Asbestos	Comment	
LM	6/09/2014	rown/White/Variou	15%	85%	None Detected		
lient Sample ID:	31DD060614-Joint Compour	nd				Lab Sample ID:	041416043-0002A
ample Description:	Throughout						
	A THE AN A PROPERTY AND A PROPERTY A						
	Analyzed		Non	-Asbestos			
TEST	Date	Color	Fibrous	Non-Fibrous	Asbestos	Comment	
LM	6/09/2014	White	0%	100%	None Detected		
lient Sample ID:	32DD060614-Floor Tile					Lab Sample ID:	041416043-0003
ample Description:	Front Porch (2 Layered)						
and the second second	Analyzed			-Asbestos			
TEST	Date	Color		Non-Fibrous	Asbestos	Comment	
LM	6/07/2014	Gray	0%	98%	2% Chrysotile	_	
lient Sample ID:	32DD060614-Mastic					Lab Sample ID:	041416043-0003A
ample Description:	Front Porch (2 Layered)						
			1111	energies and			
TEST	Analyzed Date	Color	Fibrous	Asbestos Non-Fibrous	Asbestos	Comment	
1000	6/07/2014	Black	0%	100%	None Detected		******
****************	B/12/2014		0.0%	100%	None Detected		UNDERDORE ADDRESS
EM Grav. Reduction	6/12/2014					A set the set of the	
EM Grav. Reduction	32DD060614-Floor Tile					Lab Sample ID:	041416043-0003B
EM Grav. Reduction						Lab Sample ID:	041416043-0003B
EM Grav. Reduction	32DD060614-Floor Tile Front Porch (2 Layered)					Lab Sample ID:	041416043-0003B
PLM EM Grav. Reduction Client Sample ID: Sample Description: TEST	32DD060614-Floor Tile	Color	Non Fibrous	Asbestos Non-Fibrous	Asbestos	Lab Sample ID: Comment	041416043-0003B



200 Route 130 North Cinnaminson, NJ 08077 Phone/Fax: (800) 220-3675 / (856) 786-5974 <u>http://www.EMSL.com</u> / <u>cinnasblab@EMSL.com</u> EMSL Order ID: Customer ID: Customer PO: Project ID: 041416043 ENVI65

Client Sample ID:	33DD060614-Floor Tile					Lab Sample ID:	041416043-0004
Sample Description:	Front Porch (2 Layered)						
	and the second second second						
	Analyzed		Non-	Asbestos			
TEST	Date	Color	Fibrous	Non-Fibrous	Asbestos	Comment	
PLM	6/07/2014			Stop Po	ositive (Not Analyzed)		
Client Sample ID:	33DD060614-Mastic					Lab Sample ID:	041416043-0004A
Sample Description:	Front Porch (2 Layered)						
	Analyzed		Non-	Asbestos			
TEST	Date	Color	Fibrous	Non-Fibrous	Asbestos	Comment	
PLM	6/09/2014	Black	0%	100%	None Detected	and the second second	Contract Contract The
TEM Grav. Reduction	6/12/2014	Black	0.0%	100%	None Detected		**********************
Client Sample ID:	33DD060614-Floor Tile		1.11			Lab Sample ID:	041416043-0004B
Sample Description:	Front Porch (2 Layered)						
	Analyzed		Non-	Asbestos			
TEST	Date	Color	Fibrous	Non-Fibrous	Asbestos	Comment	
PLM	6/09/2014	Gray/Black	0%	100%	None Detected		
TEM Grav. Reduction	6/12/2014	Gray	0.0%	100%	None Detected	************	
Client Sample ID:	34DD060614-Floor Tile					Lab Sample ID:	041416043-0005
Sample Description:	FL-2 Bathroom						
	Analyzed		Non-	Asbestos			
TEST	Date	Color	Fibrous	Non-Fibrous	Asbestos	Comment	
PLM	6/07/2014	White	0%	100%	None Detected		
TEM Grav. Reduction	6/12/2014	White	0.0%	100%	None Detected		
Client Sample ID:	34DD060614-Mastic					Lab Sample ID:	041416043-0005A
Sample Description:	FL-2 Bathroom						
	Analyzed		Non	Asbestos			
TEST	Date	Color		Non-Fibrous	Asbestos	Comment	
PLM	6/07/2014	Yellow	0%	100%	None Detected		
TEM Grav. Reduction	6/12/2014	Yellow	0.0%	100%	None Detected		
Client Sample ID:	35DD060614-Floor Tile					Lab Sample ID:	041416043-0006
Sample Description:	FL-2 Bathroom						
	Analyzed		Non-	Asbestos			
TEST	Date	Color	Fibrous	Non-Fibrous	Asbestos	Comment	
PLM	6/09/2014	Gray	0%	100%	None Detected		CONTRACTOR CONTRACTOR
TEM Grav. Reduction	6/12/2014	White	0.0%	100%	None Detected		
Client Sample ID:	35DD060614-Mastic					Lab Sample ID:	041416043-0006A
Sample Description:	FL-2 Bathroom						
	Analyzed		Non-	Asbestos			
TEST	Date	Color	Fibrous	Non-Fibrous	Asbestos	Comment	
DIM	6/09/2014	Yellow	0%	100%	None Detected	and the second s	
PLM	0/03/2014	TENOW	070	10070	None Detected		



200 Route 130 North Cinnaminson, NJ 08077 Phone/Fax: (800) 220-3675 / (856) 786-5974 http://www.EMSL.com / cinnasblab@EMSL.com EMSL Order ID: Customer ID: Customer PO: Project ID: 041416043 ENVI65

Client Sample ID:	36DD060614					Lab Sample ID:	041416043-0007
Sample Description:	FL-2 Kitchen						
	Analyzed		Non-A	sbestos			
TEST	Date	Color		Ion-Fibrous	Asbestos	Comment	
PLM TEM Grav. Reduction	6/07/2014 6/12/2014	Beige Beige	0% 0.0%	100% 100%	None Detected None Detected		
Client Sample ID: Sample Description:	37DD060614 FL-2 Kitchen					Lab Sample ID:	041416043-0008
	Analyzed		Non-A:	sbestos			
TEST	Date	Color		Ion-Fibrous	Asbestos	Comment	
PLM TEM Grav. Reduction	6/09/2014 6/12/2014	White White	0% 0.0%	100% 100%	None Detected None Detected		
Client Sample ID: Sample Description:	38DD060614 FL-2 Kitchen					Lab Sample ID:	041416043-0009
1.00	Analyzed	0.01		sbestos		10.0001101	
TEST	Date	Color		Ion-Fibrous	Asbestos	Comment	
PLM TEM Grav. Reduction	6/07/2014 6/12/2014	Gray/Black Gray /Black	0% 0.0%	100% 100%	None Detected None Detected		
Client Sample ID:	39DD060614					Lab Sample ID:	041416043-0010
Sample Description:	FL-2 Kitchen						
TEST	Analyzed Date	Color		sbestos Ion-Fibrous	Asbestos	Comment	
PLM TEM Grav. Reduction	6/09/2014 6/12/2014	Gray Gray /Black	0%	100%	None Detected None Detected		*******
Client Sample ID: Sample Description:	40DD060614 Roof House					Lab Sample ID:	041416043-0011
	Analyzed		Non-A:	sbestos			
TEST	Date	Color		Ion-Fibrous	Asbestos	Comment	
PLM TEM Grav. Reduction	6/07/2014 6/12/2014	White/Black Gray /Black	5% 0.0%	95% 100%	None Detected		
Client Sample ID: Sample Description:	41DD060614 Roof House					Lab Sample ID:	041416043-0012
TEST	Analyzed Date	Color	Non-As Fibrous N	sbestos Ion-Fibrous	Asbestos	Comment	
PLM TEM Grav. Reduction	6/09/2014 6/12/2014	White/Black Gray /Black	15%	85% 100%	None Detected		
Client Sample ID:	42DD060614					Lab Sample ID:	041416043-0013
Sample Description:	Roof House						
TEOT	Analyzed	5111		sbestos	1.1		
TEST	Date	Color	Faire Fire Fire	on-Fibrous	Asbestos	Comment	
TEM Grav. Reduction	6/07/2014 6/12/2014	Black Black	50% 0.0%	50% 100%	None Detected None Detected		



200 Route 130 North Cinnaminson, NJ 08077 Phone/Fax: (800) 220-3675 / (856) 786-5974 http://www.EMSL.com / cinnasblab@EMSL.com EMSL Order ID: Customer ID: Customer PO: Project ID:

041416043 ENVI65

Summary Test Report for Asbestos Analysis in Accordance with N.J.A.C. 8:60 and 12:120

			via EPA	600/R-93/116	And the second second		
Client Sample ID:	43DD060614					Lab Sample ID:	041416043-0014
Sample Description:	Roof House						
TEST	Analyzed Date	Color		Asbestos Non-Fibrous	Asbestos	Comment	
PLM	6/09/2014	Black	60%	40%	None Detected	Comment	
TEM Grav. Reduction	6/12/2014	Black	0.0%	100%	None Detected	*******	
Client Sample ID:	44DD060614-Shingle					Lab Sample ID:	041416043-0015
Sample Description:	Under Siding						
TEST	Analyzed			Asbestos		Alter and	
PLM	Date	Color	111 - 2010 - 7 - 81 - 1	Non-Fibrous	Asbestos	Comment	
TEM Grav. Reduction	6/07/2014 6/12/2014	Red/Black Red /Black	8% 0.0%	92% 100%	None Detected None Detected		
Client Sample ID:	44DD060614-Insulation					Lab Sample ID:	041416043-0015A
Sample Description:	Under Siding						
	Ametican						
TEST	Analyzed Date	Color		Asbestos Non-Fibrous	Asbestos	Comment	
PLM	6/07/2014	Brown	80%	20%	None Detected	Comment	
Client Sample ID:	45DD060614-Shingle			14.19		Lab Sample ID:	041416043-0016
Sample Description:	Under Siding					Lub Sumple ID.	041410045-0010
	onder Sidilig						
	Analyzed		Non-	Asbestos			
TEST	Date	Color	Fibrous	Non-Fibrous	Asbestos	Comment	
PLM	6/09/2014	Red/Black	10%	90%	None Detected		
TEM Grav. Reduction	6/12/2014	Red /Black	0.0%	100%	None Detected		
Client Sample ID:	45DD060614-Insulation					Lab Sample ID:	041416043-0016A
Sample Description:	Under Siding						
	in the second second			043335			
TEST	Analyzed Date	Color		Asbestos Non-Fibrous	Asbestos	Comment	
PLM	6/09/2014	Brown	95%	5%	None Detected	Comment	
Analyst(s)							
Analyst(s) Jillian Yurick	PLM	(12)			0		0.
Jillian Yurick Sandy Burany, Ph.D	TEM Grav. Reduction	(18)			80		Secure
Jillian Yurick Sandy Burany, Ph.D	TEM Grav. Reduction				Se	Toke	Seegel
	TEM Grav. Reduction	(18)			Step	Then Siegel, CIH, Lak	
Sandy Burany, Ph.D Tin Nguyen	TEM Grav. Reduction PLM	(18)			Step	Then Siegel, CIH, Lab or other Approved	
Jillian Yurick Sandy Burany, Ph.D Tin Nguyen Any questions please	TEM Grav. Reduction PLM contact Steve Siegel.	(18) (13)	reported above and me			or other Approved	Signatory
Jillian Yurick Sandy Burany, Ph.D Tin Nguyen Any questions please EMSL maintains liability limi not be used to claim produc	TEM Grav. Reduction PLM contact Steve Siegel. Med to cost of analysis. This report relates or ct endorsement by NVLAP or any agency of t	(18) (13) hty to the samples of the U.S. Governmen	nt. EMSL bears no resp	ponsibility for sample colle	ept in full, without written appro	or other Approved val by EMSL. This test rep thod limitations. The labor	Signatory
Jillian Yurick Sandy Burany, Ph.D Tin Nguyen Any questions please EMSL maintains liability limi not be used to claim produc responsible for the accuracy	TEM Grav. Reduction PLM contact Steve Siegel.	(18) (13) hty to the samples in the U.S. Governmen arate and analyze in	nt. EMSL bears no resp layered samples. PLM	ponsibility for sample colle I alone is not consistently	ept in full, without written appro sction activities or analytical me reliable in detecting asbestos in	or other Approved val by EMSL. This test rep thod limitations. The labor	Signatory

Test Report:EPAMultiTests-7.26.0 Printed: 6/12/2014 04:27PM

ROD SP 64 MAC ARTHUR BXIYLE SIDEING YOOSP THROCHADOR ENVIRONMENTAL CONNECTION INC HOUSE 3ABADER CBRACE CAPAG CAPABLE Material Description Building: ander A Vertical Technologies Corporation 100 Place CLAZeing SHING LES anna 1 KTPM Survey Form 01 BARDUN SUMMAN SHINGLAD TOB 3 INVI TIPANSINE MORNIN Client:NJ DEP Sayreville - Blue Acres - LAN Associates DAY WAN T/APNO Part Crever BODE JOOP Material Type VAMA BARAN Bartino GUAZING DAMAUL ROOD Bappin Siping BOOPINI Silvaina Code 120 02 LD. 60 Co 00 2 0

041416042

ENVIRONMENTAL CONNECTION INC A Vertical Technologies Corporation

AHERA Survey Form 04

CLIENT	:_LAN Associates	4414 JU	DATE : 3:8/6/14
PROJECT	: Environmental Survey	and the second second	TECHNICIAN : DIDID CO
BUILDING	: NJ DEP Blue Acres - Sayreville -	64 MACAPTHON	PROJECT #: 14148-01

ASBESTOS ANALYSIS OF BULK MATERIALS

SAMPLE	HOMO. AREA	ID ROO	M NUMBE	R	NOB (Y or N)	J
0) DD060514	01	THA	oushout	-	N	
02 .	01		V		N	
03.	02	F2-1	-FLOOD	211	V	
04 .	02		L		4	
p5 ·	03	Poo	OF HOUS	C	Ý	
06 ·	03		1/		4	
17.	04	por.	E 1094	P	Y	
08 .	04	6	L		У	
09	05	Unper	SiDeus b	Jane	У	
\$0.	PT		d)		Y	
\$1	06	Formp/	ATION VAPO	272	У	
12.	06	1	, Barr		Ý	
13	07	Ceme,	NT SHINSY	e	N	
14	07		1,		N	-
15.1	08	WINDO	in GLAZI	is	X	
16 .	08		V		N	
17.	09	B001	PSHINGLE CADACE	5	Y	
18 11	09		C ADACE		V/	
	, CHECK EA	CH BOX THAT	APPLIES			
Point Count Sample if Asbestos by Weight	Sample(s) are	None Detected	Stop at First	Positive Hor	mo. Area ID Code	
6 hr. TAT	24 hr. TAT		5 Day TAT		Other	_
//	CHAIN OF C	CUSTODY RECO	ORD (CCR)			
RELINQUISHED BY	DATE TIME	RECEIVED BY	DATE	TIME	REASON FOR CCR	
1/1/1/1	6/1/1/	A255	6/4/14	3:40,		
COMMENTS:	1	Diop	, ///			
Templates\ACM\Form - A	AHERA Survey Form 04					
120 North Warren	Street · Trenton, New	Jersey 08608 •	tel: 609-392	2-4200 •	fax: 609-392-1216	5
11 Broadway, Su	lite 454 . New York, N	lew York 10004	· tel: 212-9	52-7300	· fax: 609-392-12	16

B

	EMSL Analytica	l Inc			EN	ASL Order ID:	041416042
COLUMN TO A	김 사람이 아파 집을 알려. 지민사람을					stomer ID:	ENVI65
EMBL	200 Route 130 North Ci				CL	stomer PO:	
-	Phone/Fax: (800) 220-36 http://www.EMSL.com /				Pr	oject ID:	
	and the second s	Sima Side (a)		200			
Attn: Dom Der	레즈 전 밖에는 것 같아요. 이번 것 같아요. 이것 같아요.			Phone:	(609) 39:	2-4200	
	nental Connection, Inc. h Warren Street			Fax: Collected:	6/ 6/2014		
Trenton,				Received:	6/07/201		
in on on,	110 00000			Analyzed:	6/11/201		
Proj: LAN Ass	ociates / Environmental S	urvey / NJ Der	b Blue Acres-				
	ummary Test Report	TOTAL OF STREET, CL	os Analysis	s in Accordan			12:120
lient Sample ID:	01DD060514-Drywall		via EPA 6	00/R-93/116		I al Camala ID.	
ample Description:						Lab Sample ID:	041416042-0001
ample Description:	Throughout						
	Analyzed		Non	sbestos			
TEST	Date	Color		soestos Ion-Fibrous	Asbestos	Comment	
LM	6/07/2014	Brown/White	10%	90%	None Detected	Comment	
		Distantination	1078	30%	None Detected	1717200-02 CD	
lient Sample ID:	01DD060514-Joint Compound					Lab Sample ID:	041416042-0001A
ample Description:	Throughout						
				a sheet			
TEST	Analyzed Date	0.104		sbestos		Merch all	
LM	6/07/2014	Color White	Fibrous r	Ion-Fibrous	Asbestos	Comment	
and the state of the		vvnite	0%	100%	None Detected		
lient Sample ID:	01DD060514-Tape					Lab Sample ID:	041416042-0001B
ample Description:	Throughout						
-	Analyzed			sbestos			
TEST	Date	Color	The second second	Ion-Fibrous	Asbestos	Comment	
LM	6/07/2014	Tan	90%	10%	None Detected		
lient Sample ID:	02DD060514-Drywall					Lab Sample ID:	041416042-0002
ample Description:	Throughout						
	Analyzed		Non-A	sbestos			
TEST	Date	Color	Fibrous M	lon-Fibrous	Asbestos	Comment	
M	6/09/2014	Brown/White	15%	85%	None Detected		
lient Sample ID:	02DD060514-Joint Compound					Lab Sample ID:	041416042-0002A
ample Description:	Throughout						
	1 - 2 - 2 - C						
	Analyzed		Non-A	sbestos			
TEST	Date	Color	Fibrous N	lon-Fibrous	Asbestos	Comment	
M	6/09/2014	White	0%	100%	None Detected		A
ient Sample ID:	03DD060514-Floor Tile					Lab Sample ID:	041416042-0003
ample Description:	FI1-Floor						
and the second second second							
	Analyzed		Non-A	sbestos			
TEST	Analyzed Date	Color		sbestos Ion-Fibrous	Asbestos	Comment	
	1 1 1 1 1 1 1 1 1 1 1 1 1 1 1 1 1 1 1	Color Black/Blue		sbestos Ion-Fibrous 40%	Asbestos None Detected	Comment	
_M	Date		Fibrous N	on-Fibrous		Comment	
LM EM Grav. Reduction	Date 6/07/2014 6/11/2014	Black/Blue	Fibrous N 60%	on-Fibrous 40%	None Detected		041416042-00024
M M Grav. Reduction ient Sample ID:	Date 6/07/2014 6/11/2014 03DD060514-Mastic	Black/Blue	Fibrous N 60%	on-Fibrous 40%	None Detected	Comment	041416042-0003A
-M EM Grav. Reduction lient Sample ID:	Date 6/07/2014 6/11/2014	Black/Blue	Fibrous N 60%	on-Fibrous 40%	None Detected		041416042-0003A
LM EM Grav. Reduction lient Sample ID:	Date 6/07/2014 6/11/2014 03DD060514-Mastic FI1-Floor	Black/Blue	Fibrous N 60% 0.0%	lon-Fibrous 40% 100%	None Detected		041416042-0003A
LM EM Grav. Reduction lient Sample ID: ample Description:	Date 6/07/2014 6/11/2014 03DD060514-Mastic FI1-Floor Analyzed	Black/Blue Black /Blue	Fibrous Non-A:	lon-Fibrous 40% 100%	None Detected None Detected	Lab Sample ID:	041416042-0003A
TEST LM EM Grav. Reduction lient Sample ID: ample Description: TEST	Date 6/07/2014 6/11/2014 03DD060514-Mastic FI1-Floor	Black/Blue	Fibrous Non-A:	lon-Fibrous 40% 100%	None Detected		041416042-0003A



200 Route 130 North Cinnaminson, NJ 08077 Phone/Fax: (800) 220-3675 / (856) 786-5974 http://www.EMSL.com / cinnasblab@EMSL.com EMSL Order ID: 041416042 Customer ID: ENVI65 Customer PO: Project ID:

Summary Test Report for Asbestos Analysis in Accordance with N.J.A.C. 8:60 and 12:120 via EPA 600/R-93/116

				via EPA	600/R-93/11	6		
Client Sample ID: Sample Description:	04DD060514-Fl FI1-Floor	oor Tile					Lab Sample ID:	041416042-0004
		Analyzed		Non	-Asbestos			
TEST		Date	Color	Fibrous		Asbestos	Comment	
PLM TEM Grav. Reduction	************	09/2014 11/2014	Gray/Black Gray /Black	30% 0.0%	*************	None Detected None Detected		
Client Sample ID: Sample Description:	04DD060514-M FI1-Floor	astic					Lab Sample ID:	041416042-0004A
TEST		Analyzed Date	Color	Non Fibrous	-Asbestos Non-Fibrous	Asbestos	Comment	
PLM TEM Grav. Reduction		09/2014 11/2014	Brown Brown	0% 0.0%	*************	None Detected None Detected		
Client Sample ID: Sample Description:	05DD060514 Roof House						Lab Sample ID:	041416042-0005
TERT		Analyzed	-		-Asbestos			
PLM		Date 07/2014	Color		Non-Fibrous	Asbestos	Comment	
TEM Grav. Reduction		11/2014	Gray/Black Gray /Black	10% 0.0%		None Detected None Detected		***************
Client Sample ID:	06DD060514						Lab Sample ID:	041416042-0006
Sample Description:	Roof House							
TEST		Analyzed Date	Color		Asbestos		a.c.a.d	
PLM	6/	09/2014	Black	Fibrous 15%	Non-Fibrous 85%	Asbestos None Detected	Comment	
TEM Grav. Reduction	*************	11/2014	Black	0.0%		None Detected		*****************
Client Sample ID: Sample Description:	07DD060514 Roof House						Lab Sample ID:	041416042-0007
		Analyzed		Non-	Asbestos			
TEST		Date	Color	Fibrous	Non-Fibrous	Asbestos	Comment	
PLM TEM Grav. Reduction	*************	07/2014 11/2014	Black Black	30% 0.0%		None Detected None Detected		
Client Sample ID: Sample Description:	08DD060514 Roof House				C		Lab Sample ID:	041416042-0008
TEST		Analyzed Date	Color		Asbestos			
PLM TEM Grav. Reduction		09/2014 11/2014	Color Black Black	25% 0.0%		Asbestos None Detected None Detected	Comment	
Client Sample ID:	09DD060514		DINGN	0.078	10070	Hone Detected	Lab Sample ID:	041416042-0009
Sample Description:	Upper Siding	House					and complete.	
TEST		Analyzed	Color		Asbestos			
	01	Date	Color		Non-Fibrous	Asbestos	Comment	
PLM	6/0	07/2014	Black	30%	55%	15% Chrysotile		



200 Route 130 North Cinnaminson, NJ 08077 Phone/Fax: (800) 220-3675 / (856) 786-5974 http://www.EMSL.com / cinnasblab@EMSL.com EMSL Order ID: 041416042 Customer ID: ENVI65 Customer PO: Project ID:

Summary Test Report for Asbestos Analysis in Accordance with N.J.A.C. 8:60 and 12:120

via EPA 600/R-93/116 **Client Sample ID:** 10DD060514 Lab Sample ID: 041416042-0010 Sample Description: Upper Siding House Analyzed Non-Asbestos TEST Date Color Fibrous Non-Fibrous Asbestos Comment PLM 6/07/2014 Stop Positive (Not Analyzed) **Client Sample ID:** 11DD060514 Lab Sample ID: 041416042-0011 Sample Description: Foundation-Vapor Barrier Analyzed Non-Asbestos TEST Date Color Non-Fibrous Fibrous Asbestos Comment PLM 6/07/2014 Black 100% 0% None Detected TEM Grav. Reduction 6/11/2014 Black 0.0% 100% None Detected **Client Sample ID:** 12DD060514 Lab Sample ID: 041416042-0012 Sample Description: Foundation-Vapor Barrier Analyzed Non-Asbestos TEST Date Color Fibrous Non-Fibrous Asbestos Comment PLM 6/09/2014 Gray 0% 100% None Detected TEM Grav. Reduction 6/11/2014 Gray 0.0% 100% None Detected **Client Sample ID:** 13DD060514 Lab Sample ID: 041416042-0013 Sample Description: **Cement Shingle** Analyzed Non-Asbestos TEST Date Color Fibrous Non-Fibrous Asbestos Comment PLM 6/07/2014 Gray 0% 90% 10% Chrysotile **Client Sample ID:** 14DD060514 Lab Sample ID: 041416042-0014 Sample Description: **Cement Shingle** Analyzed Non-Asbestos TEST Date Color Fibrous Non-Fibrous Asbestos Comment PLM 6/07/2014 Stop Positive (Not Analyzed) 15DD060514 **Client Sample ID:** Lab Sample ID: 041416042-0015 Sample Description: Window Glazing Analyzed Non-Asbestos Fibrous TEST Date Color Non-Fibrous Asbestos Comment PLM Gray 6/07/2014 0% 85% 15% Chrysotile **Client Sample ID:** 16DD060514 Lab Sample ID: 041416042-0016 Sample Description: Window Glazing Analyzed Non-Asbestos TEST Date Color Fibrous Non-Fibrous Asbestos Comment PLM 6/07/2014 Stop Positive (Not Analyzed) Client Sample ID: 17DD060514 Lab Sample ID: 041416042-0017 Sample Description: **Roof Shingles Garage** Analyzed Non-Asbestos TEST Date Color Fibrous Non-Fibrous Asbestos Comment PLM 6/07/2014 Gray/Black 25% 75% None Detected **TEM Grav. Reduction** 6/11/2014 Gray /Black 0.0% 100% None Detected

Test Report:EPAMultiTests-7.26.0 Printed: 6/11/2014 09:06AM

EMSL

Client Sample ID:

18DD060514

EMSL Analytical, Inc.

200 Route 130 North Cinnaminson, NJ 08077 Phone/Fax: (800) 220-3675 / (856) 786-5974 http://www.EMSL.com / cinnasblab@EMSL.com EMSL Order ID: 041416042 Customer ID: ENVI65 Customer PO: Project ID:

Summary Test Report for Asbestos Analysis in Accordance with N.J.A.C. 8:60 and 12:120

via EPA 600/R-93/1	16
--------------------	----

Lab Sample ID: 041416042-0018

Sample Description:	Roof Shingles Garage					
	Analyzed		Non	-Asbestos		
TEST	Date	Color	Fibrous	Non-Fibrous	Asbestos	Comment
PLM	6/09/2014	Black	25%	75%	None Detected	Les a membres de la company
TEM Grav, Reduction	6/11/2014	Gray /Black	0.0%	100%	None Detected	***********

Analyst(s)

Adam Gart Jamie Marczak Ted Young PLM PLM TEM Grav. Reduction

Seend

Stephen Siegel, CIH, Laboratory Manager or other Approved Signatory

Any questions please contact Steve Siegel.

EMSL maintains liability limited to cost of analysis. This report relates only to the samples reported above and may not be reproduced, except in full, without written approval by EMSL. This test report must not be used to claim product endorsement by NVLAP or any agency of the U.S. Government, EMSL bears no responsibility for sample collection activities or analytical method limitations. The laboratory is not responsible for the accuracy of results when requested to physically separate and analyze layered samples. PLM alone is not consistently reliable in detecting asbestos in floor coverings and similar NOBs.

Samples analyzed by EMSL Analytical, inc. Cinnaminson, NJ NVLAP Lab Code 101048-0, AIHA-LAP, LLC-IHLAP Lab 100194, NYS ELAP 10872, NJ DEP 03036

(8)

(12)

(12)

Initial report from: 06/09/201414:22:53

Test Report EPAMultiTests-7.26.0 Printed: 6/11/2014 09:06AM

|--|

041415620

ENVIRONMENTAL CONNECTION INC A Vertical Technologies Corporation

AHERA Survey Form 04

CINNARIA STAL H.J.

CLIENT PROJECT BUILDING : LAN Associates : Environmental Survey

: NJ DEP Blue Acres - Sayreville - 78 Weber Ave

DATE : June 1:4122014 TECHNICIAN : R. Brogd Whitep PROJECT #: 14148-01

ASBESTOS ANALYSIS OF BULK MATERIALS

SAMPLE	HOMO. AREA ID	ROOM NUMBER	NOB (Y or N)
DI R8060414	01	Thronghont	61
Z)	OI	n	N
3 .	62	Extension	Ň
4 .] .	62	и	Y
5 .	13	<i>l</i> l	N
6	09	11	Y
7.	64	U	Ň
	04	17	Ý
19 .	65	Regr Bedroon	Ň
0 .	05	<i>u</i>	Ý
1 .	06	Garage	Ň
2	ØG	4	Y
3	07	Exterior	N
4	07	11	Y
5	08	Elferin	Ń
6	68	11	Y
7	09	Extensor	Ň
8 1	09	.1	10
	CHECK EACH BO	DX THAT APPLIES	
Point Count Sample if <109 Asbestos by Weight	Sample(s) are None De	DB if Stop at First Positive teeted H. TAT	Homo. Area ID Code
6 hr. TAT	24 hr. TAT	5 Day TAT	Other Analyze a
	CHAIN OF CUSTO	DY RECORD (CCR)	1
RELINQUISHED BY	DATE TIME RECEIV	ED BY DATE TIM	E REASON FOR CCR
17- 1	5-4-14	52 6414 7.	3500
DMMENTS:		4.P	

120 North Warren Street • Trenton, New Jersey 08608 • tel: 609-392-4200 • fax: 609-392-1216 11 Broadway, Suite 454 · New York, New York 10004 · tel: 212-952-7300 · fax: 609-392-1216

IENT : LAN A OJECT : Environ ILDING : NJ DEI	mental Sur Blue Acre	vey s – Sayrev	IRA Survey For	4 P 7:	DATE TECHNI PROJEC	<u>June 4 2014</u> CIAN : <u>R. Bebadu</u> T #: <u>14148-01</u>
SAMPLE	HOM	IO. ARE	A ID ROO	M NUMBE	CIR	NOB (Y or N)
9 RBOGOY14		09		И		N.
0 RB080414	-	10	Ē	Xlenia	-	N
4 RB060414		16		И		¥
	-					
	<u>(</u>	HECK E	ACH BOX THAT	APPLIES		
Point Count Sample if <1 Asbestos by Weight	*	Sample(s) a	PA TEM-NOB if re None Detected	Stop at Firs	t Positive Ho	mo. Area ID Code
6 hr. TAT	Ą	24 hr. TAT		5 Day TAT	K] Other Analyze 9/1
			CUSTODY RECO			
RELINQUISHED BY	DATE	TIME	RECEIVED BY	DATE	TIME	REASON FOR CCR

120 North Warren Street • Trenton, New Jersey 08608 • tel: 609-392-4200 • fax: 609-392-1216 11 Broadway, Suite 454 • New York, New York 10004 • tel: 212-952-7300 • fax: 609-392-1216

EMSL	EMSL Analytica 200 Route 130 North Cir Phone/Fax: (800) 220-36 http://www.EMSL.com /	nnaminson, N 75 / (856) 78	6-5974			EMSL Order ID: Customer ID: Customer PO: Project ID:	041415620 ENVI65
120 Nort Trenton,	nental Connection, Inc. th Warren Street	ue Acres-Sav	reville-78 We	Phone: Fax: Collected: Received: Analyzed: ber Ave / 14148-	6/ 4/20 6/04/20 6/08/20	014	
1.0	ummary Test Report	and a large	os Analysi	10000000000000000	CONVERT OF M	.A.C. 8:60 and	12:120
lient Sample ID: ample Description:	01RB060414-Drywall Throughout					Lab Sample ID:	041415620-0001
TEST	Analyzed Date	Color	Fibrous	Asbestos Non-Fibrous	Asbestos	Comment	
LM lient Sample ID: ample Description:	6/05/2014 01RB060414-Joint Compound Throughout	Brown/White	30%	70%	None Detected	d Lab Sample ID:	041415620-0001A
TEST	Analyzed Date 6/05/2014	Color	1000	Asbestos Non-Fibrous 98%	Asbestos 2% Chrysotile	Comment	
llent Sample ID: ample Description:	D2RB060414-Drywall Throughout Analyzed		Non-/	Asbestos		Lab Sample ID:	041415620-0002
TEST	Date 6/05/2014	Color Brown/White		Non-Fibrous	Asbestos	Comment	
lient Sample ID: ample Description:	02RB060414-Cream Joint Com Throughout		20%	80%	None Detected	Lab Sample ID:	041415620-0002A
TEST	Analyzed Date 6/05/2014	Color Cream		Asbestos Non-Fibrous 98%	Asbestos 2% Chrysotile	Comment	
lient Sample ID: ample Description;	02RB060414-White Joint Comp Throughout			101		Lab Sample ID:	041415620-0002B
TEST	Analyzed Date 6/05/2014	Color	Fibrous	Asbestos Non-Fibrous	Asbestos	Comment	
lient Sample ID: ample Description:	03RB060414 Exterior	White	0%	100%	None Detected	Lab Sample ID:	041415620-0003
TEST	Analyzed Date 6/05/2014	Color White/Black		Asbestos Non-Fibrous 80%	Asbestos None Detected	Comment	
lient Sample ID: ample Description:	04RB060414 Exterior					Lab Sample ID:	041415620-0004
TEST	Analyzed Date	Color		Asbestos Non-Fibrous	Asbestos	Comment	



200 Route 130 North Cinnaminson, NJ 08077 Phone/Fax: (800) 220-3675 / (856) 786-5974 http://www.EMSL.com / cinnasblab@EMSL.com EMSL Order ID: 041415620 Customer ID: ENVI65 Customer PO: Project ID:

		100 C 100 C 100		via EPA	600/R-93/11	6	A second second second	
Client Sample ID:	05RB060414	4			1.000.00		Lab Sample ID:	041415620-0005
Sample Description:	Exterior							
		in in the			12. G			
TEST		Analyzed Date	Color	Fibrous	Asbestos Non-Fibrous	Asbestos	Comment	
PLM		6/05/2014	White/Black	20%	80%	None Detected	Comment	
			VIIIGIDIACK	2070	0078	None Detected		
Client Sample ID:	06RB060414						Lab Sample ID:	041415620-0006
Sample Description:	Exterior							
		Carlo Sala						
TEST		Analyzed Date	Color	Fibrous	Asbestos Non-Fibrous	Asbestos	Comment	
PLM		6/05/2014	White/Black	20%	80%	None Detected	Comment	
TEM Grav. Reduction	*****	6/08/2014	White /Black	0.0%	100%	None Detected	******	*******
Client Sample ID:	07RB060414						Lab Sample ID:	041415620-0007
Sample Description:							Lub Sumple 10.	041410020-0007
cample beschphon.	Exterior							
		Analyzed		Non	Asbestos			
TEST		Date	Color	Fibrous	Non-Fibrous	Asbestos	Comment	
PLM		6/05/2014	Black	60%	40%	None Detected		
Client Sample ID:	08RB060414						Lab Sample ID:	041415620-0008
Sample Description:	Exterior							13 14 1964 171 066 1
SCORAS A VERSION	Linterior							
		Analyzed		Non	Asbestos			
TEST		Date	Color	Fibrous	Non-Fibrous	Asbestos	Comment	
PLM		6/05/2014	Black	60%	40%	None Detected		
TEM Grav. Reduction	111101010101	6/08/2014	Black	0.0%	100%	None Detected		
Client Sample ID:	09RB060414	-Drywall					Lab Sample ID:	041415620-0009
Sample Description:	Rear Bedr	oom						
		Analyzed		Non-	Asbestos			
TEST	_	Date	Color	Fibrous	Non-Fibrous	Asbestos	Comment	
PLM		6/05/2014	Brown/White	15%	85%	None Detected		ويستعد المتساوية المساوية
Client Sample ID:	09RB060414	-Mastic					Lab Sample ID:	041415620-0009A
Sample Description:	Rear Bedr	oom						
		Analyzed			Asbestos			
TEST		Date	Color		Non-Fibrous	Asbestos	Comment	
PLM		6/05/2014	Black	0%	95%	5% Chrysotile		
Client Sample ID:	10RB060414	-Drywall					Lab Sample ID:	041415620-0010
Sample Description:	Rear Bedr	oom						
0.15		Analyzed	3.3.4		Asbestos	1.000.000	6	
TEST		Date	Color	Fibrous	Non-Fibrous	Asbestos	Comment	
PLM		6/05/2014	Brown/Gray	20%	80%	None Detected		
Client Sample ID:	10RB060414	-Mastic					Lab Sample ID:	041415620-0010A
Sample Description:	Rear Bedr	oom						
		0.0		- 1 <u>5</u> .0	hovio 👘			
		Analyzed			Asbestos			
TEST PLM		Date	Color	Fibrous	Non-Fibrous	Asbestos	Comment	
		6/05/2014			Stop P	ositive (Not Analyzed)		



200 Route 130 North Cinnaminson, NJ 08077 Phone/Fax: (800) 220-3675 / (856) 786-5974 http://www.EMSL.com / cinnasblab@EMSL.com EMSL Order ID: Customer ID: Customer PO: Project ID:

041415620 ENVI65

			and the second	via EPA	600/R-93/1	16		
Client Sample ID:	11RB060414						Lab Sample ID:	041415620-0011
Sample Description:	Garage							
		Amelioned						
TEST		Analyzed Date	Color	Fibrous	-Asbestos Non-Fibrous	Asbestos	Comment	
PLM		6/05/2014	Gray/White	0%		<1% Chrysotile	Comment	
	1000000444					sin onysour	1-1-0-1-10-	
Client Sample ID: Sample Description:	12RB060414						Lab Sample ID:	041415620-0012
Sample Description:	Garage							
		Analyzed		Non	-Asbestos			
TEST		Date	Color	Fibrous	Non-Fibrous	Asbestos	Comment	
PLM		6/05/2014	Gray/White	0%	100%	<1% Chrysotile		
TEM Grav. Reduction		6/08/2014	Gray /White	0.0%	*************	0.54% Chrysotile		
Client Sample ID:	13RB060414		The second second second				Lab Sample ID:	041415620-0013
Sample Description:	Exterior							
	Enterior							
		Analyzed		Non	-Asbestos			
TEST		Date	Color	Fibrous	Non-Fibrous	Asbestos	Comment	
PLM		6/05/2014	White	0%	100%	None Detected	1 10 10 10 10 10 10 10 10	
Client Sample ID:	14RB060414						Lab Sample ID:	041415620-0014
Sample Description:	Exterior							
		Analyzed		Non	-Asbestos			
TEST		Date	Color	Fibrous	Non-Fibrous	Asbestos	Comment	
PLM		6/05/2014	White	0%		None Detected		36101016301010401041111
TEM Grav. Reduction	20.00 0.00	6/08/2014	White	0.0%	100%	None Detected		
Client Sample ID:	15RB060414						Lab Sample ID:	041415620-0015
Sample Description:	Exterior							
		Analyzed			-Asbestos	1.5.5	9.000	
TEST		Date	Color	Fibrous	Non-Fibrous	Asbestos	Comment	
PLM		6/05/2014	Gray	0%	100%	None Detected		
Client Sample ID:	16RB060414						Lab Sample ID:	041415620-0016
Sample Description:	Exterior							
		and to be						
TEOT		Analyzed	0.1		Asbestos	14000		
PLM	-	Date 6/05/2014	Color Gray	Fibrous 0%	Non-Fibrous	Asbestos	Comment	
TEM Grav. Reduction		6/08/2014	Gray	0.0%	100% 100%	None Detected None Detected	***********	*******
	1700000444			0.075	10070	Hone Dettetted	1.1.0.000	
Client Sample ID:	17RB060414	-Skim Coat					Lab Sample ID:	041415620-0017
Sample Description:	Exterior							
		Analyzed		Non	Asbestos			
TEST		Date	Color	Fibrous	Non-Fibrous	Asbestos	Comment	
PLM		6/05/2014	White	0%	100%	None Detected		
Client Sample ID:	17RB060414				100.04		Lab Sample ID:	041415620-0017A
Sample Description:		-base coat					cao sample ID:	041410020-0017A
sample beschption:	Exterior							
		Analyzed		Non	Asbestos			
TEST		Date	Color		Non-Fibrous	Asbestos	Comment	
PLM		6/05/2014	Gray	0%	100%	None Detected		
				147 N	a second a failed	and the second s		



200 Route 130 North Cinnaminson, NJ 08077 Phone/Fax: (800) 220-3675 / (856) 786-5974 http://www.EMSL.com / cinnasblab@EMSL.com EMSL Order ID: Customer ID: Customer PO: Project ID: 041415620 ENVI65

1000		2		via EPA	600/R-93/11	6		
Client Sample ID:	18RB060414	-Skim Coat					Lab Sample ID:	041415620-0018
Sample Description:	Exterior							
		Analyzed		Non	Asbestos			
TEST		Date	Color	Fibrous	Non-Fibrous	Asbestos	Comment	
PLM		6/05/2014	White	0%	100%	None Detected		A COMPANY TO THE
Client Sample ID:	18RB060414	-Base Coat					Lab Sample ID:	041415620-0018A
Sample Description:	Exterior							
1.001		Analyzed		Non	Asbestos			
TEST		Date	Color	Fibrous	Non-Fibrous	Asbestos	Comment	
PLM	1.00	6/05/2014	Gray	0%	100%	None Detected	-	
Client Sample ID:	19RB060414	-Skim Coat					Lab Sample ID:	041415620-0019
Sample Description:	Exterior							
		Analyzed		New				
TEST		Analyzed Date	Color	Fibrous	Asbestos Non-Fibrous	Asbestos	Comment	
PLM		6/05/2014	White	0%	100%	None Detected	- on mont	
Client Sample ID:	19RB060414				(4912		Lab Sample ID:	041415620-0019A
Sample Description:	Exterior	Suse coat					cao Sample ID:	541416020-0019A
	Extend							
		Analyzed		Non	Asbestos			
TEST		Date	Color	Fibrous	Non-Fibrous	Asbestos	Comment	
PLM		6/05/2014	Gray	0%	100%	None Detected		
Client Sample ID:	20RB060414						Lab Sample ID:	041415620-0020
Sample Description:	Exterior							
		Analyzed		Non	Asbestos			
TEST		Date	Color	Fibrous	Non-Fibrous	Asbestos	Comment	
PLM		6/05/2014	Black	15%	83%	2% Chrysotile	and the second	
Client Sample ID:	21RB060414						Lab Sample ID:	041415620-0021
Sample Description:	Exterior							
		American						
TEST		Analyzed Date	Color		Asbestos Non-Fibrous	Asbestos	Comment	
PLM		6/05/2014	60101	ribious	1.124	ositive (Not Analyzed)	Comment	
					dish :			
Analyst(s)	11							
Alexis Kum	PLM	Tanta	(14)			0		a.
Chris Little Quynh Vu	TEM Grav. R PLM	eduction	(6)			XA	Tale	Seent
acayini vu	1. FIM		(13)			1st	grand	~ gui
						Cton	hen Siegel, CIH, Lab	oraton Managor
						otep	or other Approved	
Any questions stars	contrat Chair	Cional					or other Approved	Orginal of y
Any questions please	contact Steve	Siegel.			al a los		44, T. S. L.	
EMSL maintains liability lim	nited to cost of analy	sis. This report relat	es only to the samples r	eported above and m	ay not be reproduced, ex	cept in full, without written appro llection activities or analytical me	avail by EMSL. This test rep	ort must
						y reliable in detecting asbestos in		
	L Analylical, Inc. Cir	nnaminson, NJ NVLA	P Lab Code 101048-0,	AIHA-LAP, LLC-IHLA	P Lab 100194, NYS ELA	P 10872, NJ DEP 03038		
responsible for the accurac	A STANDARY FOR MALL FOR	nnaminson, NJ NVLA	NP Lab Code 101048-0,	AIHA-LAP, LLC-IHLA	P Lab 100194, NYS ELA	P 10872, NJ DEP 03036		

A Vertical Technologies Corporation	Survey Form 01	Client: <u>NJ DEP Sayreville - Blue Acres - LAN Associates</u> Building: のし Weber Ave	Material Description	Bypsun Drywell and Jon + longand	Paper on Roof						
		EP Sayreville – Blue A	Material Type	Shreetrock	Verson Ruma						
		Client: <u>NJ D</u>	I.D. Code	01	63						

041415617

ENVIRONMENTAL CONNECTION INC A Vertical Technologies Corporation

AHERA Survey Form 04

CLIENT PROJECT BUILDING

: LAN Associates : Environmental Survey : NJ DEP Blue Acres - Sayreville - 81 Weber Are DATE : 6-4-14 TECHNICIAN : R. Dear free free PROJECT #: 14148-01

ASBESTOS ANALYSIS OF BULK MATERIALS

-
-
e
alyze A
Long
RCCR
2-1216

1

	EMSL	Analyti	cal, Inc.				EMSL Order ID:	041415617
EMSL	200 Route	130 North	Cinnaminson, NJ	08077			Customer ID: Customer PO:	ENVI65
			-3675 / (856) 786-				Project ID:	
-			n / cinnasblab@EN			(
Attn: R. Broad	lwater	S. Sechi			Phone:	(609)	392-4200	
		nection, Inc.			Fax:			
1.1.1.1.1.1.1.1.1.1.1.1.1.1.1.1.1.1.1.	h Warren S				Collected:	6/ 4/20		
Trenton,	NJ 0860	18			Received: Analyzed:	6/04/2 6/08/2		
Proj: LAN Ass	ociates / Er	vironmenta	Survey / NJ DEP	Blue Acres				
				1. A.			J.A.C. 8:60 and	12:120
				via EPA 6	00/R-93/116			
Client Sample ID:	22RB060414						Lab Sample ID:	041415617-0001
Sample Description:	Througho	ut						
		Analyzed		Non-A	sbestos			
TEST		Date	Color	Fibrous M	Ion-Fibrous	Asbestos	Comment	
PLM		6/05/2014	Brown/White	45%	55%	None Detecte	d	
Client Sample ID:	22RB060414	-Joint Compou	nd				Lab Sample ID:	041415617-0001A
Sample Description:	Througho	ut						
		A Second						
TEOT		Analyzed	0.1		sbestos	4.541.0400 II.		
TEST		Date 6/05/2014	Color White	Fibrous N 0%	Ion-Fibrous 100%	Asbestos None Detecte	Comment	
	2200000000		VIIIIG	070	100%	None Detecte		
Client Sample ID:	23RB060314						Lab Sample ID:	041415617-0002
Sample Description:	Througho	ut						
		Analyzed		Non-A	sbestos			
TEST		Date	Color		Ion-Fibrous	Asbestos	Comment	
PLM		6/05/2014	Brown/Gray	20%	80%	None Detecte	d	
Client Sample ID:	23RB060314	-Joint Compou	nd				Lab Sample ID:	041415617-0002A
Sample Description:	Througho	ut						
		Analyzed	2.11		sbestos			
TEST	_	Date	Color	and we reached to	Ion-Fibrous	Asbestos	Comment	
the loss of the	NY REAL PROPERTY	6/05/2014	White	0%	100%	None Detecte	5 10 pt 1 1 2 0 0	
Client Sample ID:	24RB060314						Lab Sample ID:	041415617-0003
Sample Description:	Exterior							
		Analyzed		Non-A	sbestos			
TEST		Date	Color		Ion-Fibrous	Asbestos	Comment	
PLM		6/05/2014	Gray/Black/Green	20%	80%	None Detecte		
Client Sample ID:	25RB060314						Lab Sample ID:	041415617-0004
Sample Description:	Exterior						6.000 - 601 .0 15 10.1	6 / Sec. 10, 2122
1994 X 1997 B 1997 B								
		Analyzed		Non-A	sbestos			
TEST		Date	Color		lon-Fibrous	Asbestos	Comment	
PLM TEM Grav. Reduction	010000000000	6/05/2014 6/08/2014	3ray/Various/Black 3ray /Various /Blac	20% 0.0%	80% 100%	None Detecte None Detecte	*******************	
Client Sample ID:	26RB060314				- 111 MD		Lab Sample ID:	041415617-0005
Sample Description:	Exterior						and sample int	
an a	2,10101							
		Analyzed		Non-A	sbestos			
TEST		Date	Color	and the second se	lon-Fibrous	Asbestos	Comment	
PLM		6/05/2014	Black	65%	35%	None Detecte	d	



200 Route 130 North Cinnaminson, NJ 08077 Phone/Fax: (800) 220-3675 / (856) 786-5974 http://www.EMSL.com / cinnasblab@EMSL.com EMSL Order ID: 041 Customer ID: ENV Customer PO: Project ID:

041415617 ENVI65

Summary Test Report for Asbestos Analysis in Accordance with N.J.A.C. 8:60 and 12:120 via EPA 600/R-93/116

and the second se	and the second second second				000/11-35/110		the second	and set of any site property in the set of the
Client Sample ID:	27RB060314	(17.10.10.10.10.10.10.10		Lab Sample ID:	041415617-0006
Sample Description:	Exterior							
		Analyzed		Non	-Asbestos			
TEST		Date	Color	Fibrous	Non-Fibrous	Asbestos	Comment	
PLM	An	6/05/2014	Black	50%	50%	None Detected	Contact of the Arthree	
TEM Grav. Reduction		6/08/2014	Black	0.0%	100%	None Detected		********************

Analyst(s)

Chris Little	TEM Grav. Reduction
Erica Valent	PLM
Frank Dicrescenzo	PLM

Seen

Stephen Siegel, CIH, Laboratory Manager or other Approved Signatory

Any questions please contact Steve Siegel.

EMSL maintains liability limited to cost of analysis. This report relates only to the samples reported above and may not be reproduced, except in full, without written approval by EMSL. This test report must not be used to claim product endorsement by NVLAP or any agency of the U.S. Government. EMSL bears no responsibility for sample collection activities or analytical method limitations. The laboratory is not responsible for the accuracy of results when requested to physically separate and analyze layered samples. PLM alone is not consistently reliable in detecting asbestos in floor coverings and similar NOBs.

Samples analyzed by EMSL Analytical, Inc. Cinnaminson, NJ NVLAP Lab Code 101048-0, AIHA-LAP, LLC-IHLAP Lab 100194, NYS ELAP 10872, NJ DEP 03036

(2)

(4) (4)

Initial report from: 06/05/201411:04:32

Test Report:EPAMultiTests-7,26.0 Printed: 6/08/2014 09:16PM

APPENDIX II

CERTIFICATIONS/ACCREDITATIONS

Asbestos Online Training, LLC

13987 94th Avenue N. Semínole, FL 33776

727-593-3067

Asbestos Survey & Mechanical (AHERA Building Inspector) Refresher Training

This is to certify that

Dominick Dercole

Training was in accordance with Title II of TSCA, 40 CFR Part 763. Appendix C to Subpart E as revised

Date of Course Examination 11/27/2013

Date of Course Completion 11/27/2013

Expiration Date 11/27/2014

Certificate # 112713110

Course # FL-490006359 Provider # FL-490005406

Urmon Hoterts

INSTRUCTOR

Certificate of Completion

Rvan Broadwater

for successfully completing the prescribed course of study in

Building Inspector Refresher Course Pennsylvania Asbestos

ACCESS TRAINING SERVICES, INC. presented by

under TSCA Title II

7921 River Road, Pennsauken, NJ 08110 (856) 665-3449

N/A

Course Date

Social Security Number Not Provided

1/18/14

Exam Date

1/18/15


Expiration Date

ACC-0114-6-021 Certificate Number

Mark K. Schläger

Training Director

and a



DISCLAIMER

Non-observable asbestos containing materials found in such areas as vinyl asbestos floor tile which has been overlaid with plywood, insulated piping lines in wall cavities, asbestos nailcrete below tongue and groove flooring, internal boiler ACM, ACM on pipes buried in concrete slabs and other potential ACM which is inaccessible for sample extraction due to the physical coverage of the material. EC will ensure, however, that due diligence is observed in performing sampling by generally recognized industry sampling practices.

FEMA - BEST PRACTICES FOR LOWER IMPACT DEBRIS REMOVAL AND DEMOLITIONS New Jersey, Sandy Disaster Response (Version 3.7- 6/6/13)

• Desktop Review:

o Prior to any soil disturbing activities all properties will be reviewed using known historic properties and archaeologically sensitive areas. Any identified archaeological sites on or adjacent to the property will have a buffer created by an SOI qualified archaeologist to avoid impacting the known site.

• General Approach to Minimize Impact to Soil:

o When using heavy equipment, work from hard or firm surfaces to the fullest extent possible, to avoid sinking into soft soils.

o The Applicant will ensure, to the fullest extent possible, that its contractors minimize soil disturbance when operating heavy equipment on wet soils (6 inches or less).

o Excavation and burial of debris on site is not permitted, except where noted below.

• Activity Specific Guidelines:

- o Woody Debris Removal (including Rootballs):
 - The Applicant will ensure, to the fullest extent possible, that the removal of uprooted trees, limbs and branches from public rights of way, public area and the transport and disposal of such waste to existing licensed waste facilities or landfills. This includes the temporary establishment and expansion of non-hazardous debris staging, reduction, and disposal areas at licensed transfer stations, or existing hard-topped or graveled surfaces (e.g. parking lots, roads, athletic courts) but not the creation of new or temporary access roads.
 - Removal of debris from private property provided that buildings are not affected, ground disturbance is minimal and in-ground elements, such as driveways, walkways or swimming pools are left in place.
 - Chipping and disposal of woody debris by broadcasting within existing rights-of-way.
 - Removal of uprooted trees and woody debris from the following areas DOES require additional historic review. (Cemeteries, Battlegrounds, Historic landscapes, Historic parks, Undisturbed ground, and Historic districts (but not along public rights-of-way)).

o Filling Voids

• Any voids which require filling because they are a "health and safety issue" will be filled with fill from an approved, established source.

o Surface Grading and Site Clean-Up

• The Applicant will ensure, to the fullest extent possible, that its contractors will limit site grading to within the first six (6) inches of the existing surface elevation (e.g., side walk level, driveway level, slab level, etc.).

o Demolition

Foundation Removal

• The Applicant will ensure, to the fullest extent possible, that the contractors will limit excavation to within two (2) feet of the foundation perimeter and will not excavate more than six (6) inches below the depth of the foundation to minimize soil disturbance.

Slab/Driveway/Sidewalk Removal

• The Applicant will ensure, to the fullest extent possible, that the contractors will limit excavation to within one (1) foot of the slab/driveway/sidewalk perimeter and will not excavate more than six (6) inches below the depth of the asphalt/concrete to minimize soil disturbance.

Oil Tank Location/Removal

- The Applicant will ensure, to the fullest extent possible, that approved methods will be used in locating an underground oil tank. Approved methods include using a magnetometer, probe, or GPR system. Trenches are not permitted.
- The Applicant will inform, to the fullest extent possible, landowner's of best practice guidelines for oil tank removal and they are made aware of the NJDEP spill hotline and state regulations for contamination remediation. Best practices for tank removal would be to use smaller machines with approximately two (2) foot wide buckets for excavation to reduce potential soil disturbance.

Septic Tanks

• The Applicant will ensure, to the fullest extent possible, that fill required in the decommissioning of septic tanks is from an approved, established source.

o If the building or structure has been destroyed by the event and there are remaining Structural Features or Utilities that Require Removal, then:

- Utility lines will be disconnected and capped. In cases where there are no shut-off valves, limited excavation within the utility rights-of-way will be required to cap these service lines.
- Shearing off of at the ground-surface is strongly encouraged so that further soil disturbance is minimized.

• Treatment of Unanticipated Discoveries:

o Archaeological Materials/Human Remains

- If debris removal activities disturb archaeological artifacts (e.g. old bricks, ceramic pieces, historic bottle glass or cans, coins, beads, stones in the form of tools [arrow heads], pieces of crude clay pottery, etc.), archaeological features (e.g. grave markers, house foundations, cisterns, etc.) or human remains the Applicant will ensure to the fullest extent possible that the Contractor immediately stops work in the vicinity of the discovery and take all reasonable measures to avoid or minimize harm to the finds. In such cases, the Applicant will immediately inform the New Jersey State Historic Preservation Office SHPO and FEMA (also the local law enforcement, county corner/medical examiner and county OEM representative for human remains, in accordance with applicable New Jersey SHPO and state guidelines) of the discovery for further guidance. The Applicant will ensure that the Contractor does not proceed with work in the areas of concern until FEMA staff has completed consultation with the (SHPO) and other interested parties, as necessary.
- To ensure that all applicable State and local laws are adhered to, and permission from all appropriate parties is obtained to remove remains, the Applicant must also determine appropriate legal measures under New Jersey Cemetery law (N.J.S.A. 45:27-23.c).

FEMA reserves the right to conduct unannounced field inspections and observe debris removal activities to verify compliance with LIDRS. Failure to comply with these stipulations may jeopardize the Applicant's receipt of federal funding.

FEMA and the State Historic Preservation Office (SHPO) have agreed that the Applicant is responsible for ensuring that their demolition contractor adheres to these work restrictions known as Best Practices For Lower Impact Debris Removal and Demolitions for FEMA Public Assistance and Hazard Mitigation Grant Program eligible activities.