

Using the New Jersey Department of Agriculture USA Plants Portal



NEW JERSEY DEPARTMENT OF AGRICULTURE Division of Plant Industry

Step 1 - Open the USA Plants NJDA Portal using the link below:

https://wwwdnet2-ag.nj.gov/AG_USAPlants/ SecurityLogin.aspx

If the above link states an error message use this link:

https://www-agr.nj.gov/agriculture/AG NJFARMS/welcome.html

Then, scroll to the bottom to where you see "Nursery Inspection and Certification" and proceed with the following instructions below!

Step 2 - On the login homepage, select the "register" option:

NEW JERSEY DEPARTMENT OF AGRICULTURE	
NJ Plants Home Page Agricultural Chemisty Program	User Name:* Password:*
Product Registration Nursery Grower/Dealer Search	Change Password After Successful Logon. Other Options
Logon / Register	Register Register for access to Plants - NJ Department of Agriculture Forgot Password Forgot your Password? Retrieve it Here!
	Frequently Asked Questions
	Home FAQ

Step 3 - Fill out the information requested on the "Register User" page and take notice of where it says "Pin ID". You will find this on your NJDA invoice. See the graphics below:

NEW JERSE DEPARTMENT OF AGRICULTU	Y			
NJ Plants Home Page	Register User	directions below your license	e to fill out this inform	ation:
Agricultural Chemisty Program	USAPlants ID:*		100000000000000000000000000000000000000	Need Help?
Product Registration	New User Name:*			inco incip.
Nursery Grower/Dealer Search	Email Address:* First Name:*			
Logon / Register	Phone:* New Password:*			
	Confirm Password:*			
		Save Back		
		Home FAQ		



NEW JERSEY DEPARTMENT OF AGRICULTURE
DIVISION OF PLANT INDUSTRY
PO BOX 330
TRENTON NJ 08625-0330

INVOICE

NURSERY STOCK DEALER'S AGREEMENT

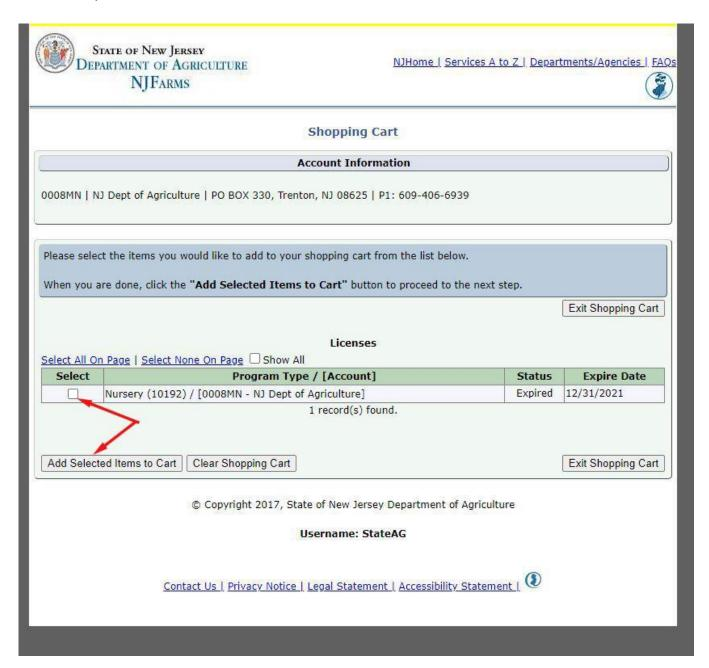
01/12/2022

NJ DEPT OF AGRICULTURE PO BOX 330 TRENTON, NJ 08625 USAPlants ID: 0008MN
PIN: 6428
DECID: 10192
Telephone:

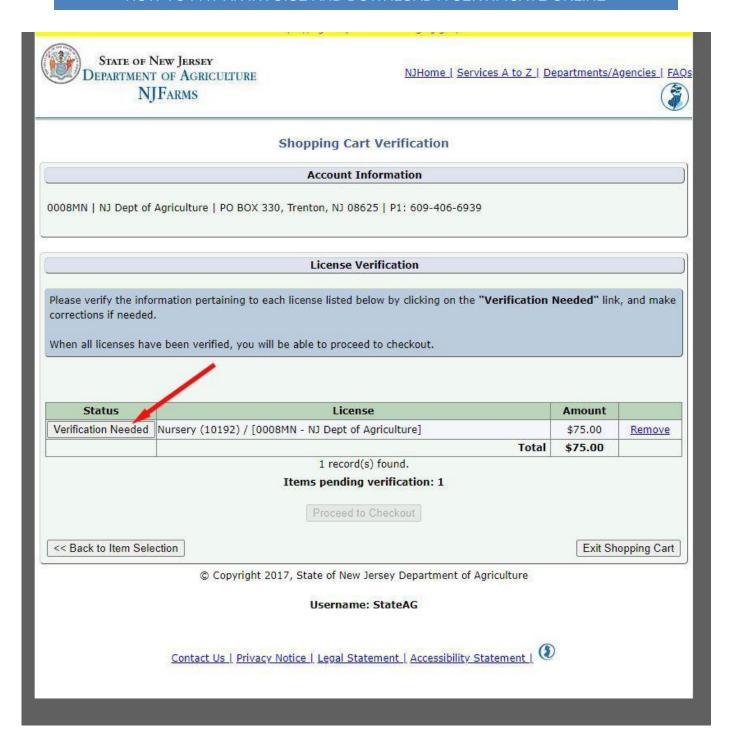
Email:

Step 4: Once you successfully register your account with USA Plants, you will receive an email with your username and password to keep for your records. *Be sure to save this username and password as it will be used to access your account for future transactions.

Step 5: Log in to your account and select the "Shopping Cart" option from the home screen. On the shopping cart screen, you will see the invoice in which you will need to pay. Check the select option in front of the invoice, then click "Add Selected Items to Cart":



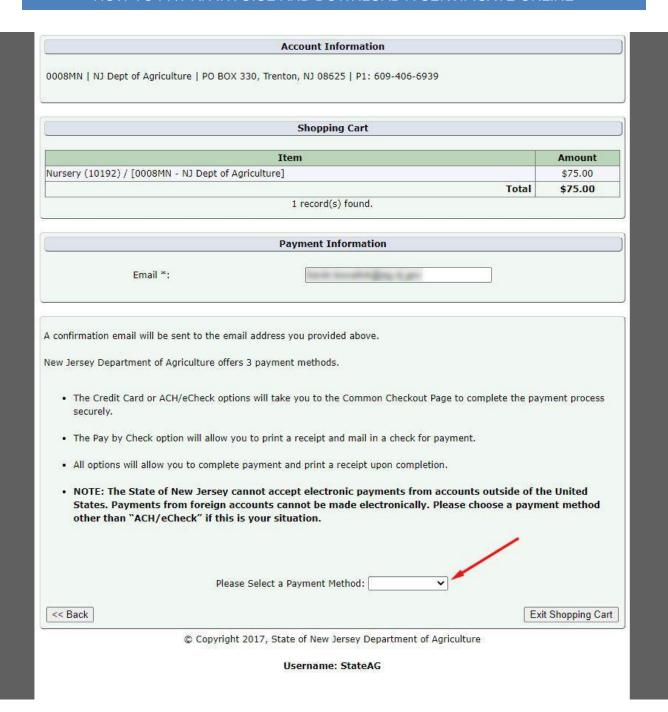
Step 6: Once the invoice is added to the cart, select the "Verification Needed" option under the "Status" bar:



Step 7: Fill out all the required information on the verification page. This includes stock sources if you are renewing your dealers license. You will have to select "add" and add each stock source there:

		Licens	se Information		
Business Type *:	Dealer	~	Class of Business *:	N/A	•
Operation Types					
Stock Types					
Annuals					
☐ Aquatic Plants			☐ Evergreen		
Barberry			☐ Fruit Trees		
Blueberry			Groundcover	90	
Broadleaf Evergreen			Herbaceous Perenn	ials	
Bulbs			Roses		
Deciduous Shrubs			Small Fruit		
Deciduous Trees			Vines		
a you have stack from atk			m by name and address. If	no, check below. DEALER	S MUST
ROVIDE STOCK SOURCE No, I do not buy stock					
ROVIDE STOCK SOURCE No, I do not buy stock	from other source	ces	From: 🕶 To: 2023 🕶	Ye	ar: Show All
ROVIDE STOCK SOURCE No, I do not buy stock	from other source	ces e Stock Sources		Ye Phone	ar: Show All
ROVIDE STOCK SOURCE No, I do not buy stock	from other source	ces e Stock Sources	From: To: 2023 Cord(s) found.		
ROVIDE STOCK SOURCE No, I do not buy stock Add lame	from other source	ces e Stock Sources		Phone	
ROVIDE STOCK SOURCE No, I do not buy stock Add lame	Duplicate Address	e Stock Sources 0 rec		Phone	Year
ROVIDE STOCK SOURCE	Duplicate Address	oces © Stock Sources 0 reconst 2017, State of	cord(s) found.	Phone	Year

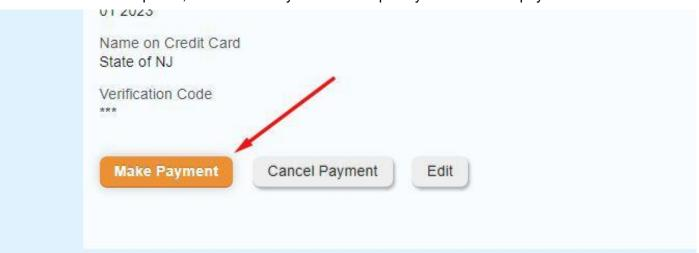
Step 8: Click "Accept and Continue" once completed entering stock sources and other required information. You are now able to proceed to checkout in the cart. Enter your email for receipt of payment then select "Credit Card" under payment method:



Step 9: Next you will be taken to the State of NJ Payment Management System for credit card processing. Please fill out all required information on the screen:

	State of New Jersey PAYMENT N	Ianagement Services		
ou have selected to pay by credit card. Complete Customer Billing	Information and enter Credit Card Inform	nation.		
	Transaction Summary			
	Description		Amount	
	Agriculture Test Service		\$75.00	
		Service Fee	\$2.00	
		Pay now with New Jersey Government Services	\$77.00	
	Company Name NJ Dept of Agriculture Billing Address * PO BOX 330 Billing Address 2 Billing City *			
	Trenton Country * United States	v		
	State * New Jersey			
	ZIP/Postal Code * 08625			
	Phone Number * ###################################			

Once this is completed, click "Make Payment" to complete your credit card payment:



Step 10: Once payment is completed, you will receive an email with confirmation that the payment went through. Feel free to save this in your records as a receipt of payment. You will now see "Print All" available under the "Licenses" tab in the shopping cart. Click this for your

updated certificate:

THIS IS NOT THE PRODUCTION SITE, THIS IS: https://ag-usaplants.testmwg.nj.gov/



NJHome | Services A to Z | Departments/Agencies | FAQs



Transaction Confirmation

Account Information

0008MN | NJ Dept of Agriculture | PO BOX 330, Trenton, NJ 08625 | P1: 609-406-6939

Your USAPlants order has been processed successfully.

Order Number: f4e0b5ff-92a4-4e50-8fe3-35579d945dbe

Total: \$75.00 + \$2.00 Service Fee.

Below is a summary of your order. This document serves as a record for your transaction.

You will also receive an electronic receipt via the email address you provided on the checkout page.

If you did not recieve a confirmation email and would like a record of the payment, please print this page.

Shopping Cart

Please click on the "Print" links below to view and print your licenses. If you have trouble printing, <u>view the Frequently Asked Questions (FAQ)</u>.

Item	Amount	License
Nursery (10192) / [0008MN - NJ Dept of Agriculture]	\$75.00	
Total	\$75.00	Print All

1 record(s) found.

Transaction Date: 1/18/2022

Credit Card: *1881

Credit Card Confirmation #: TEST123 Total Amount Charged: \$77.00

Print Invoice

Back to Account Home

© Copyright 2017, State of New Jersey Department of Agriculture

Username: StateAG

Step 11: Print and save your certificate. Once you select "Print All", a PDF of your updated certificate will pop up. There are two options in the upper right corner - print and save. It is very important to save a copy of your certificate on your device so you can easily print

another copy if need be:

