# OFFENDERS IN NEW JERSEY CORRECTIONAL INSTITUTIONS ON JANUARY 1, 2011, BY AGE

The age of the offender is the chronological age as of January 1, 2011.

#### OFFENDERS IN CORRECTIONAL INSTITUTIONS BY AGE

Age	Tot	al	Prison	Males	Youth C	complex	AD	TC	Edna l	Mahan	Other Fa	ncilities
	#	%	#	%	#	%	#	%	#	%	#	%
TOTAL OFFENDERS	25,139	100%	15,882	100%	4,353	100%	700	100%	825	100%	3,379	100%
< 17 Years	1	0%	0	0%	0	0%	0	0%	1	0%	0	0%
17 Years	5	0%	0	0%	4	0%	0	0%	1	0%	0	0%
18-20 Years	707	3%	59	0%	583	13%	8	1%	10	1%	47	1%
21-22 Years	1,614	6%	295	2%	1,123	26%	8	1%	37	4%	151	4%
23-24 Years	1,804	7%	539	3%	1,022	23%	19	3%	47	6%	177	5%
25-27 Years	2,953	12%	1,352	9%	1,190	27%	26	4%	70	8%	315	9%
28-30 Years	2,835	11%	1,950	12%	398	9%	36	5%	103	12%	348	10%
31-33 Years	2,618	10%	2,096	13%	28	1%	45	6%	84	10%	365	11%
34-36 Years	2,103	8%	1,666	10%	2	0%	45	6%	71	9%	319	9%
37-39 Years	2,031	8%	1,618	10%	1	0%	57	8%	70	8%	285	8%
40-44 Years	2,939	12%	2,309	15%	1	0%	96	14%	118	14%	415	12%
45-49 Years	2,344	9%	1,803	11%	1	0%	122	17%	112	14%	306	9%
50-54 Years	1,429	6%	1,118	7%	0	0%	83	12%	64	8%	164	5%
55-59 Years	703	3%	567	4%	0	0%	64	9%	16	2%	56	2%
60-64 Years	374	1%	296	2%	0	0%	44	6%	12	1%	22	1%
65+ Years	282	1%	214	1%	0	0%	47	7%	9	1%	12	0%
Not Coded	397	2%	0	0%	0	0%	0	0%	0	0%	397	12%

- The median age for adult inmates is 33 years.
- Three percent (3%) of all adult offenders are 20 years of age or younger.
- Thirty-six percent (36%) of all adult offenders are between the ages of 21-30.
- Twenty-six percent (26%) of all adult offenders are 31 to 39 years of age.
- Thirty-two percent (32%) of all adult offenders are 40 years of age and older.

# **Prison Complex Offenders By Age**

Institution	Total	< 17 Years	17 Years	18-20 Years	21-22 Years	23-24 Years	25-27 Years	28-30 Years	31-33 Years	34-36 Years	37-39 Years	40-44 Years	45-49 Years	50-54 Years	55-59 Years	60-64 Years	65+ Years	Unspec
Bayside	1,333		0	2	20	37	113	190	222	153	153	193	131	71	29	14	5	
Main	100%	0%	0%	0%	2%	3%	8%	14%	17%	11%	11%	14%	10%	5%	2%	1%	0%	0%
Bayside	659	0	0	0	4	11	27	81	73	75	72	121	107	61	18	7	2	
Farm	100%	0%	0%	0%	1%	2%	4%	12%	11%	11%	11%	18%	16%	9%	3%	1%	0%	0%
Bayside	298	0	0	0	8	12	22	38	36	43	45	47	31	11	4	1	0	0
Ancora	100%	0%	0%	0%	3%	4%	7%	13%	12%	14%	15%	16%	10%	4%	1%	0%	0%	0%
Bayside Total	2,290	0	0	2	32	60	162	309	331	271	270	361	269	143	51	22	7	0
_	100%	0%	0%	0%	1%	3%	7%	13%	14%	12%	12%	16%	12%	6%	2%	1%	0%	
CRAF	269	0	0	0	1	8	25	43	34	29	19	46	32	19	11	2	0	0
Jones Farm	100%	0%	0%	0%	0%	3%	9%	16%	13%	11%	7%	17%	12%	7%		1%		
CRAF	606	0	0	16	30	41	63	78	87	49	69	71	51	29	10	9	3	0
Reception	100%	0%	0%	3%	5%	7%	10%	13%	14%	8%	11%	12%	8%	5%	2%	1%	0%	0%
CRAF Total	875	0	0	16	31	49	88	121	121	78	88	117	83	48	21	11	3	0
	100%	0%	0%	2%	4%	6%	10%	14%	14%	9%	10%	13%	9%	5%	2%	1%	0%	0%
East Jersey	1,369	0	0	3	3	16	83	147	158	168	133	199	180	138	67	37	37	0
Main	100%	0%	0%	0%	0%	1%	6%	11%	12%	12%	10%	15%	13%	10%	5%	3%	3%	0%
East Jersey	111	0	0	0	0	0	5	9	16	10	10	24	23	12	1	1	0	0
Camp	100%	0%	0%	0%	0%	0%	5%	8%	14%	9%	9%	22%	21%	11%	1%	1%	0%	0%
East Jersey	1,480	0	0	3	3	16	88	156	174	178	143	223	203	150	68	38	37	0
Total	100%	0%	0%	0%	0%	1%	6%	11%	12%	12%	10%	15%	14%	10%	5%	3%		

# **Prison Complex Offenders By Age**

Institution	Total	< 17 Years	17 Years	18-20 Years	21-22 Years	23-24 Years	25-27 Years	28-30 Years	31-33 Years	34-36 Years	37-39 Years	40-44 Years	45-49 Years	50-54 Years	55-59 Years	60-64 Years	65+ Years	Unspec
Midstate	697	0	0	2	4	15	44	66	81	75	75	121	109	58		12	3	0
	100%	0%	0%	0%	1%	2%	6%	9%	12%	11%	11%	17%	16%	8%	5%	2%	0%	0%
NJ State Prison	30	0	0	2	4	4	4	7	1	3		3	0	_	0	0	0	_
Ad Seg Female	100%	0%	0%	7%	13%	13%	13%	23%	3%	10%	0%	10%	0%	7%	0%	0%	0%	0%
NJ State Prison	1,921	0	0	4	39	81	168	155	196	177	224	268	241	155	100	61	52	0
Main	100%	0%	0%	0%	2%	4%	9%	8%	10%	9%	11%	14%	12%	8%	5%	3%	3%	0%
NJ State Prison	1,951	0	0	6	43	85	172	162	197	180	224	271	241	157	100	61	52	0
Total	1,931	0%	0%	0%	2%	4%	9%	8%	10%		11%	14%	12%	8%		3%	3%	
1000	10070	070	070	0 70	270	770	370	070	1070	370	1170	1 7 70	1270	070	070	070	070	070
Northern	2,301	0	0	6	36	70	170	274	339	256	253	353	227	164	81	45	27	0
Main	100%	0%	0%	0%	2%	3%	7%	12%	15%	11%	11%	15%	10%	7%	4%	2%	1%	0%
Northern	599	0	0	5	56	68	101	94	87	44	48	52	21	13	6	3	1	0
Ad Seg Male	100%	0%	0%	1%	9%	11%	17%	16%	15%	7%	8%	9%	4%	2%	1%	1%	0%	0%
Northern Total	2,900	0	0	11	92	138	271	368	426	300	301	405	248	177	87	48	28	0
Total	100%	0%	0%	0%	3%	5%	9%	13%	15%		10%	14%	9%	6%	_	2%	1%	
Southern	2,315		0	2	23	61	209	341	362	267	212	368	249		55	23	9	
	100%	0%	0%	0%	1%	3%	9%	15%	16%	12%	9%	16%	11%	6%	2%	1%	0%	0%
South Woods	3,374	0	0	17	67	115	318	427	404	317	305	443	401	251	153	81	75	0
	100%	0%	0%	1%	2%	3%	9%	13%	12%	9%	9%	13%	12%	7%	5%	2%	2%	0%
SUBTOTAL	15,882	0	0	59	295	539	1,352	1,950	2,096	1,666	1,618	2,309	1,803	1,118	567	296	214	0
PRISON MALES	100%	0%	0%	0%	293	3%	9%	1,930	13%	,	1,018	15%	11%	7%	4%	2%	1%	

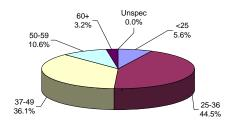
### **Prison Complex Offenders By Age**

Institution	Total	< 17 Years	17 Years	18-20 Years	21-22 Years	23-24 Years	25-27 Years	28-30 Years	31-33 Years	34-36 Years	37-39 Years	40-44 Years	45-49 Years	50-54 Years	55-59 Years	60-64 Years	65+ Years	Unspec
ADTC	700	0	0	8	8	19	26	36	45	45	57	96	122	83	64	44	47	0
	100%	0%	0%	1%	1%	3%	4%	5%	6%	6%	8%	14%	17%	12%	9%	6%	7%	0%
Subtotal	16,582	0	0	67	303	558	1,378	1,986	2,141	1,711	1,675	2,405	1,925	1,201	631	340	261	0
	100%	0%	0%	0%	2%	3%	8%	12%	13%	10%	10%	15%	12%	7%	4%	2%	2%	0%
Mahan - Female	825	1	1	10	37	47	70	103	84	71	70	118	112	64	16	12	9	0
Prison	100%	0%	0%	1%	4%	6%	8%	12%	10%	9%	8%	14%	14%	8%	2%	1%	1%	0%
<b>Total Prison</b>	17,407	1	1	77	340	605	1,448	2,089	2,225	1,782	1,745	2,523	2,037	1,265	647	352	270	0
Complex	100%	0%	0%	0%	2%	3%	8%	12%	13%	10%	10%	14%	12%	7%	4%	2%	2%	0%

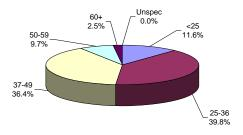
#### **ADTC**

#### 50-59 21.0% Unspec 0.0% 5.0% 25-36 21.7% 37-49 39.3%

#### **PRISON MALES**



### **FEMALE FACILITIES**



The median age at ADTC is 45 years.

Thirty-four percent (34%) of the ADTC offenders are 50 years of age or older. This may be compared with 14% of male prison complex offenders and 12% of female (Edna Mahan) offenders.

The median age for prison complex males (excluding ADTC) is 36 years.

Forty-five percent (45%) of the male prison complex population are age 25 to 36.

The median age for female inmates (Edna Mahan) is 36 years.

Forty percent (40%) of the women at Edna Mahan are age 25 to 36.

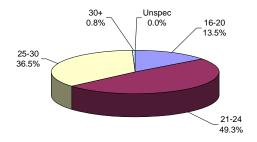
## **Youth Complex Offenders By Age**

Institution	Total	< 17 Years	17 Years	18-20 Years	21-22 Years	23-24 Years	25-27 Years	28-30 Years	31-33 Years	34-36 Years	37-39 Years	40-44 Years	45-49 Years	50-54 Years	55-59 Years	60-64 Years	65+ Years	Unspec
Garden State	1,864	0	3	215	429	437	555	203	18	2	1	0	1	0	0	0	0	0
	100%	0%	0%	12%	23%	23%	30%	11%	1%	0%	0%	0%	0%	0%	0%	0%	0%	0%
Mountainview	1,154	0	0	202	323	268	294	63	3	0	0	1	0	0	0	0	0	0
	100%	0%	0%	18%	28%	23%	25%	5%	0%	0%	0%	0%	0%	0%	0%	0%	0%	0%
Wagner	887	0	0	101	236	215	244	87	4	0	0	0	0	0	0	0	0	0
Main	100%	0%	0%	11%	27%	24%	28%	10%	0%	0%	0%	0%	0%	0%	0%	0%	0%	0%
Wagner	282	0	1	56	100	66	41	17	1	0	0	0	0	0	0	0	0	0
Ad Seg	100%	0%	0%	20%	35%	23%	15%	6%	0%	0%	0%	0%	0%	0%	0%	0%	0%	0%
Wagner	166	0	0	9	35	36	56	28	2	0	0	0	0	0	0	0	0	0
Minimum Units	100%	0%	0%	5%		22%			1%	0%		0%	0%	0%	0%	0%	0%	0%
Wagner	1,335	0	1	166	371	317	341	132	7	0	0	0	0	0	0	0	0	0
Total	100%	0%	0%	12%	28%	24%	26%	10%	1%	0%	0%	0%	0%	0%	0%	0%	0%	0%
Total Youth	4,353	0	4	583	1,123	1,022	1,190	398	28	2	1	1	1	0	0	0	0	0
	100%	0%	0%	13%	26%	23%	27%	9%	1%	0%	0%	0%	0%	0%	0%	0%	0%	0%

### Offenders In Other Facilities By Age

Institution	Total	< 17 Years	17 Years	18-20 Years	21-22 Years	23-24 Years	25-27 Years	28-30 Years	31-33 Years	34-36 Years	37-39 Years	40-44 Years	45-49 Years	50-54 Years	55-59 Years	60-64 Years	65+ Years	Unspec
Central Medical	10	0	0	0	0	0	2	0	0	0	0	1	3	3	1	0	0	0
	100%	0%	0%	0%	0%	0%	20%	0%	0%	0%	0%	10%	30%	30%	10%	0%	0%	0%
County Jail	529	0	0	5	13	12	15	18	18	9	6	11	11	6	3	4	1	397
	100%	0%	0%	1%	2%	2%	3%	3%	3%	2%	1%	2%	2%	1%	1%	1%	0%	75%
Halfway House	2,840	0	0	42	138	165	298	330	347	310	279	403	292	155	52	18	11	0
	100%	0%	0%	1%	5%	6%	10%	12%	12%	11%	10%	14%	10%	5%	2%	1%	0%	0%
Total Other	3,379	0	0	47	151	177	315	348	365	319	285	415	306	164	56	22	12	397
Facilities	100%	0%	0%	1%	4%	5%	9%	10%	11%	9%	8%	12%	9%	5%	2%	1%	0%	12%

#### **YOUTH COMPLEX**

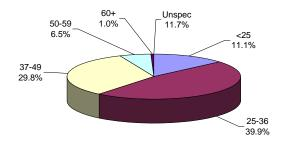


The median age for the youth complex is 23 years.

Eighty-six percent (86%) of all youth complex inmates are between the ages of 21 and 30.

Sixty-three percent (63%) are less than 25 years of age.

#### **OFFENDERS IN OTHER FACILITIES**



The median age for offenders in 'other facilities' is 34 years.

The median age for offenders housed in county jail is 31 years; while offenders in halfway houses have a median age of 35 years.