OFFENDERS IN NEW JERSEY CORRECTIONAL INSTITUTIONS ON JANUARY 1, 2011, BY BASE OFFENSE

In these tabulations, the base offense is the most serious offense at the time of admission. These figures reflect base or controlling offenses at admission only, and do not include any offenses in addition to the base offense in the case of multiple sentences at admission. Additional sentences imposed following initial admission to the state correctional system are not included in these data.

- Violent offenses include homicide, sexual assault, aggravated and simple assault, robbery, kidnapping, other sex offenses and other person offenses (i.e. terroristic threats, coercion, larceny from a person, death by auto and negligent manslaughter).
- Property offenses include burglary, arson, theft, forgery, embezzlement, and receiving / possessing stolen property.
- Public policy offenses include racketeering, gambling, corruption, perjury, escape, bail jumping, juvenile and family related offenses, and conspiracy.
- Weapons offenses include weapon possession and operation.
- Drug violations include distribution, manufacture, possession, and use of drugs. Virtually all drug offenses are for sale and distribution rather than for mere possession.

OFFENDERS IN CORRECTIONAL INSTITUTIONS BY BASE OFFENSE

Base Offense	Total		Prison Males		Youth Complex		ADTC		Edna Mahan		Other Facilities	
	#	%	#	%	#	%	#	%	#	%	#	%
TOTAL OFFENDERS	25,139	100%	15,882	100%	4,353	100%	700	100%	825	100%	3,379	100%
Violent Offenses	12,777	51%	8,960	56%	2,066	47%	679	97%	407	49%	665	20%
Property Offenses	2,632	10%	1,699	11%	375	9%	2	0%	135	16%	421	12%
Public Policy	1,080	4%	666	4%	204	5%	12	2%	66	8%	132	4%
Weapons	1,982	8%	939	6%	672	15%	0	0%	16	2%	355	11%
Drugs	6,135	24%	3,542	22%	1,032	24%	6	1%	193	23%	1,362	40%
Not Coded	533	2%	76	0%	4	0%	1	0%	8	1%	444	13%

- Inmates with violent offenses comprise 56% of the prison complex, 47% of the youth complex, 97% of ADTC, 49% of Edna Mahan, and 20% of other adult facilities.

Prison Complex Offenders By Base Offense

Institution	Total	Violent Offenses	Homicide	Sexual Assault	Assault	Robbery	Kidnap	Other Sex	Other Person	Property	Public Policy	Weapons	Drugs	Not Coded
Bayside	1,333	558	89	22	165	258	2	21	1	173	72	145	383	2
Main	100%	42%	7%	2%	12%	19%	0%	2%	0%	13%	5%	11%	29%	0%
Bayside	659	300	75	0	90	127	2	3	3	104	37	44	174	0
Farm	100%	46%	11%	0%	14%	19%	0%	0%	0%	16%	6%	7%	26%	0%
Bayside	298	11	0	0	4	7	0	0	0	72	15	33	167	0
Ancora	100%	4%	0%	0%	1%	2%	0%	0%	0%	24%	5%	11%	56%	0%
Bayside Total	2,290	869	164	22	259	392	4	24	4	349	124	222	724	2
,	100%	38%	7%	1%	11%	17%	0%	1%	0%	15%	5%			0%
CRAF	269	1	0	0	1	0	0	0	0	107	13	0	148	0
Jones Farm	100%	0%	0%	0%	0%	0%	0%	0%	0%	40%	5%		55%	0%
CRAF	606	175	17	27	55	58	2	16	0	103	41	33	200	54
Reception	100%	29%	3%	4%	9%	10%	0%	3%	0%	17%	7%	5%	33%	9%
CRAF Total	875	176	17	27	56	58	2	16	0	210	54	33	348	54
	100%	20%	2%	3%	6%	7%	0%	2%	0%	24%	6%	4%	40%	6%
East Jersey	1,369	1,180	603	70	73	374	58	2	0	22	18	34	114	1
Main	100%	86%	44%	5%	5%	27%	4%	0%	0%	2%	1%		8%	0%
East Jersey	111	38	0	0	12	25	0	1	0	17	7	6	43	0
Camp	100%	34%	0%	0%	11%	23%	0%	1%	0%	15%	6%	5%	39%	0%
East Jersey	1,480	1,218	603	70	85	399	58	3	0	39	25	40	157	1
Total	100%	82%	41%	5%	6%	27%	4%		0%	3%	2%		11%	0%

Prison Complex Offenders By Base Offense

Institution	Total	Violent Offenses	Homicide	Sexual Assault	Assault	Robbery	Kidnap	Other Sex	Other Person	Property	Public Policy	Weapons	Drugs	Not Coded
Midstate	697	368	18	125	67	47	8	98	5	119	44		132	2
	100%	53%	3%	18%	10%	7%	1%	14%	1%	17%	6%	5%	19%	0%
NJ State Prison	30	23	3	0	9	10	0	1	0	4	0	0	3	0
Ad Seg Female	100%	77%	10%	0%	30%	33%	0%	3%	0%	13%	0%	0%	10%	0%
NJ State Prison	1,921	1,684	1,094	89	103	323	69	3	3	42	30	32	124	9
Main	100%	88%	57%	5%	5%	17%	4%	0%	0%	2%	2%	2%	6%	0%
NJ State Prison	4.054	4 707	4.007	00	440	000	00	4		40	00	00	407	
Total	1,951 100%	1,707 87%	1,097 56%	89 5%	112 6%	333 17%	69 4%	4 0%	3 0%	46 2%	30 2%		127 7%	9 0%
Total	100 /6	01 /0	30 /6	5 /6	0 /0	17 /0	4 /0	0 /6	0 76	2 /0	2/0	2/0	1 /0	0 /6
Northern	2,301	1,385	387	147	236	549	39	24	3	200	102	129	481	4
Main	100%	60%	17%	6%	10%	24%	2%	1%	0%	9%	4%	6%	21%	0%
Northern	599	332	67	14	77	161	8	4	1	53	25	65	124	0
Ad Seg Male	100%	55%	11%	2%	13%	27%	1%	1%	0%	9%	4%	11%	21%	0%
Northern Total	2,900	1,717	454	161	313	710	47	28	4	253	127	194	605	4
	100%	59%	16%	6%	11%	24%	2%	1%	0%	9%	4%		21%	0%
Southern	2 245	700	00	42	257	309	3	27		204	4.4.4	100	007	2
Southern	2,315 100%	709 31%	69 3%	42 2%	257 11%	13%	0%	27 1%	2 0%	384 17%	144 6%		887 38%	2 0%
	10070	5170	370	270	1 1 70	1070	370	1 70		1770	370	370	3370	370
South Woods	3,374		561	330	356	812	53		8	299	118		562	2
	100%	65%	17%	10%	11%	24%	2%	2%	0%	9%	3%	6%	17%	0%
SUBTOTAL	15,882	8,960	2,983	866	1,505	3,060	244	276	26	1,699	666	939	3,542	76
PRISON MALES	100%	56%	19%	5%	9%	19%	2%	2%	0%	11%	4%	<u> </u>	22%	0%

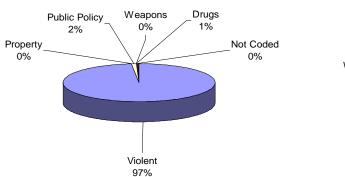
Prison Complex Offenders By Base Offense

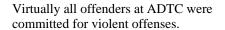
Institution	Total	Violent Offenses	Homicide	Sexual Assault	Assault	Robbery	Kidnap	Other Sex	Other Person	Property	Public Policy	Weapons	Drugs	Not Coded
ADTC	700	679	4	584	3	4	21	56	7	2	12	0	6	1
	100%	97%	1%	83%	0%	1%	3%	8%	1%	0%	2%	0%	1%	0%
SUBTOTAL	16,582	9,639	2,987	1,450	1,508	3,064	265	332	33	1,701	678	939	3,548	77
	100%	58%	18%	9%	9%	18%	2%	2%	0%	10%	4%	6%	21%	0%
Mahan - Female	825	407	176	11	78	112	8	21	1	135	66	16	193	8
Prison	100%	49%	21%	1%	9%	14%	1%	3%	0%	16%	8%	2%	23%	1%
Total Prison	17,407	10,046	3,163	1,461	1,586	3,176	273	353	34	1,836	744	955	3,741	85
Complex	100%	58%	18%	8%	9%	18%	2%	2%	0%	11%	4%		1	1

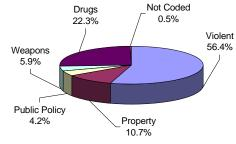
ADTC

PRISON MALES

FEMALE FACILITIES

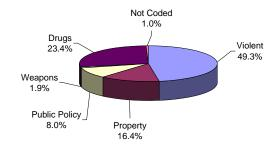






Fifty-six percent (56%) of male offenders in the prison complex were convicted of a violent offense (ADTC excluded).

Twenty-two percent (22%) of all male prison complex offenders were convicted of drug offenses.



Violent offenses were the most frequent commitment-offenses at Edna Mahan (49%).

Twenty-three percent (23%) of female inmates were committed for drug offenses.

Youth Complex Offenders By Base Offense

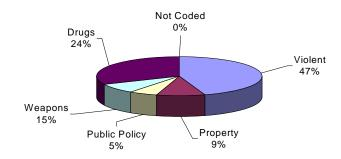
Institution	Total	Violent Offenses	Homicide	Sexual Assault	Assault	Robbery	Kidnap	Other Sex	Other Person	Property	Public Policy	Weapons	Drugs	Not Coded
Garden State	1,864	1005	123	97	254	477	12	39	3	141	80	252	384	2
	100%	54%	7%	5%	14%	26%	1%	2%	0%	8%	4%	14%	21%	1
Mountainview	1,154	359	28	15	107	195	3	11	0	129	70	220	375	1
	100%	31%		1%	9%		0%	1%		11%	6%		32%	0%
Wagner	887	495		13	141	259	5	11	1	62	37	120	172	1
Main	100%	56%	7%	1%	16%	29%	1%	1%	0%	7%	4%	14%	19%	0%
Wagner	282	146	16	1	41	84	0	3	1	29	11	44	52	0
Ad Seg	100%	52%	6%	0%	15%	30%	0%	1%	0%	10%	4%	16%	18%	0%
Wagner	166	61	7	0	18	33	2	0	1	14	6	36	49	0
Minimum Units	100%	37%	4%	0%	11%	20%	1%	0%	1%	8%	4%	22%	30%	0%
Wagner	1,335	702	88	14	200	376	7	14	3	105	54	200	273	1
Total	100%	53%		1%	15%	28%	1%			8%	4%		20%	
Total Youth	4,353 100%	2,066 47%		126 3%	561 13%	1,048 24%	22 1%	64 1%	6 0%	375 9%	204 5%	672 15%	1,032 24%	4 0%

Offenders In Other Facilities By Base Offense

Institution	Total	Violent Offenses	Homicide	Sexual Assault	Assault	Robbery	Kidnap	Other Sex	Other Person	Property	Public Policy	Weapons	Drugs	Not Coded
Central Medical	10	6	1	2	2	1	0	0	0	1	2	0	1	0
	100%	60%	10%	20%	20%	10%	0%	0%	0%	10%	20%	0%	10%	0%
County Jail	529	35	9	1	6	15	1	3	0	12	2	2	37	441
	100%	7%	2%	0%	1%	3%	0%	1%	0%	2%	0%	0%	7%	83%
Halfway House	2,840	624	73	0	197	326	4	22	2	408	128	353	1,324	3
	100%	22%	3%	0%	7%	11%	0%	1%	0%	14%	5%	12%	47%	
Total Other	3,379	665	83	3	205	342	5	25	2	421	132	355	1,362	444
Facilities	100%	20%	2%	0%	6%	10%	0%	1%	0%	12%	4%	11%	40%	13%

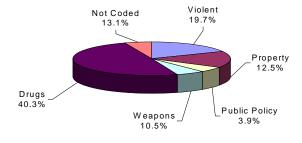
YOUTH COMPLEX

OFFENDERS IN OTHER FACILITIES



Forty-seven percent (47%) of offenders housed in the youth complex were incarcerated for violent offenses.

Twenty-four percent (24%) of offenders housed in the youth complex were incarcerated for drug offenses and 9% for property offenses



Offenders housed in county jails and halfway houses are less serious offenders than those found in the prison complex facilities (i.e. 20% violent offenses vs. 56% violent offenses in prison complex).

Forty percent (40%) of offenders housed in 'other facilities' were committed for drug offenses.