### Population Served by the Delaware River Basin

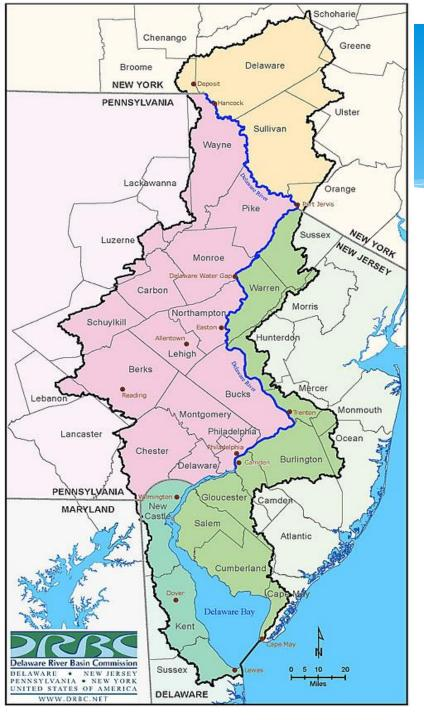
Coalition for the Delaware River Watershed (CDRW)

Sara Sayed

June 14, 2023



Credit: Sara Sayed




### The Delaware River Basin (DRB)

- Main stem river is 330 miles long
- Forms an interstate boundary over its entire length
- Longest, un-dammed U.S. river east of the Mississippi
- Drains 13,539 square miles in 4 states (0.4% USA land area)
- 13+ million people (about 4% of the 2020 U.S. population) rely on the waters of the Delaware River Basin
- Water withdrawal in the Basin = 6.4 billion gallons/day
- **0.45 billion gallons/day** of water comes from groundwater (1/2 of that used for public water supply)
- Contributes over \$21B in economic value to the region



### What is the Delaware River Basin Commission?

- Created by an Interstate Compact in 1961 due to
  - Water supply shortages and disputes
  - Flooding
  - Pollution in the Delaware and its tributaries
- Has 5 voting members: Delaware, Pennsylvania, New Jersey, New York and Federal Government [ACOE]
- Delaware River Basin Compact directs regulatory,
   monitoring & assessment and planning duties







## Population Served by the Delaware River Basin

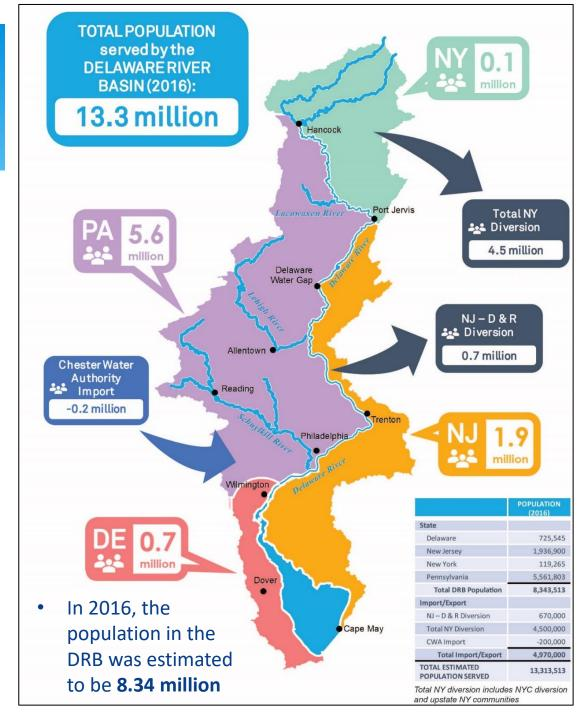
- FY2023-2025 Water Resources Program included a task to update the Population Served estimate for the DRB
- DRBC most recently provided a Population Served estimate in July 2018 based on CY2016 information
- 2016 total population served by DRB water was estimated at 13.3 million
- Methodology presented to the Commission's Water Management Advisory Committee in October 2018



## 2016 DRB Population Served 13.3 million

#### Estimation of Population Served by DRB Water - 2016 Data

1.	Basin Population:  a. 2010 population 8.25 MM b. Change in population 2010-16 0.09 MM c. Estimated DRB 2016 population		
2.	. NJ Served from Diversion		
	a. Average NJ diversion 84 MGD		
	b. 2016 per capita use 125 gpc		
	c. Equivalent NJ population served	0.67 MM	
3.	NYC Population		
	a. Estimated 2016 population 8.54 MM	Л	
	b. DRB fraction of 2016 supply 47%		
	c. Equivalent NYC population served	4.01 MM	
4.	Outside NYC Served		
		0.50 MM	
5.	5. Chester County Import – 2016		
	a. PADEP reporting -0.14 M	M	
	b. Chester Water Authority bulk sales -0.06 M	M	
	c. Total population served by Chester import	-0.20 MM	



# 2020 DRB Population Served 14.2 million

**Table 1:** Estimation of Population Served by Delaware River Basin Water (2020 Data)

d. Total DRB population served by CWA .....--0.187 MM

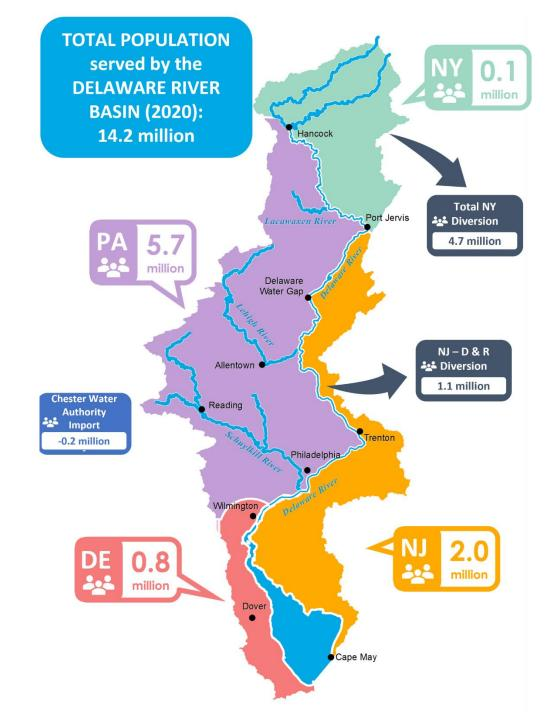
1.	Basin Population <sup>1</sup> a. Population residing within the DRB boundary8.629 MM	Updated with 2020 Census Data
2.	NYC Population <sup>2</sup> a. Estimated 2020 NYC population	Updated with data from NYCDEP
3.	Outside NYC Served	
	a. Communities along aqueduct	
	NJ Served from Diversion <sup>3</sup> a. Equivalent NJ population served	Updated with CY2020 estimate from NJDEP
5.	Chester Water Authority Import⁴  a. CWA's Delaware County service area (PA) 0.112 MM	
	b. CWA's Chester County service area (PA)0.034 MM	
	c. CWA bulk sales i. Veolia (DE)	Jpdated with CY2020 data from Chester Vater Authority



# 2020 Population Served Update

2020 Census data indicates that the estimated population in the Basin has increased to **8.63 million (+.29 million)** 

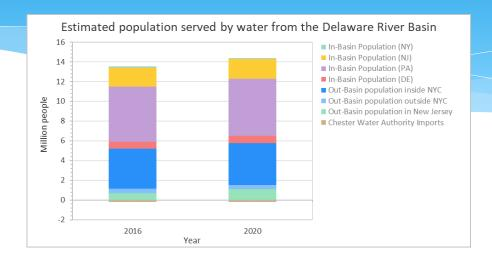
	POPULATION (2020)
State	
Delaware	0.774
New Jersey	1.989
New York	0.117
Pennsylvania	5.749
Total DRB Population	8.629
Import/Export	
NJ – D & R Diversion	1.087
Total NY Diversion	4.664
CWA Import	-0.187
Total Import/Export	5.564
TOTAL ESTIMATED POPULATION SERVED	14.193





## **2020 Population Served Update**

- Biggest increases in population seen in PA (+0.187 MM) & NJ (+.052 MM)
- Small decline in NY (in basin) population
- Large increase in NJ (out of basin) population due to change in calculation methods
- Future population served updates will occur on a 5-year interval
- This work is published in the recently approved FY2024-2026 WRP



Summary of estimates for the population served by water from the Delaware River Basin.

Reference:	(DRBC, 2018)	(DRBC, 2018)	(DRBC, 2023)
Data Year:	2010	2016	2020
In-Basin Population (NY)	0.122	0.119	0.117
In-Basin Population (NJ)	1.940	1.937	1.989
In-Basin Population (PA)	5.488	5.562	5.749
In-Basin Population (DE)	0.700	0.726	0.774
Out-Basin population inside NYC		4.010	4.226
Out-Basin population outside NYC		0.500	0.438
Out-Basin population in New Jersey		0.670	1.087
Chester Water Authority Imports		-0.200	-0.187
TOTAL		13.324	14.193



## **Questions?**



Sara Sayed Water Resource Scientist

---

**Delaware River Basin Commission** 

E: <u>Sara.Sayed@drbc.gov</u> P: (609) 477.7234

https://www.state.nj.us/drbc/



