# Warren County Community College





September 17, 2021

New Jersey Commission on Higher Education

20 W. State St.

Trenton, NJ 08608-1206

We are pleased to present the Warren County Community College 2021 Institutional Profile Report, which should serve as a showcase of the work put forth by our faculty, staff and administration throughout the last year. This document is designed to provide the state with descriptive data and information about our college.

We are hopeful that this report will be useful to students, parents, community college personnel, policymakers and the general public.

I would like to thank the staff of Warren County Community College for their work in updating our Institutional Profile for 2021.

Sincerely,

Dr. William J. Austin

(Was)

President

## **Table of Contents**

A. Accreditation Status  institutional accreditation	4
professional accreditation	4
B. Number of Students Served  undergraduates by attendance status  number of non-credit students served  unduplicated number of students for entire academic year	5 5 5 5
C. Characteristics of Undergraduate Students  enrollment in remediation courses by subject area  enrollment by race/ethnicity  enrollment by sex and age  financial aid from federal, state, and institutionally-funded programs  percentage of students who are New Jersey residents	6 6 7 8 9
D. Student Outcomes	9
graduation rates third-semester retention rates	9 10
E. Faculty Characteristics  full time faculty by race/ethnicity, sex, and tenure status  percentage of course sections taught by full time faculty  ratio of full time to part time faculty	10 11 12 12
F. Characteristics of the Board of Trustees  Board of Trustees by race/ethnicity and sex  trustees' titles and affiliations  webpage with information on the Board of Trustees	13 13 13 13
G. Profile of the Institution  degree and certificate programs offered	14 14
H. Major Research and Public Service Activities	15
I. Major Capital Projects Underway in FY 2020	15

## A. Accreditation Status

#### 1. Institutional Accreditations

Warren County Community College is accredited by the Middle States Commission on Higher Education, 3624 Market Street, Philadelphia, PA 19104, 267-284-5000. Founded in 1981, the College was awarded its original accreditation from the Commission in 1992 and its accreditation was most recently reaffirmed in June, 2018.

#### 2. Professional Accreditations

WCCC holds the following program-specific professional accreditations:

- Accreditation Commission for Education in Nursing, Inc. (ACEN)
- Commission on Accreditation of Allied Health Programs (CAAHEP)

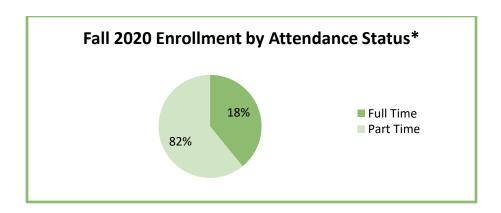
## **B. Number of Students Served**

#### 1. Number of Undergraduates by Attendance Status, Fall 2020\*:

Total	Time	Part	Time	Full Time		
3251*	%	N	%	N		
3251	82.4	2679	17.6	572		

<sup>\*</sup>Includes dual enrollment registered as of October, 2020.

WCCC Department of Institutional Research reported October, 2020 for the SURE report.



#### 2. Number of Graduates by Attendance Status:

Not Applicable

#### 3. Number of Non-Credit Students Served:

	Total Number of Registrants <sup>1</sup>	Unduplicated Headcount	Total Clock Hours (1 Clock Hr = 60 Mins)	Total FTEs <sup>2</sup>
Open Enrollment	1,706	906	130,596	290
Customized Training	452	-	2,440	5

Source: SURE Non-Credit Open Enrollment File; NJ IPEDS Form #31: Customized Training 2020

#### 4. Unduplicated Number of Students for FY2019

	Headcount Enrollment	Credit Hours	FTEs <sup>1</sup>
Undergraduates	3,584	34,016	1,134

Source: IPEDS 12 Month Enrollment Survey, 2020

 $<sup>^{1}</sup>$ Includes all registrations in any course that started on July 1, 2019 through June 30, 2020.

<sup>&</sup>lt;sup>2</sup>FTEs were calculated by converting clock hours to credit hours (dividing by 15), then converting credit hours to FTEs (dividing by 30).

<sup>&</sup>lt;sup>1</sup>FY2020 Audit- FTEs are calculated by dividing audited credit hours by 30.

## C. Characteristics of Undergraduate Students

1. Mean Math, Reading and Writing SAT Scores: Not applicable.

#### 2. Enrollment in Remediation Courses by Subject Area:

Total Fall 2020 Undergraduate Enrollment	Students Enrolled in One or More Remedial Courses	% of Total Enrollment
983*	0	.0%

<sup>\*</sup>Does not include dual enrollment.

Source: WCCC Department of Institutional Research, 2021 (Enrollment Report, Fall 2020)

Total Fall 2020 FT, FT Students	FT, FTs Enrolled in One or More Remedial Courses	% of Total FT, FT Students
178	0	0.0%

Source: WCCC Department of Institutional Research, 2021

Remedial Course Subject Area	Number* of FT,FTs Enrolled in Fall 2019 (n=213)	% of FT,FTs Enrolled in Fall '19
Computation	0	0.0%
Algebra	0	0.0%
Reading	0	0.0%
Writing	0	0.0%
English	0	0.0%

Source: SURE Fall Enrollment File 2020

#### 3. Enrollment by Race/Ethnicity, Sex, and Age, Fall 2020\*:

								Warren								
								ble II.C.								
					Underg	graduate	Enrolln	nent by	Race/Eth	nicity,	Fall 2020	0				
	WI	nite_	Bla	ck	Hispa	Hispanic Asian*		American Ind. A		Al	Alien		Race Unknown*		<u>Total</u>	
	Num	<u>Pct</u>	<u>Num</u>	<u>Pct</u>	<u>Num</u>	Pct	<u>Num</u>	<u>Pct</u>	<u>Num</u>	<u>Pct</u>	<u>Num</u>	<u>Pct</u>	<u>Num</u>	Pct	<u>Num</u>	<u>Pct</u>
Full-time	410	71.7%	35	6.1%	92	16.1%	15	2.6%	0	0.0%	9	1.6%	11	1.9%	572	100.0%
Part-time	2,313	86.3%	91	3.4%	102	3.8%	21	0.8%	3	0.1%	29	1.1%	120	4.5%	2,679	100.0%
Total	2,723	83.8%	126	3.9%	194	6.0%	36	1.1%	3	0.1%	38	1.2%	131	4.0%	3,251	100.0%
* Note: As	sian incl	udes Pac	ific Islan	ders and	Unknown	includes	2 or Mo	re Races	š.							

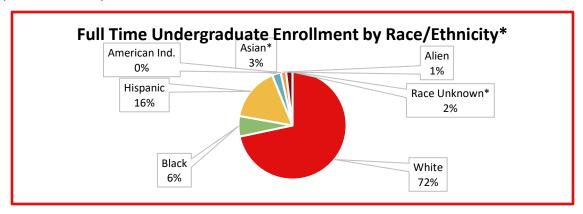
<sup>\*</sup>Includes dual enrollment registered as of October 2020. -

WCCC Department of Institutional Research, 2021

 $<sup>\</sup>hbox{*Duplicated head count. Students are/could be enrolled in both English and Math Remediation}.$ 

WCCC Department of Institutional Research, 2021

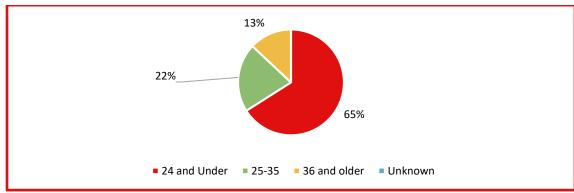
#### Enrollment by Race/Ethnicity:



<sup>\*</sup>Does not include dual enrolled students

Source: WCCC Department of Institutional Research, 2021

#### Enrollment by Age:



<sup>\*</sup>Does not include dual enrolled students.

Source: WCCC Department of Institutional Research, 2021

#### Enrollment by Sex and Attendance Status\*



<sup>\*</sup>Does not include dual enrolled students.

Source: WCCC Department of Institutional Research, 2021

#### 4. Financial Aid from Federal, State & Institutionally-Funded Programs, AY 2019-2020:

FEDERAL PROGRAMS	Recipients	Dollars (\$)	Dollars (\$)/ Recipient
Pell Grants	485	\$1,657,000	\$3,416
College Work Study	16	\$31,000	\$1550
Perkins Loans	0	0	-
SEOG	75	\$42,000	\$560
PLUS Loans	0	0	-
Stafford Loans (Subsidized)	41	\$111,000	\$2,707
Stafford Loans (Unsubsidized)	80	\$241,000	\$3,012
SMART, ACG, & Other	0	0	-
CARES Act-HEERF Student Aid	54	\$42,000	\$778
STATE PROGRAMS			
Tuition Aid Grants (TAG)	237	\$237,000	\$1,000
Educational Opportunity Fund (EOF)	73	\$73,000	\$1,000
Outstanding Scholars (OSRP)	0	0	-
Distinguished Scholars	0	0	<del>-</del>
Urban Scholars	0	0	-
NJ STARS	22	\$22,000	\$1,000
CCOG (County College Only)	103	\$103,000	\$1,000
NJCLASS Loans	0	0	-
INSTITUTIONAL PROGRAMS			
Grants/Scholarships	20	\$19,000	\$950
Loans	0	0	-

Source: NJ IPEDS Form #41 Student Financial Aid Report 2020

#### 5. Percentage of Fall First Time 2020 Students who are New Jersey Residents:

	NJ Residents	Out-of-State Residents	Total	% State Residents
First Time Students	269	6	275	97.8%

Source: WCCC Department of Institutional Research 2021

## **D. Student Outcomes**

#### 1. Graduation Rates:

a. Four, Five, and Six-year Graduation Rate by Race/Ethnicity: Not applicable.

#### b. Two-year Graduation Rate:

	Number	Percent
Fall 2017 Cohort	213	28.6%
Graduated within 2 Years	61	20.0%

Source: Office of Institutional Research 2021

#### c. Three-year Graduation & Transfer Rate by Race/Ethnicity-(Fall 2016 FTFT Cohort):

White			Black		Hispanic		Asian		Alien		Other*		TOTAL	
	N	%	N	%	N	%	N	%	N	%	N	%	N	%
Fall 2016 Cohort	155		14		35		4		0		2		213	
Graduated w/in 3 yrs.	60	39%	10	71%	20	57%	1	25%	0	0%	1	50%	96	45%
Transfer Out	42	27%	0	0%	4	11%	0	0%	0	0%	0	0%	46	22%

Source: IPEDS 2020 Graduation Rate Survey

<sup>\*</sup> Other includes American Indians, Native Hawaiian & Pacific Islanders, 2 or More Races and Unknown.

#### 2. Third-Semester Retention Rates of First-Time Undergraduates. Fall 2019 to Fall 2020:

	FIRST TIME, FULL TIME STUDENTS, FALL 2019 C	OHORT
Cohort	Retained in Fall 2020	Retention Rate
170	109	64%

Source: IPEDS Fall Enrollment Survey, Part E

FIR	ST TIME, PART TIME STUDENTS, FALL 2019 C	COHORT
Cohort	Retained in Fall 2020	Retention Rate
81	34	42%

Source: IPEDS Fall Enrollment Survey, Part E 2020

## E. Faculty Characteristics

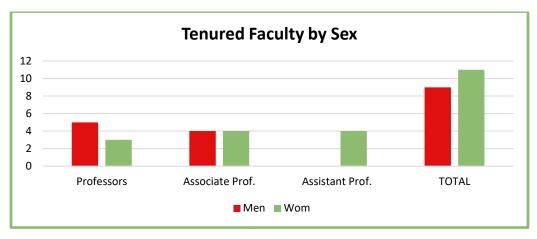
## 1. <u>Full Time Faculty by Race/Ethnicity, Sex, and Tenure Status:</u> FULL TIME FACULTY, FALL 2020

									War											
	Table II.E.1:																			
				F	ull-Time	Faculty I	y Race/	Ethnicity	, Sex, Te	nure Stat	us and A	Academi	c Rank, F	all 2020						
	America	an Ind.	Asia	an	Blac	ck	Hispa	nic	Pacific I	cific Islander Alien	Race Unknown	known	2 or More Races	e Races	White	Total				
	Men	Wom	Men	Wom	Men	Wom	Men	Wom	Men	Wom	Men	Wom	Men	Wom		Wom	Men	Wom	Men	Wom
Tenured																				
Professors	0	0	0	0	0	0	0	0	0	0	0	0	0	0	0	0	4	4	4	4
Associate Prof.	0	0	0	0	0	1	0	1	0	0	0	0	0	0	0	0	1	2	1	4
Assistant Prof.	0	0	0	0	0	0	0	0	0	0	0	0	0	0	0	0	0	2	0	2
All Others	0	0	0	0	0	0	0	0	0	0	0	0	0	0	0	0	0	0	0	0
TOTAL	0	0	0	0	0	1	0	1	0	0	0	0	0	0	0	0	5	8	5	10
Without Tenure																				
Professors	0	0	0	0	0	0	0	0	0	0	0	0	0	0	0	0	0	0	0	0
Associate Prof.	0	0	0	0	0	0	0	0	0	0	0	0	0	0	0	0	0	0	0	0
Assistant Prof.	0	0	0	0	0	0	0	0	0	0	0	0	0	0	0	0	0	0	0	0
All Others	0	0	0	0	0	0	0	0	0	0	0	0	0	0	0	0	2	5	2	5
TOTAL	0	0	0	0	0	0	0	0	0	0	0	0	0	0	0	0	2	5	2	5
Total																				
Professors	0	0	0	0	0	0	0	0	0	0	0	0	0	0	0	0	4	4	4	4
Associate Prof.	0	0	0	0	0	1	0	1	0	0	0	0	0	0	0	0	1	2	1	4
Assistant Prof.	0	0	0	0	0	0	0	0	0	0	0	0	0	0	0	0	0	2	0	2
All Others	0	0	0	0	0	0	0	0	0	0	0	0	0	0	0	0	2	5	2	5
TOTAL	0	0	0	0	0	1	0	1	0	0	0	0	0	0	0	0	7	13	7	15

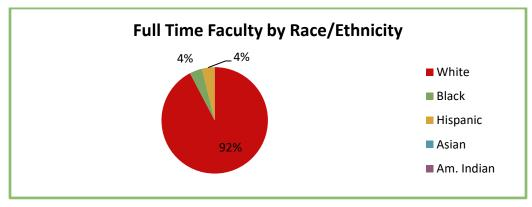
Source: IPEDS Human Resources Survey Fall 2020

Note: 100% of Warren County Community College faculty are tenured

2021 Institutional Profile



Source: IPEDS Human Resources Survey 2020

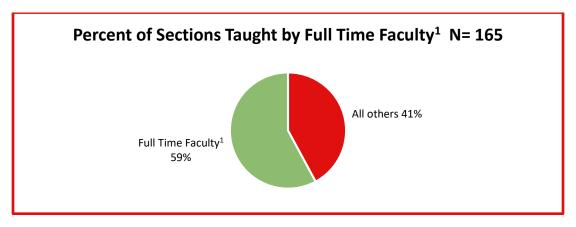


Source: IPEDS Human Resources Survey 2020

#### 2. Percentage of Course Sections Taught by Full Time Faculty<sup>1</sup> Fall 2020

Total Number of Course Sections	Taught By Full Time Faculty		_	ht By e Faculty
165	N	%	N	%
165	98	59%	67	41%

 $<sup>^{1}</sup>$  Includes Full-Time Administrators. Excludes clinical programs (MDAS, NURS) and Independent studies.



Source: IPEDS Human Resources Survey, Fall 2020

#### 3. Ratio of Full Time to Part Time Faculty Fall 2020 (headcount):

Full Time Faculty/Lecturers		Part Tim	e Faculty*	Total		
N	%	N	%	Total		
22	39%	34	61%	56 100%		

<sup>\*</sup>Excludes MDAS and NURS adjuncts and full-time employees who adjunct.

## F. Characteristics of the Board of Trustees

#### 1. Warren County Community College Board of Trustees by Race/Ethnicity & Sex:

	White	Black	Hispanic	Asian	American Indian	Alien	Unknown	Total
Male	5	-	-	-	-	-	-	5
Female	7	-	-	-	-	-	-	7
Total	12	0	0	0	0	0	0	12

<sup>\*</sup>Includes County Superintendent (ex-officio) and non-voting Alumni Trustee

#### 2. Trustees' Titles and Affiliations:

Name	Title	Company/Organization Affiliation
Dr. Phil Linfante	Professor	Essex County College
Frank Gilly, M.D.	Family Practitioner, Geriatrician	Retired
Betti Singh	Social Services Admin.	Retired
Peter Schmidt	Retired Educator	Gill St. Bernard School
Craig Dana, Esq.	Private Attorney/Judge	Retired
Nancy Brown	Business	Retired
Hon. Garabed Haytaian	Speaker NJ State Assembly	Retired
Maria Maier	Business Owner	Land of Make Believe
Yvonne Reitemeyer	Financial Planner	Frailey Insurance
Elizabeth Gittins	Researcher	Colgate-Palmolive
Dr. Rosalie Lamonte Ex-officio	Executive County Superintendent	Warren County
Ms. Andrea Massimo Alumni Trustee	Centenary University Student	Elected Student Alumni Trustee

<sup>\*</sup>Ms. Hunt was elected in May, 2019 as a non-voting Alumni Trustee and serves a one-year term that begins in September 2019. Does not include the President, who serves as an ex-officio non-voting member.

#### 3. Webpage with Information on the Board of Trustees:

http://www.warren.edu/board-of-trustees/

## G. Profile of the Institution

## 1. Active <u>Degree and Certificate Programs Offered:</u>

Associate of Arts (A.A.)	Associate in Applied Science (A.A.S.)
Business Administration	Accounting Management
Communications	Addictions Counseling
Computer and Information Sciences	Business Management
Elementary and Secondary Education	Computer Information Services
English	Emergency Services - Fire Services
Fine Arts	Medical Assisting
History	Physical Therapy Assistant (Union County College)
Liberal Arts	Small Business Management
Pre-Law	Technical Studies
Pre-Professional	Unmanned Aerial Systems (Drone Technology)
Social Science	Web Development*
Creative Writing	
Associate in	Science (A.S.)
Biology	Graphic Design
Business Administration	Nurse Education
Communications	Occupational Therapy Assistant
Chemistry	Psychosocial Rehabilitation and Treatment
Computer and Information Sciences	
Criminal Justice	
General Science	
Environmental Studies	

#### **Certificate Programs**

**Addictions Counseling** 

**Business Management** 

Communications

**Computer Information Systems** 

Criminal Justice – Corrections

Criminal Justice -Law Enforcement

**Drone Pilot** 

Drone Repair and Maintenance

Graphic Design

**Small Business Management** 

Webmaster

#### H. Major Research and Public Service Activities

WCCC's mission does not include research activities, however, the College does engage in a number of public service initiatives. Its employees serve on a number of non-profit organizations and WCCC has strong partnerships with a number of regional non-profit agencies.

#### I. Major Capital Projects Underway in FY 2020

There are currently no capital projects underway for FY 2021. However, we did receive funds through the Securing Our Children's Future (SOCF) Bond Act which will enable us to undertake renovations in the Phillipsburg Education Center in support of the Unmanned Aircraft Systems programming.

### **Other Information**

None