	Sea	sonally Adjusted			
)22 Benchmark			
		Force Data (resider	nt)		
	Current Month	Previous Month	One Year Ago	Net Change	Net Change
	Dec. 23 (P)	Nov. 23 (R)	Dec. 22	over the Month	over the Year
Civilian Labor Force	4,840,600	4,848,200	4,764,700	-7,600	75,900
Employment	4,608,900	4,620,300	4,607,500	-11,400	1,400
Unemployment	231,800	227,900	157,200	3,900	74,600
Unemployment Rate (%)	4.8	4.7	3.3	0.1	1.5
	Employme	ent Data (establishr	nent)		
	Current Month	Previous Month	One Year Ago	Net Change	Net Change
	Dec. 23 (P)	Nov. 23 (R)	Dec. 22	over the Month	over the Year
Total Nonfarm	4,367,000	4,354,800	4,297,400	12,200	69,600
Total Private Sector	3,766,500	3,755,600	3,714,100	10,900	52,400
Goods Producing	421,700	417,200	416,900	4,500	4,800
Mining and Logging	1,800	1,800	1,700	0	100
Construction	165,500	161,700	163,200	3,800	2,300
Manufacturing	254,400	253,700	252,000	700	2,400
Service-Providing	3,945,300	3,937,600	3,880,500	7,700	64,800
Private Service-Providing	3,344,800	3,338,400	3,297,200	6,400	47,600
Trade, Transportation & Utilities	921,100	919,500	921,700	1,600	-600
Information	77,100	77,000	76,500	100	600
Financial Activities	259,000	259,000	259,000	0	(
Professional and Business Services	716,900	718,500	725,400	-1,600	-8,500
Education and Health Services	799,100	794,800	756,500	4,300	42,600
Leisure and Hospitality	401,400	399,800	387,500	1,600	13,900
Other Services	170,200	169,800	170,600	400	-400
Public Sector	600,500	599,200	583,300	1,300	17,200
	3-Mor	th Average Chang	,	· · ·	
Total Nonfarm	6,900	5,000	5,000	N/A	N/A
Private Sector	5,700	3,300	5,300	N/A	N/A
	,	Work (not seasonal	,		
Manufacturing	41.0	41.1	40.4	-0.1	0.6
Durable Goods	40.9	41.3	39.3	-0.4	1.6
Nondurable Goods	41.1	40.9	41.4	0.2	-0.3
		gs (not seasonally a		0.2	
Manufacturing	\$25.81	\$25.46	\$25.63	\$0.35	\$0.18
Durable Goods	\$28.88	\$28.77	\$28.66	\$0.11	\$0.22
Nondurable Goods	\$22.96	\$22.30	\$23.07	\$0.66	-\$0.1
		gs (not seasonally a			
Manufacturing	\$1,058.21	\$1,046.41	\$1,035.45	\$11.80	\$22.70
Durable Goods	\$1,181.19	\$1,188.20	\$1,126.34	-\$7.01	\$54.8
Nondurable Goods	\$943.66	\$912.07	\$955.10	\$31.59	-\$11.44
January 18, 2024. P - preliminary, R-revised.	¢2.000	<i></i>	<i><i><i></i></i></i>		
* Production workers.					

** Weekly earnings are computed from not seasonally adjusted hourly earnings and hours of work data.

Source: New Jersey Department of Labor and Workforce Development, Division of Economic and Demographic Research.

	Table 2: New J	ersey Civilian 2022 Benchm		1 rends		
	Not Se	easonally Adjuste		S	easonally Adjuste	d
	Dec. 23 (P)	Nov. 23 (R)	Dec. 22	Dec. 23 (P)	Nov. 23 (R)	Dec. 22
Civilian Labor Force	4,819,800	4,813,600	4,775,100	4,840,600	4,848,200	4,764,70
Resident Employment	4,604,100	4,605,000	4,626,600	4,608,900	4,620,300	4,607,50
Unemployment	215,700	208,600	148,500	231,800	227,900	157,20
Unemployment Rate (%)	4.5	4.3	3.1	4.8	4.7	3
Labor Force Participation Rate (%)	64.7	64.6	64.3	64.9	65.1	64.
Employment/Population Ratio (%)	61.8	61.8	62.3	61.8	62.0	62.0
	ew Jersey Civilian					D : (0()
Year	Labor Fo		Employ		Unemployment	Rate (%)
2002	4,345,3		4,094		250,900	5.8
2003	4,344,4		4,091		252,900	5.8
2004	4,348,0		4,134		214,000	4.9
2005	4,387,3		4,192		194,900	4.4
2006	4,436,6		4,231		204,800	4.6
2007	4,436,1		4,249		187,100	4.2
2008	4,495,9		4,251	·	244,500	5.4
2009	4,540,3		4,133		406,900	9.0
2010	4,559,8		4,119	·	440,800	9.7
2011	4,561,8		4,134		427,100	9.4
2012	4,576,3		4,147	, ,	429,100	9.4
2013	4,528,0		4,147		380,400	8.4
2014	4,493,9		4,191		302,600	6.7
2015	4,494,6		4,237		256,700	5.7
2016	4,492,8		4,271		221,600	4.9
2017	4,615,0		4,406	,200	208,800	4.5
2018	4,604,8		4,420		184,100	4.0
2019	4,686,3		4,524	,300	162,000	3.5
2020	4,650,3		4,212		437,900	9.4
2021	4,666,1		4,357		308,900	6.6
2022	4,739,8		4,564		175,700	3.7
	lly Adjusted Civilia				U23 Unemployment	Rate %
Date	Labor F				238,300	
Jan 2022	4,678,3		4,440			5.1
Feb	4,693,4		4,477		215,700	4.6
Mar	4,706,6		4,511		195,000	4.1
Apr	4,725,4		4,542		183,000 172,200	3.9
May Jun	4,740,5		4,568		<i>,</i>	3.6 3.4
Jul	4,752,9		4,589		163,200	
	4,759,0		4,605		153,300	3.2
Aug	4,762,4		4,619		143,000	3.0 3.2
Sep	4,763,7		4,611		152,600	
Oct	4,764,8		4,606		158,700 158,700	3.3
Nov	4,764,6		4,606 4,607		<i>,</i>	3.3 3.3
Dec	4,764,7	00	4,007	,500	157,200	3.3
					162 700	3.4
Jan 2023	4,778,9	00	4,615	,200	105,700	
Jan 2023 Feb	4,778,9 4,796,4		4,615 4,627		163,700 168,800	3.5
		00		,500		
Feb Mar	4,796,4	00 00	4,627	,500 ,200	168,800	3.5 3.5 3.5
Feb Mar Apr	4,796,4 4,814,9 4,833,0	00 00 00	4,627 4,644 4,662	,500 ,200 ,500	168,800 170,700 170,600	3.5 3.5
Feb Mar Apr May	4,796,4 4,814,9 4,833,0 4,850,7	00 00 00 00	4,627 4,644 4,662 4,676	,500 ,200 ,500 ,000	168,800 170,700 170,600 174,700	3.5 3.5 3.6
Feb Mar Apr May Jun	4,796,4 4,814,9 4,833,0 4,850,7 4,867,4	00 00 00 00 00	4,627 4,644 4,662 4,676 4,684	,500 ,200 ,500 ,000 ,900	168,800 170,700 170,600 174,700 182,500	3.5 3.5 3.6 3.7
Feb Mar Apr May Jun Jul	4,796,4 4,814,9 4,833,0 4,850,7 4,867,4 4,875,8	00 00 00 00 00 00 00	4,627 4,644 4,662 4,676 4,684 4,685	,500 ,200 ,500 ,000 ,900 ,800	168,800 170,700 170,600 174,700 182,500 190,000	3.5 3.5 3.6 3.7 3.9
Feb Mar Apr May Jun Jul Aug	4,796,4 4,814,9 4,833,0 4,850,7 4,867,4 4,875,8 4,877,7	00 00 00 00 00 00 00 00	4,627 4,644 4,662 4,676 4,684 4,685 4,674	,500 ,200 ,500 ,000 ,900 ,800 ,400	168,800 170,700 170,600 174,700 182,500 190,000 203,300	3.5 3.5 3.6 3.7 3.9 4.2
Feb Mar Apr May Jun Jul Aug Sep	4,796,4 4,814,9 4,833,0 4,850,7 4,867,4 4,875,8 4,877,7 4,871,8	00 00 00 00 00 00 00 00 00	4,627 4,644 4,662 4,676 4,684 4,685 4,674 4,657	,500 ,200 ,500 ,000 ,900 ,800 ,400 ,500	168,800 170,700 170,600 174,700 182,500 190,000 203,300 214,300	3.5 3.5 3.6 3.7 3.9 4.2 4.4
Feb Mar Apr May Jun Jul Aug	4,796,4 4,814,9 4,833,0 4,850,7 4,867,4 4,875,8 4,877,7 4,871,8 4,858,9	00 00 00 00 00 00 00 00 00 00 00	4,627 4,644 4,662 4,676 4,684 4,685 4,674	,500 ,200 ,500 ,000 ,900 ,800 ,400 ,500 ,700	168,800 170,700 170,600 174,700 182,500 190,000 203,300	3.5 3.5 3.6 3.7 3.9 4.2

Source: New Jersey Department of Labor and Workforce Development, Division of Economic & Demographic Research.

January 18, 2024. P - preliminary, R-revised.

Not Seasonally Ad	justed, 2022 Bench	mark	2023	
	Current Month	Previous Month	One Year Ago	Net Change
Industry	Dec. 23 (P)	Nov. 23 (R)	Dec. 22	over the Year
Total Nonfarm	4,399,100	4,391,800	4,334,300	64,800
Total Private Sector	3,787,000	3,779,200	3,738,700	48,300
Goods Producing	422,000	419,400	416,800	5,200
Mining & Logging	1,800	1,800	1,700	100
Construction	165,300	164,200	162,700	2,600
Manufacturing	254,900	253,400	252,400	2,500
Durable Goods* Fabricated Metal Products	118,600	118,300	115,700	2,900
	22,100	22,000	21,300	800
Machinery Manufacturing Computer and Electronic Products	14,200 27,900	14,100 27,800	13,900	300
Miscellaneous Manufacturing	17,800	17,700	26,600 17,200	1,300
Nondurable Goods*	136,300	135,100	136,700	-400
Food Manufacturing	37,700	37,400	37,900	-400
Printing and Related Support	11,600	11,700	12,100	-200
Chemical Manufacturing	47,600	47,700	47,700	
Pharmaceutical and Medicine	27,800	27,800	27,800	-100
Service-Providing	3,977,100	3,972,400	3,917,500	59,600
Private Service-Providing	3,365,000	3,359,800	3,321,900	43,100
Trade, Transportation, and Utilities	948,800	939,200	949,400	-60
Wholesale Trade*	218,700	218,400	217,400	1,300
Retail Trade*	452,300	448,800	452,600	-300
Building Material & Garden Equip. and Supplies Dealers	33,100	32,700	34,800	-1,700
Food and Beverage Retailers	112,700	112,500	112,900	-200
General Merchandise Retailers	81,800	80,400	79,700	2,100
Health and Personal Care Retailers	41,500	40,700	41,700	-200
Clothing and Clothing Accessories Retailers	48,200	46,700	47,500	-200
Sporting Goods, Hobby, Musical Inst., Book, et. al Retailers	36,900	36,800	36,700	200
Transportation, Warehousing, and Utilities	277,800	272,000	279,400	-1,600
Utilities*	15,200	14,700	15,000	200
Transportation & Warehousing*	262,600	257,300	264,400	-1,800
Information	77,000	77,700	76,400	600
Publishing Industries	20,700	20,800	21,100	-400
Telecommunications	22,300	22,000	21,800	500
Computing Infrastructure, Data Processing, Hosting, Related	14,700	14,700	14,600	100
Financial Activities	259,100	258,300	260,300	-1,200
Finance and Insurance*	194,600	194,500	196,600	-2,000
Financial Investments and Related Activities	42,400	42,800	41,900	500
Insurance Carriers and Related Activities	80,100	79,800	81,300	-1,200
Real Estate and Rental and Leasing*	64,500	63,800	63,700	800
Professional and Business Services	723,900	729,700	733,800	-9,900
Professional, Scientific, and Technical Services*	343,400	344,100	345,100	-1,700
Management of Companies and Enterprises*	85,300	84,600	85,300	(
Administrative Support & Waste Management/Remediation*	295,200	301,000	303,400	-8,200
Education and Health Services	804,700	800,900	762,300	42,400
Educational Services*	135,000	136,700	128,000	7,000
Health Care and Social Assistance*	669,700	664,200	634,300	35,400
Hospitals	174,900	175,100	167,900	7,000
Nursing and Residential Care Facilities	89,700	89,400	85,900	3,800
Social Assistance	132,400	130,200	123,500	8,900
Leisure and Hospitality	381,500	383,800	368,900	12,600
Arts, Entertainment, and Recreation*	64,600	67,400	55,500	9,100
Accommodation and Food Services*	316,900	316,400	313,400	3,500
Food Services and Drinking Places	272,900	271,800	271,000	1,900
Other Services	170,000	170,200	170,800	-800
Repair and Maintenance	36,800	36,700	36,300	500
Personal and Laundry Services	63,000	63,000	62,100	900
Religious, Grantmaking, Civic, Professional and Similar Org.	70,200	70,500	72,400	-2,200
Government	612,100	612,600	595,600	16,500

January 18, 2024 P - preliminary, R-revised. Shaded rows denote supersector series, * denote sector series.

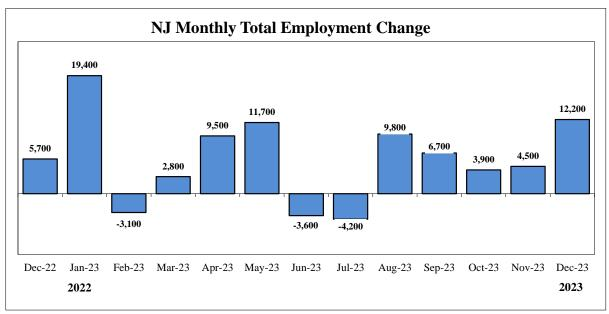
Source: New Jersey Department of Labor and Workforce Development, Division of Economic and Demographic Research.

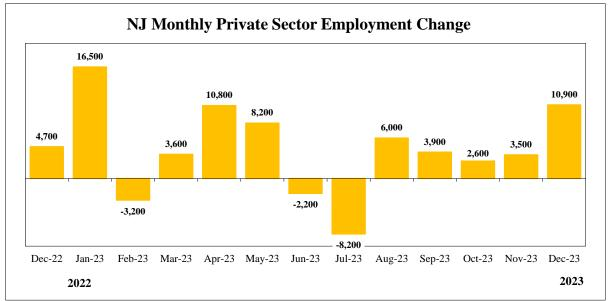
Year 2002 2003 2004 2005 2006 2007 2008 2009 2010 2011 2012 2013 2014 2015 2016 2017 2018 2019 2020 2021 2020 2021 2020 2021 2020 2021 2020 2021 2020 2021 2022 Jan Feb Mar Apr May Jun Jul Aug Sep Oct	Total 3,987,700 3,979,600 4,000,000 4,040,300 4,071,200 4,078,300 4,078,300 4,078,300 3,893,500 3,845,300 3,845,300 3,932,100 3,964,100 4,068,100 4,123,900 4,160,800 4,248,100 4,039,300 4,248,100	Total 3,374,600 3,358,300 3,367,400 3,399,800 3,425,400 3,425,400 3,425,400 3,425,400 3,425,400 3,425,400 3,210,600 3,210,600 3,210,600 3,210,600 3,210,600 3,210,600 3,210,600 3,252,600 3,402,200 3,463,900 3,519,100 3,557,400 3,590,200 3,464,300 3,664,600 Seaso	Annual Averag Private Manufacturing 366,200 349,200 337,000 329,100 322,500 310,000 297,000 262,600 243,000 241,000 241,100 244,500 247,100 250,000 251,500 238,300 241,400 250,100	Construction 162,600 160,500 165,900 165,900 169,100 174,900 172,300 164,500 138,600 129,500 130,400 137,600 141,600 158,000 156,100 152,300 157,600 163,300	Service- Providing 2,844,300 2,847,100 2,862,900 2,899,800 2,926,300 2,948,800 2,939,000 2,841,400 2,825,700 2,850,300 2,901,200 2,941,900 2,948,500 3,011,200 3,064,300 3,147,900 3,176,400 2,888,100 3,063,800 3,249,500	Public 613,100 621,300 632,600 640,500 645,800 645,700 645,700 645,700 645,700 645,700 645,700 645,700 645,700 645,700 636,500 611,500 610,400 611,500 605,600 604,900 603,500 605,800 579,000 575,000 583,500
2002 2003 2004 2005 2006 2007 2008 2009 2010 2011 2012 2013 2014 2015 2016 2017 2018 2019 2020 2021 2020 2021 2020 2021 2020 2021 2020 2021 2020 2021 2020 2021 2020 2021 2020 2021 2020 2021 2020 2021 2020 2021 2020 2021 2020 2021 2021 2022 2023 2031 204 205	3,979,600 4,000,000 4,040,300 4,071,200 4,078,300 4,048,900 3,893,500 3,845,300 3,847,400 3,932,100 3,964,100 4,007,700 4,068,100 4,123,900 4,160,800 4,196,100 3,859,400 4,039,300 4,248,100	3,374,600 3,358,300 3,367,400 3,399,800 3,425,400 3,432,700 3,402,200 3,244,100 3,210,600 3,230,400 3,230,400 3,275,900 3,321,700 3,352,600 3,402,200 3,463,900 3,557,400 3,557,400 3,590,200 3,280,400 3,464,300 3,664,600	366,200 349,200 337,000 329,100 322,500 310,000 297,000 262,600 253,900 248,800 243,000 241,000 241,100 247,100 250,000 251,500 238,300 241,400 250,100	$\begin{array}{c} 162,600\\ 160,500\\ 165,900\\ 165,900\\ 174,900\\ 172,300\\ 164,500\\ 138,600\\ 129,500\\ 129,500\\ 129,500\\ 129,900\\ 130,400\\ 137,600\\ 141,600\\ 144,600\\ 148,400\\ 153,500\\ 156,100\\ 158,000\\ 156,100\\ 158,000\\ 157,600\\ 163,300\\ \end{array}$	Providing2,844,3002,847,1002,862,9002,899,8002,926,3002,926,3002,948,8002,939,0002,841,4002,825,7002,850,3002,901,2002,941,9002,968,5003,011,2003,064,3003,114,3003,176,4002,888,1003,063,800	621,300 632,600 640,500 645,800 645,700 646,700 646,700 646,700 614,900 611,500 611,500 611,500 605,600 604,200 604,200 604,900 575,000
2002 2003 2004 2005 2006 2007 2008 2009 2010 2011 2012 2013 2014 2015 2016 2017 2018 2019 2020 2021 2020 2021 2020 2021 2020 2021 2020 2021 2020 2021 2020 2021 2020 2021 2020 2021 2020 2021 2020 2021 2020 2021 2020 2021 2020 2021 2021 2022 2023 2031 204 205	3,979,600 4,000,000 4,040,300 4,071,200 4,078,300 4,048,900 3,893,500 3,845,300 3,847,400 3,932,100 3,964,100 4,007,700 4,068,100 4,123,900 4,160,800 4,196,100 3,859,400 4,039,300 4,248,100	3,374,600 3,358,300 3,367,400 3,399,800 3,425,400 3,432,700 3,402,200 3,244,100 3,210,600 3,230,400 3,230,400 3,275,900 3,321,700 3,352,600 3,402,200 3,463,900 3,557,400 3,557,400 3,590,200 3,280,400 3,464,300 3,664,600	366,200 349,200 337,000 329,100 322,500 310,000 297,000 262,600 253,900 248,800 243,000 241,000 241,100 247,100 250,000 251,500 238,300 241,400 250,100	$\begin{array}{c} 162,600\\ 160,500\\ 165,900\\ 165,900\\ 174,900\\ 172,300\\ 164,500\\ 138,600\\ 129,500\\ 129,500\\ 129,500\\ 129,900\\ 130,400\\ 137,600\\ 141,600\\ 144,600\\ 148,400\\ 153,500\\ 156,100\\ 158,000\\ 156,100\\ 158,000\\ 157,600\\ 163,300\\ \end{array}$	2,844,300 2,847,100 2,862,900 2,899,800 2,926,300 2,948,800 2,939,000 2,841,400 2,825,700 2,850,300 2,901,200 2,968,500 3,011,200 3,064,300 3,114,300 3,147,900 3,176,400 2,888,100 3,063,800	621,300 632,600 640,500 645,800 645,700 646,700 646,700 646,700 614,900 611,500 611,500 611,500 605,600 604,200 604,200 604,900 575,000
2003 2004 2005 2006 2007 2008 2009 2010 2011 2012 2013 2014 2015 2016 2017 2018 2019 2020 2021 2020 2021 2020 2021 2022 Jan Feb Mar Apr May Jun Jul Aug Sep	3,979,600 4,000,000 4,040,300 4,071,200 4,078,300 4,048,900 3,893,500 3,845,300 3,847,400 3,932,100 3,964,100 4,007,700 4,068,100 4,123,900 4,160,800 4,196,100 3,859,400 4,039,300 4,248,100	3,358,300 3,367,400 3,399,800 3,425,400 3,432,700 3,402,200 3,244,100 3,210,600 3,230,400 3,275,900 3,321,700 3,352,600 3,402,200 3,463,900 3,519,100 3,557,400 3,557,400 3,280,400 3,464,300 3,664,600	349,200 337,000 329,100 329,100 322,500 310,000 297,000 262,600 253,900 248,800 243,000 241,000 241,100 244,500 250,000 251,500 238,300 241,400 250,100	$\begin{array}{c} 160,500\\ 165,900\\ 165,900\\ 169,100\\ 174,900\\ 172,300\\ 164,500\\ 138,600\\ 129,500\\ 129,500\\ 129,500\\ 129,900\\ 130,400\\ 137,600\\ 141,600\\ 144,400\\ 153,500\\ 156,100\\ 158,000\\ 156,100\\ 158,000\\ 155,300\\ 157,600\\ 163,300\\ \end{array}$	2,847,100 2,862,900 2,899,800 2,926,300 2,948,800 2,939,000 2,841,400 2,825,700 2,850,300 2,901,200 2,901,200 2,941,900 2,968,500 3,011,200 3,064,300 3,114,300 3,147,900 3,176,400 2,888,100 3,063,800	621,300 632,600 640,500 645,800 645,700 646,700 646,700 646,700 614,900 611,500 611,500 611,500 605,600 604,200 604,200 604,900 575,000
2004 2005 2006 2007 2008 2009 2010 2011 2012 2013 2014 2015 2016 2017 2018 2019 2020 2021 2020 2021 2020 2021 2022 Jan Feb Mar Apr May Jun Jul Aug Sep	4,000,000 4,040,300 4,071,200 4,078,300 3,893,500 3,847,000 3,845,300 3,845,300 3,845,300 3,932,100 3,964,100 4,007,700 4,068,100 4,123,900 4,160,800 4,196,100 3,859,400 4,039,300 4,248,100	3,367,400 3,399,800 3,425,400 3,432,700 3,402,200 3,244,100 3,210,600 3,230,400 3,275,900 3,321,700 3,321,700 3,352,600 3,402,200 3,463,900 3,557,400 3,557,400 3,590,200 3,280,400 3,464,300 3,664,600	337,000 329,100 322,500 310,000 297,000 262,600 253,900 248,800 243,000 241,000 241,100 247,100 250,000 251,500 238,300 241,400 250,100	$\begin{array}{c} 165,900\\ 169,100\\ 174,900\\ 172,300\\ 164,500\\ 138,600\\ 129,500\\ 129,500\\ 129,900\\ 130,400\\ 137,600\\ 141,600\\ 144,400\\ 153,500\\ 156,100\\ 156,100\\ 158,000\\ 156,100\\ 157,600\\ 157,600\\ 163,300\\ \end{array}$	2,862,900 2,899,800 2,926,300 2,948,800 2,939,000 2,841,400 2,825,700 2,850,300 2,901,200 2,901,200 2,941,900 2,968,500 3,011,200 3,064,300 3,114,300 3,147,900 3,176,400 2,888,100 3,063,800	632,600 640,500 645,800 645,700 645,700 646,700 636,500 611,500 611,500 611,500 611,500 605,600 604,200 604,200 604,900 605,800 579,000
2005 2006 2007 2008 2009 2010 2011 2012 2013 2014 2015 2016 2017 2018 2019 2020 2021 2022 2022 Jan Feb Mar Apr May Jun Jul Aug Sep	4,040,300 4,071,200 4,078,300 4,048,900 3,893,500 3,847,000 3,845,300 3,845,300 3,932,100 3,964,100 4,007,700 4,068,100 4,123,900 4,160,800 4,196,100 3,859,400 4,039,300 4,248,100	3,399,800 3,425,400 3,432,700 3,402,200 3,244,100 3,210,600 3,230,400 3,275,900 3,321,700 3,352,600 3,402,200 3,463,900 3,519,100 3,557,400 3,557,400 3,590,200 3,280,400 3,464,300 3,664,600	329,100 322,500 310,000 297,000 262,600 253,900 248,800 243,000 241,000 241,100 244,500 245,500 251,500 238,300 241,400 250,100	$\begin{array}{r} 169,100\\ 174,900\\ 172,300\\ 164,500\\ 138,600\\ 129,500\\ 129,500\\ 129,900\\ 130,400\\ 137,600\\ 141,600\\ 144,600\\ 148,400\\ 153,500\\ 156,100\\ 158,000\\ 156,100\\ 158,000\\ 157,600\\ 157,600\\ 163,300\\ \end{array}$	2,899,800 2,926,300 2,948,800 2,939,000 2,841,400 2,825,700 2,850,300 2,901,200 2,941,900 2,968,500 3,011,200 3,064,300 3,114,300 3,147,900 3,176,400 2,888,100 3,063,800	640,500 645,800 645,700 645,700 645,700 649,400 636,500 614,900 611,500 611,500 605,600 604,200 604,200 604,900 603,500 579,000 575,000
2006 2007 2008 2009 2010 2011 2012 2013 2014 2015 2016 2017 2018 2019 2020 2021 2022 Jan Feb Mar Apr May Jun Jul Aug Sep	4,071,200 4,078,300 4,048,900 3,893,500 3,847,000 3,845,300 3,845,300 3,932,100 3,964,100 4,007,700 4,068,100 4,123,900 4,160,800 4,196,100 3,859,400 4,039,300 4,248,100	3,425,400 3,432,700 3,402,200 3,244,100 3,210,600 3,230,400 3,275,900 3,321,700 3,352,600 3,402,200 3,463,900 3,519,100 3,557,400 3,557,400 3,590,200 3,280,400 3,464,300 3,664,600	322,500 310,000 297,000 262,600 253,900 248,800 243,000 240,900 241,000 241,100 244,500 250,000 251,500 238,300 241,400 250,100	$\begin{array}{r} 174,900\\ 172,300\\ 164,500\\ 138,600\\ 129,500\\ 129,500\\ 129,900\\ 130,400\\ 137,600\\ 141,600\\ 144,400\\ 153,500\\ 156,100\\ 156,100\\ 158,000\\ 160,700\\ 152,300\\ 157,600\\ 163,300\\ \end{array}$	2,926,300 2,948,800 2,939,000 2,841,400 2,825,700 2,850,300 2,901,200 2,941,900 2,968,500 3,011,200 3,064,300 3,114,300 3,147,900 3,176,400 2,888,100 3,063,800	645,800 645,700 646,700 646,700 649,400 636,500 614,900 611,500 611,500 605,600 604,200 604,200 604,900 605,800 579,000
2007 2008 2009 2010 2011 2012 2013 2014 2015 2016 2017 2018 2019 2020 2021 2020 2021 2022 2022 2022	4,078,300 4,048,900 3,893,500 3,847,000 3,845,300 3,845,300 3,932,100 3,964,100 4,007,700 4,068,100 4,123,900 4,160,800 4,196,100 3,859,400 4,039,300 4,248,100	3,432,700 3,402,200 3,244,100 3,210,600 3,230,400 3,275,900 3,321,700 3,352,600 3,402,200 3,463,900 3,519,100 3,557,400 3,557,400 3,280,400 3,464,300 3,664,600	310,000 297,000 262,600 253,900 248,800 243,000 240,900 241,000 244,500 247,100 250,000 251,500 238,300 241,400 250,100	$\begin{array}{r} 172,300\\ 164,500\\ 138,600\\ 129,500\\ 129,500\\ 129,900\\ 130,400\\ 137,600\\ 141,600\\ 144,600\\ 148,400\\ 153,500\\ 156,100\\ 156,100\\ 158,000\\ 156,100\\ 157,600\\ 157,600\\ 163,300\\ \end{array}$	2,948,800 2,939,000 2,841,400 2,825,700 2,850,300 2,901,200 2,941,900 2,968,500 3,011,200 3,064,300 3,114,300 3,147,900 3,176,400 2,888,100 3,063,800	645,700 646,700 649,400 636,500 614,900 611,500 611,500 611,500 605,600 604,200 604,200 604,900 603,500 579,000 575,000
2008 2009 2010 2011 2012 2013 2014 2015 2016 2017 2018 2020 2021 2020 2021 2022 Jan Feb Mar Apr May Jun Jul Aug Sep	4,048,900 3,893,500 3,847,000 3,845,300 3,845,300 3,932,100 3,964,100 4,007,700 4,068,100 4,123,900 4,160,800 4,196,100 3,859,400 4,039,300 4,248,100	3,402,200 3,244,100 3,210,600 3,230,400 3,275,900 3,321,700 3,352,600 3,402,200 3,463,900 3,519,100 3,557,400 3,557,400 3,590,200 3,280,400 3,464,300 3,664,600	297,000 262,600 253,900 248,800 243,000 240,900 241,000 241,100 244,500 244,500 247,100 250,000 251,500 238,300 241,400 250,100	$\begin{array}{r} 164,500\\ 138,600\\ 129,500\\ 129,900\\ 130,400\\ 137,600\\ 141,600\\ 144,600\\ 148,400\\ 153,500\\ 156,100\\ 156,100\\ 156,100\\ 158,000\\ 152,300\\ 157,600\\ 163,300\\ \end{array}$	2,939,000 2,841,400 2,825,700 2,850,300 2,901,200 2,941,900 2,968,500 3,011,200 3,064,300 3,114,300 3,147,900 3,176,400 2,888,100 3,063,800	646,700 649,400 636,500 614,900 611,500 610,400 611,500 605,600 604,200 604,200 604,900 603,500 605,800 579,000
2009 2010 2011 2012 2013 2014 2015 2016 2017 2018 2019 2020 2021 2022 2022 2022 2022 Jan Feb Mar Apr May Jun Jul Aug Sep	3,893,500 3,847,000 3,845,300 3,887,400 3,932,100 3,964,100 4,007,700 4,068,100 4,123,900 4,160,800 4,196,100 3,859,400 4,039,300 4,248,100	3,244,100 3,210,600 3,230,400 3,275,900 3,321,700 3,352,600 3,402,200 3,463,900 3,519,100 3,557,400 3,557,400 3,590,200 3,280,400 3,464,300 3,664,600	262,600 253,900 248,800 243,000 240,900 241,000 241,100 244,500 247,100 250,000 251,500 238,300 241,400 250,100	138,600 129,500 129,900 130,400 137,600 141,600 148,400 153,500 156,100 158,000 160,700 152,300 157,600 163,300	$\begin{array}{r} 2,841,400\\ 2,825,700\\ 2,850,300\\ 2,901,200\\ 2,941,900\\ 2,968,500\\ 3,011,200\\ 3,064,300\\ 3,114,300\\ 3,147,900\\ 3,176,400\\ 2,888,100\\ 3,063,800\\ \end{array}$	649,400 636,500 614,900 611,500 610,400 611,500 605,600 604,200 604,200 604,900 603,500 605,800 579,000
2010 2011 2012 2013 2014 2015 2016 2017 2018 2019 2020 2021 2022 202 2022 2	3,847,000 3,845,300 3,887,400 3,932,100 3,964,100 4,007,700 4,068,100 4,123,900 4,160,800 4,196,100 3,859,400 4,039,300 4,248,100	3,210,600 3,230,400 3,275,900 3,321,700 3,352,600 3,402,200 3,463,900 3,519,100 3,557,400 3,590,200 3,280,400 3,464,300 3,664,600	253,900 248,800 243,000 240,900 241,000 241,100 244,500 244,500 247,100 250,000 251,500 238,300 241,400 250,100	$\begin{array}{r} 129,500\\ 129,900\\ 130,400\\ 137,600\\ 141,600\\ 144,600\\ 148,400\\ 153,500\\ 156,100\\ 156,100\\ 156,000\\ 158,000\\ 152,300\\ 157,600\\ 163,300\\ \end{array}$	$\begin{array}{r} 2,825,700\\ 2,850,300\\ 2,901,200\\ 2,941,900\\ 2,968,500\\ 3,011,200\\ 3,064,300\\ 3,114,300\\ 3,147,900\\ 3,147,900\\ 3,176,400\\ 2,888,100\\ 3,063,800\\ \end{array}$	636,500 614,900 611,500 611,500 605,600 604,200 604,200 604,900 603,500 605,800 579,000
2011 2012 2013 2014 2015 2016 2017 2018 2019 2020 2021 2022 Jan Feb Mar Apr May Jun Jul Aug Sep	$\begin{array}{c} 3,845,300\\ 3,887,400\\ 3,932,100\\ 3,964,100\\ 4,007,700\\ 4,068,100\\ 4,123,900\\ 4,160,800\\ 4,196,100\\ 3,859,400\\ 4,039,300\\ 4,248,100\\ \end{array}$	3,230,400 3,275,900 3,321,700 3,352,600 3,402,200 3,463,900 3,519,100 3,557,400 3,557,400 3,590,200 3,280,400 3,464,300 3,664,600	248,800 243,000 240,900 241,000 241,100 244,500 247,100 250,000 251,500 238,300 241,400 250,100	$\begin{array}{r} 129,900\\ 130,400\\ 137,600\\ 141,600\\ 144,600\\ 148,400\\ 153,500\\ 156,100\\ 156,100\\ 156,000\\ 160,700\\ 152,300\\ 157,600\\ 163,300\\ \end{array}$	2,850,300 2,901,200 2,941,900 2,968,500 3,011,200 3,064,300 3,114,300 3,147,900 3,176,400 2,888,100 3,063,800	614,900 611,500 610,400 611,500 605,600 604,200 604,200 604,900 603,500 605,800 579,000
2012 2013 2014 2015 2016 2017 2018 2019 2020 2021 2022 Jan Feb Mar Apr May Jun Jul Aug Sep	$\begin{array}{c} 3,845,300\\ 3,887,400\\ 3,932,100\\ 3,964,100\\ 4,007,700\\ 4,068,100\\ 4,123,900\\ 4,160,800\\ 4,196,100\\ 3,859,400\\ 4,039,300\\ 4,248,100\\ \end{array}$	3,275,900 3,321,700 3,352,600 3,402,200 3,463,900 3,519,100 3,557,400 3,590,200 3,280,400 3,464,300 3,664,600	243,000 240,900 241,000 241,100 244,500 247,100 250,000 251,500 238,300 241,400 250,100	$\begin{array}{r} 130,400\\ 137,600\\ 141,600\\ 144,400\\ 153,500\\ 156,100\\ 156,100\\ 158,000\\ 160,700\\ 152,300\\ 157,600\\ 163,300\\ \end{array}$	2,850,300 2,901,200 2,941,900 2,968,500 3,011,200 3,064,300 3,114,300 3,147,900 3,176,400 2,888,100 3,063,800	611,500 610,400 611,500 605,600 604,200 604,200 604,900 603,500 605,800 579,000
2013 2014 2015 2016 2017 2018 2019 2020 2021 2022 202 2022 2	$\begin{array}{r} 3,887,400\\ 3,932,100\\ 3,964,100\\ 4,007,700\\ 4,068,100\\ 4,123,900\\ 4,160,800\\ 4,196,100\\ 3,859,400\\ 4,039,300\\ 4,248,100\\ \end{array}$	3,275,900 3,321,700 3,352,600 3,402,200 3,463,900 3,519,100 3,557,400 3,590,200 3,280,400 3,464,300 3,664,600	240,900 241,000 241,100 244,500 247,100 250,000 251,500 238,300 241,400 250,100	$\begin{array}{r} 130,400\\ 137,600\\ 141,600\\ 144,400\\ 153,500\\ 156,100\\ 156,100\\ 158,000\\ 160,700\\ 152,300\\ 157,600\\ 163,300\\ \end{array}$	2,901,200 2,941,900 2,968,500 3,011,200 3,064,300 3,114,300 3,147,900 3,176,400 2,888,100 3,063,800	610,400 611,500 605,600 604,200 604,900 603,500 605,800 579,000 575,000
2013 2014 2015 2016 2017 2018 2019 2020 2021 2022 202 2022 2	$\begin{array}{r} 3,932,100\\ 3,964,100\\ 4,007,700\\ 4,068,100\\ 4,123,900\\ 4,160,800\\ 4,196,100\\ 3,859,400\\ 4,039,300\\ 4,248,100\\ \end{array}$	3,321,700 3,352,600 3,402,200 3,463,900 3,519,100 3,557,400 3,590,200 3,280,400 3,464,300 3,664,600	240,900 241,000 241,100 244,500 247,100 250,000 251,500 238,300 241,400 250,100	$\begin{array}{r} 137,600\\ 141,600\\ 148,400\\ 153,500\\ 156,100\\ 156,100\\ 158,000\\ 160,700\\ 152,300\\ 157,600\\ 163,300\\ \end{array}$	2,941,900 2,968,500 3,011,200 3,064,300 3,114,300 3,147,900 3,147,900 3,176,400 2,888,100 3,063,800	610,400 611,500 605,600 604,200 604,900 603,500 605,800 579,000 575,000
2014 2015 2016 2017 2018 2019 2020 2021 2022 2022 2022 2022 2022 2022 Jan Feb Mar Apr May Jun Jul Aug Sep	$\begin{array}{c} 3,964,100\\ 4,007,700\\ 4,068,100\\ 4,123,900\\ 4,160,800\\ 4,196,100\\ 3,859,400\\ 4,039,300\\ 4,248,100\\ \end{array}$	3,352,600 3,402,200 3,463,900 3,519,100 3,557,400 3,590,200 3,280,400 3,464,300 3,664,600	241,000 241,100 244,500 247,100 250,000 251,500 238,300 241,400 250,100	141,600 148,400 153,500 156,100 158,000 160,700 152,300 157,600 163,300	2,968,500 3,011,200 3,064,300 3,114,300 3,147,900 3,176,400 2,888,100 3,063,800	611,500 605,600 604,200 604,900 603,500 605,800 579,000 575,000
2015 2016 2017 2018 2019 2020 2021 2022 2022 2022 2022 2022	4,007,700 4,068,100 4,123,900 4,160,800 4,196,100 3,859,400 4,039,300 4,248,100	3,402,200 3,463,900 3,519,100 3,557,400 3,590,200 3,280,400 3,464,300 3,664,600	241,100 244,500 247,100 250,000 251,500 238,300 241,400 250,100	148,400 153,500 156,100 158,000 160,700 152,300 157,600 163,300	3,011,200 3,064,300 3,114,300 3,147,900 3,176,400 2,888,100 3,063,800	605,600 604,200 604,900 603,500 605,800 579,000 575,000
2016 2017 2018 2019 2020 2021 2022 2022 2022 2022 2022 2022 2022 2022 Jan Feb Mar Apr May Jun Jul Aug Sep	4,068,100 4,123,900 4,160,800 4,196,100 3,859,400 4,039,300 4,248,100	3,463,900 3,519,100 3,557,400 3,590,200 3,280,400 3,464,300 3,664,600	244,500 247,100 250,000 251,500 238,300 241,400 250,100	153,500 156,100 158,000 160,700 152,300 157,600 163,300	3,064,300 3,114,300 3,147,900 3,176,400 2,888,100 3,063,800	604,200 604,900 603,500 605,800 579,000 575,000
2017 2018 2019 2020 2021 2022 2022 2022 2022 Jan Feb Mar Apr May Jun Jun Jul Aug Sep	4,123,900 4,160,800 4,196,100 3,859,400 4,039,300 4,248,100	3,519,100 3,557,400 3,590,200 3,280,400 3,464,300 3,664,600	247,100 250,000 251,500 238,300 241,400 250,100	156,100 158,000 160,700 152,300 157,600 163,300	3,114,300 3,147,900 3,176,400 2,888,100 3,063,800	604,900 603,500 605,800 579,000 575,000
2018 2019 2020 2021 2022 2022 Jan Feb Mar Apr May Jun Jul Aug Sep	4,160,800 4,196,100 3,859,400 4,039,300 4,248,100	3,557,400 3,590,200 3,280,400 3,464,300 3,664,600	250,000 251,500 238,300 241,400 250,100	158,000 160,700 152,300 157,600 163,300	3,147,900 3,176,400 2,888,100 3,063,800	603,500 605,800 579,000 575,000
2019 2020 2021 2022 2022 2022 2022 2022	4,196,100 3,859,400 4,039,300 4,248,100	3,590,200 3,280,400 3,464,300 3,664,600	251,500 238,300 241,400 250,100	160,700 152,300 157,600 163,300	3,176,400 2,888,100 3,063,800	605,800 579,000 575,000
2020 2021 2022 Jan Feb Mar Apr May Jun Jun Jul Aug Sep	3,859,400 4,039,300 4,248,100	3,280,400 3,464,300 3,664,600	238,300 241,400 250,100	152,300 157,600 163,300	2,888,100 3,063,800	579,000 575,000
2021 2022 Jan Feb Mar Apr May Jun Jun Jul Aug Sep	4,039,300 4,248,100	3,464,300 3,664,600	241,400 250,100	157,600 163,300	3,063,800	575,000
2022 Jan Feb Mar Apr May Jun Jun Jul Aug Sep	4,248,100	3,664,600	250,100	163,300		
2022 Jan Feb Mar Apr May Jun Jun Jul Aug Sep			· ·	· · ·	3,249,300	365,500
Jan Feb Mar Apr May Jun Jun Jul Aug Sep	4 172 500	Seasor	nany Aujusteu Mi	with try Data		
Jan Feb Mar Apr May Jun Jun Jul Aug Sep	4 172 500			Jilling Dala	1	
Feb Mar Apr May Jun Jun Jul Aug Sep		3,590,500	245,000	162,100	3,181,800	582,000
Mar Apr May Jun Jun Jul Aug Sep	4,216,000	3,632,800	243,000	165,000	3,218,300	583,200
Apr May Jun Jul Aug Sep	4,210,000	3,641,900	248,300	163,700	3,228,300	583,700
May Jun Jul Aug Sep	4,223,000	3,649,500	249,600	163,100	3,228,300	583,700
Jun Jul Aug Sep	4,233,200	3,657,600	250,200	163,200	3,233,100	584,600
Jul Aug Sep	4,242,200	3,656,900	250,200	163,400	3,242,300	582,700
Aug Sep			,	,		581,100
Sep	4,261,800	3,680,700	252,000	164,100	3,262,900	584,200
	4,274,900	3,690,700	252,200	164,600	3,272,200	,
OCI	4,282,400	3,698,200	252,500	164,600	3,279,400	584,200
	4,267,300	3,686,000	251,500	161,800	3,271,000	581,300
Nov	4,291,700	3,709,400	251,200	164,400	3,292,100	582,300
Dec	4,297,400	3,714,100	252,000	163,200	3,297,200	583,300
2023	4.216.000	2 720 600	252.000	166.000	2 200 000	506 000
Jan	4,316,800	3,730,600	253,800	166,200	3,308,800	586,200
Feb	4,313,700	3,727,400	253,700	166,100	3,305,900	586,300
Mar	4,316,500	3,731,000	253,400	166,600	3,309,300	585,500
Apr	4,326,000	3,741,800	253,200	166,600	3,320,200	584,200
May	4,337,700	3,750,000	253,200	165,800	3,329,200	587,700
Jun	4,334,100	3,747,800	252,700	166,500	3,326,800	586,300
Jul	4,329,900	3,739,600	252,600	168,100	3,317,100	590,300
Aug	4,339,700	3,745,600	253,300	166,900	3,323,600	594,100
Sep	4,346,400	3,749,500	253,800	164,500	3,329,400	596,900
Oct	4,350,300	3,752,100	253,800	163,800	3,332,700	598,200
Nov R Dec P	4,354,800	3,755,600	253,700	161,700	3,338,400	599,200

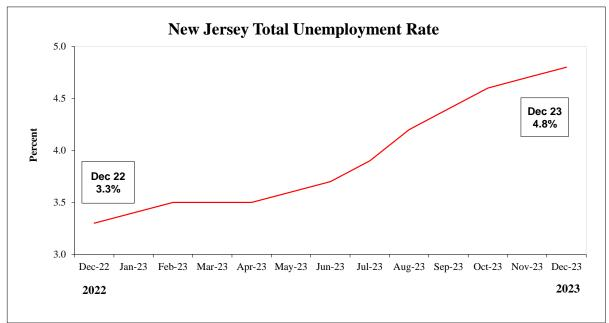
January 18, 2024 P - preliminary, R-revised.

Source: New Jersey Department of Labor and Workforce Development, Division of Economic & Demographic Research.

Key Economic Indicators: December 2022 to December 2023 (Seasonally Adjusted)







January 18, 2024 Source: New Jersey Dept. of Labor and Workforce Development, Division of Economic and Demographic Research.